

# Technical Data **ALLEDs**

MSL-204TXWC

08/06/2003

#### **Features**

• Package: white topview PLCC-4 package with yellow clear epoxy.

• Feature of the device : extremely wide viewing angle

ideal for backlighting and coupling in

light guides

• **color** : x/y coordinate : 0.31/0.32

Viewing angle : Lambertian Emitter (110°)
 Technology : InGaN on Sapphire (white)

• Grouping parameter: luminous intensity, Chromaticity

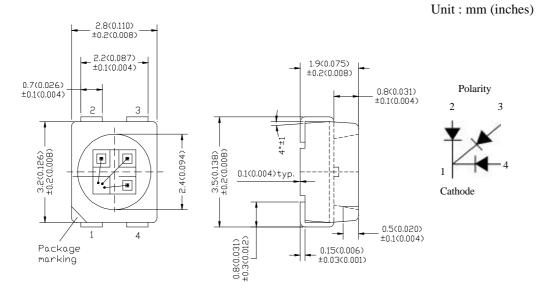
• Assembly methods : suitable for all SMT assembly methods

Soldering methods: IR reflow soldering
Preconditioning: acc. to JEDEC Level 2
Taping: 8-mm tape with 2000/reel, \$180mm

## **Applications**

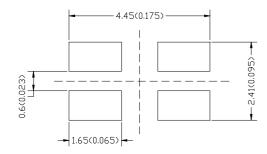
Automotive : Dashboards , stop lamps , turn signals
 Backlighting : LCDs , Key pads , advertising
 Status indicators : Comsumer & industrial electronics

## **Package Dimensions**

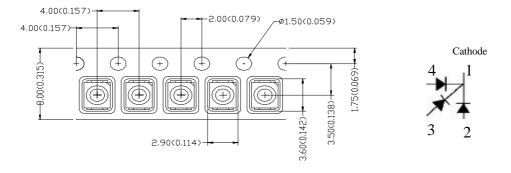


Notes : 1. All dimensions are in millimeters (inches) 2. Tolerance is  $\pm 0.1$  unless other specified

## **Recommended Solder Patterns**



## Method of Taping / Polarity and Orientation Packing unit 2000/reel



Notes : 1. All dimensions are in millimeters (inches) 2. Tolerance is  $\pm 0.1$  unless other specified

## **Selection Guide**

|             | Color of | Color of the    | Luminous<br>Intensity       |  |
|-------------|----------|-----------------|-----------------------------|--|
| Part Number | Emission | Light Emitting  |                             |  |
|             |          | Area            | I <sub>V</sub> (mcd) @ 20mA |  |
| MSL-204TXWC | White    | Yellowish epoxy | 800                         |  |

|             | Viewing   | Optical<br>Efficiency | Thermal<br>Resistance | Thermal<br>Resistance |
|-------------|-----------|-----------------------|-----------------------|-----------------------|
| Part Number |           | $@I_F=20mA$           | $R_{qJ-S}$            | $R_{qJ-A}$            |
|             | (Degrees) | (lm / W)              | (oC/W)                | (°C/W)                |
|             | Тур.      | Typ.                  | Тур.                  | Тур.                  |
| MSL-204TXWC | 120       | 13                    | 220                   | 600                   |

| Part Number | Forward<br>Voltage<br>V <sub>F</sub> (Volts) |      |     | Reverse<br>Current<br>I <sub>R</sub> (uA) | Chromaticity<br>Coordinates (Typ.) |      |
|-------------|--|------|-----|---|------------------------------------|------|
|             | @IF = 20mA                                   |      |     |   | X                                  | y    |
|             | Min.   | Тур. | Max | Тур.                                      | Тур.                               | Тур. |
| MSL-204TXWC |  | 3.5  | 4.0 | 10  | 0.31                               | 0.32 |

<sup>\*</sup>The value are base on 1-die performance

## **Maximum Ratings**

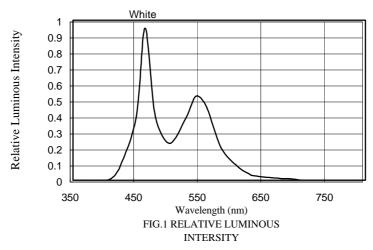
| Parameter             | Symbol           | Value      | Unit |  |  |  |
|-----------------------|------------------|------------|------|--|--|--|
| Operating Temp. range | $T_{OP}$         | -30 ~ +85  | °C   |  |  |  |
| Storage Temp. range   | $T_{\rm stg}$    | -40 ~ +100 | °C   |  |  |  |
| Junction temperature  | Тj               | 110        | °C   |  |  |  |
| Forward current       | $I_{\mathrm{F}}$ | 30         | mA   |  |  |  |
| Reverse Voltage       | $V_{\rm R}$      | 5          | V    |  |  |  |
| Power dissipation     | $P_{\text{tot}}$ | 100        | mW   |  |  |  |

<sup>\*</sup>The value are base on 1-die performance

<sup>\*</sup> The maximum driven current must lower than 30mA at the same

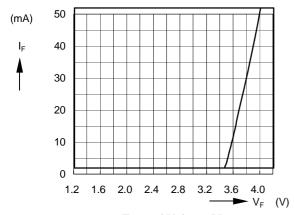
## Relative spektrale Emission $I_{rel} = f(1)$ , $T_A = 25^{\circ}$ C, $I_F = 20$ mA

### V(1) = Standard eye response curve



### Forward Current $I_F = f(V_F)$

### $TA = 25^{\circ}C$



Forward Voltage (V) FIG.2 FORWARD CURRENT VS. FORWARD VOLTAGE

## Relative Luminous Intensity $I_V/I_V(20mA) = f(I_F)$

### $TA = 25^{\circ}C$

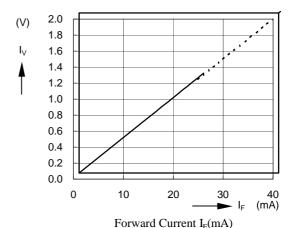
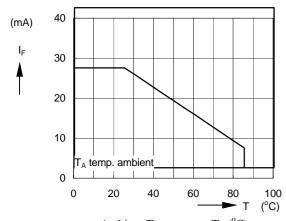


FIG.3 RELATIVE LUMINOUS INTENSITY
VS. FORWARD CURRENT

#### Ambient Temperature VS. Allowable Forward



Ambient Temperature T<sub>A</sub> (°C) FIG.4 FORWARD CURRENT VS. AMBIENT TEMPERATURE

### Radiation Characteristic $I_{rel} = f(\mathbf{q})$

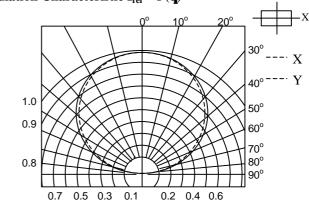
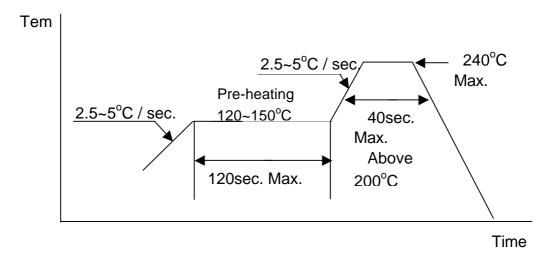


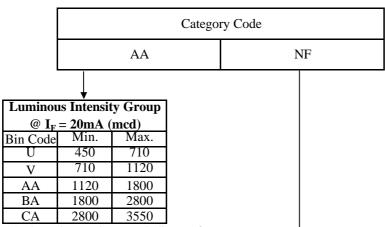
FIG.5 RADIATION DIAGRAM

## **IR Reflow Soldering Profile**

# Temperature-Profile



# **Unity White ALLED Bin Codes**



<sup>\*1.</sup>The value are base on 3-dies performance

<sup>\*2.</sup>Luminous intensity is tested at a current pulse duration of 25 ms and an accuracy of ± 11%

| <u> </u> |  |       |       |       |       |       |       |       |  |
|----------|--|-------|-------|-------|-------|-------|-------|-------|--|
|          | Color coordinates @ I <sub>F</sub> =20mA |       |       |       |       |       |       |       |  |
| Bin Code |  | 1     |       | 2     |       | 3     |       | 4     |  |
|          | X  | Y     | X     | Y     | X     | Y     | X     | Y     |  |
| NA       | 0.264                                    | 0.317 | 0.283 | 0.353 | 0.283 | 0.305 | 0.264 | 0.267 |  |
| NB       | 0.264                                    | 0.267 | 0.283 | 0.305 | 0.296 | 0.276 | 0.280 | 0.248 |  |
| NC       | 0.283                                    | 0.353 | 0.330 | 0.400 | 0.330 | 0.380 | 0.283 | 0.325 |  |
| ND       | 0.285                                    | 0.325 | 0.330 | 0.380 | 0.330 | 0.360 | 0.283 | 0.305 |  |
| NE       | 0.283                                    | 0.305 | 0.330 | 0.360 | 0.330 | 0.339 | 0.287 | 0.295 |  |
| NF       | 0.287                                    | 0.295 | 0.330 | 0.339 | 0.330 | 0.318 | 0.296 | 0.276 |  |
| NG       | 0.296                                    | 0.276 | 0.330 | 0.318 | 0.33  | 0.298 | 0.296 | 0.256 |  |
| NH       | 0.330                                    | 0.400 | 0.361 | 0.415 | 0.361 | 0.385 | 0.330 | 0.360 |  |
| NI       | 0.330                                    | 0.360 | 0.361 | 0.385 | 0.361 | 0.351 | 0.330 | 0.318 |  |

<sup>\*1.</sup>The value are base on 3-dies performance

<sup>\*2.</sup>Chromaticity coordinate groups are tested at a current pulse duration of 25 ms and a tolerance of ±0.01

## **Surface Mount Moisture Sensitivity Specifications**

#### 1. Controlling Moisture

Unity Opto Technology, in its design of packing materials and packing methods, takes into consideration the susceptibility of some Unity packages to moisture induced damage. The risk of this damage is caused when the LED lens plastic encapsulation material is exposed to increases or decreases in the Relative Humidity of the surrounding environment.

Such damage may include delamination between the die and the LED lens plastic encapsulation material, which may result in open connections due to broken wire bonds. Moisture in the package having reached a critical level will fracture the package in order to escape when exposed to peak temperature conditions, typical in soldering practices.

Therefore, the control of moisture levels in the LED package is critical to reduce the risk of moisture-induced failures. Please follow JEDEC-STD-033A standards for handling moisture sensitive devices.

#### 2. Packaging SMD devices:

Unity packages all SMD devices into dry pack bags (moisture barrier bags).

Unity includes a desiccant pouch in each bag. Testing confirms that the desiccant pouch greatly reduces the presence of moisture by maintaining the environment in the bag, thus protecting the devices during shipment and storage.

#### 3. Handling Dry Packed Parts

Upon receipt, the bags should be inspected for damage to ensure that the bag's integrity has been maintained. Inspection should verify that there are no holes, gouges, tears, or punctures of any kind that may expose the contents of the bag.

To open the bag, simply cut across the top of the bag as close to the original seal as possible being careful not to damage the contents. Once open the desired quantity of units should be removed and the bag resealed. If the bag is left open longer than 2 hours, the desiccant pouch should be replaced with a dry desiccant and the bag should be sealed immediately to avoid moisture damage.