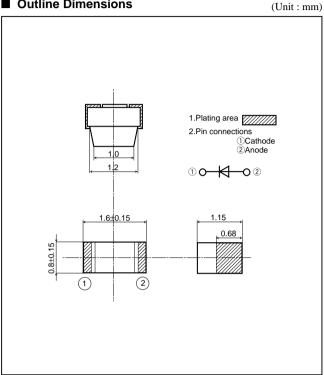
GM4EG81200A

(Under development)

1.6×1.15mm Size, 0.8mm Thickness, Side Emitting Leadless **Chip LED**

■ Outline Dimensions



■ Absolute Maximum Ratings

(Ta=25°C)

Model No.	Radiation color	Radiation material	Forward current IF (mA)	Peak forward current IFM*1 (mA)	Reverse voltage VR (V)	Operating temperature T_{opr} (°C)	Storage temperature T_{stg} (°C)	Soldering temperature $\mathbf{T_{sol}}^{*2}$ (°C)
GM4EG81200A	Yellow-green	Gap	30	50	5	-30 to +85	-40 to +100	290

^{*1} Duty ratio=1/10, Pulse width=0.1ms

■ Electro-optical Characteristics

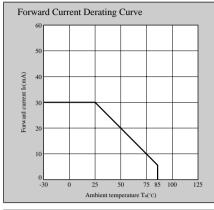
 $(I_F=20mA.T_a=25^{\circ}C)$

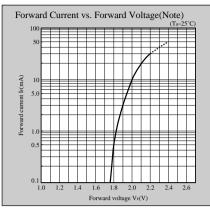
(11-201111,11								
Lens type	Model No.	Forward voltage $V_F(V)$	Peak emission wavelength λ _P (nm)	Luminous intensity Iv(mcd)	Page for characteristics			
		TYP	TYP	TYP	diagrams			
Colorless transparency	GM4EG81200A	2.0	565	(20)	49			

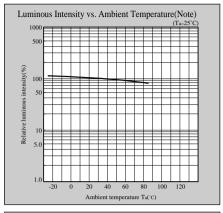
^{*2} For 3s or less at the temperature of hand soldering. Temperature of reflow soldering is shown on page 2.

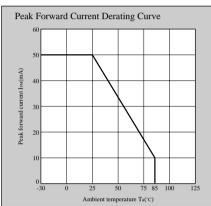
Characteristics Diagrams

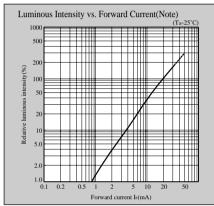
(EG,E series)

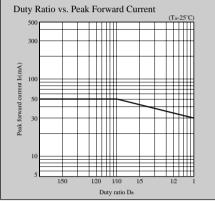




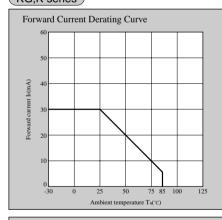


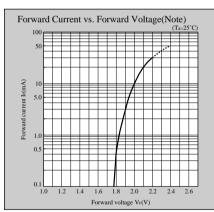


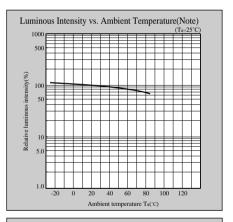


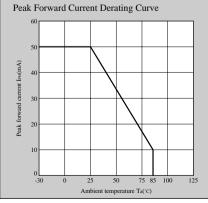


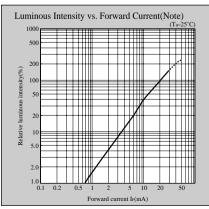
KG,K series

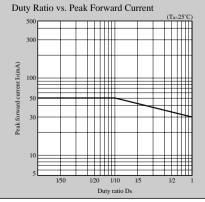












Note) Characteristics shown in diagrams are typical values. (not assurance value)

NOTICE

The circuit application examples in this publication are provided to explain representative applications of SHARP devices and are not intended to guarantee any circuit design or license any intellectual property rights. SHARP takes no responsibility for any problems related to any intellectual property right of a third party resulting from the use of SHARP's devices.

Contact SHARP in order to obtain the latest device specification sheets before using any SHARP device. SHARP reserves the right to make changes in the specifications, characteristics, data, materials, structure, and other contents described herein at any time without notice in order to improve design or reliability. Manufacturing locations are also subject to change without notice.

Observe the following points when using any devices in this publication. SHARP takes no responsibility for damage caused by improper use of the devices which does not meet the conditions and absolute maximum ratings to be used specified in the relevant specification sheet nor meet the following conditions:

- (i) The devices in this publication are designed for use in general electronic equipment designs such as:
- --- Personal computers
- --- Office automation equipment
- --- Telecommunication equipment [terminal]
- --- Test and measurement equipment
- -- Industrial control
- -- Audio visual equipment
- -- Consumer electronics
- (ii) Measures such as fail-safe function and redundant design should be taken to ensure reliability and safety when SHARP devices are used for or in connection with equipment that requires higher reliability such as:
- -- Transportation control and safety equipment (i.e., aircraft, trains, automobiles, etc.)
- -- Traffic signals
- -- Gas leakage sensor breakers
- --- Alarm equipment
- --- Various safety devices, etc.

(iii)SHARP devices shall not be used for or in connection with equipment that requires an extremely high level of reliability and safety such as:

- -- Space applications
- --- Telecommunication equipment [trunk lines]
- --- Nuclear power control equipment
- -- Medical and other life support equipment (e.g., scuba).

Contact a SHARP representative in advance when intending to use SHARP devices for any "specific" applications other than those recommended by SHARP or when it is unclear which category mentioned above controls the intended use.

If the SHARP devices listed in this publication fall within the scope of strategic products described in the Foreign Exchange and Foreign Trade Control Law of Japan, it is necessary to obtain approval to export such SHARP devices.

This publication is the proprietary product of SHARP and is copyrighted, with all rights reserved. Under the copyright laws, no part of this publication may be reproduced or transmitted in any form or by any means, electronic or mechanical, for any purpose, in whole or in part, without the express written permission of SHARP. Express written permission is also required before any use of this publication may be made by a third party.

Contact and consult with a SHARP representative if there are any questions about the contents of this publication.