

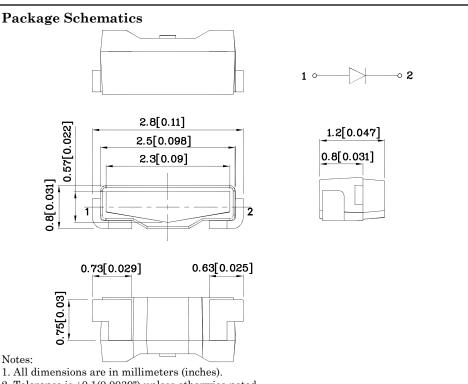
Part Number: ZM2CYK81FS

2.8X0.8mm RIGHT ANGLE SMD CHIP LED LAMP

Features

- Ideal for indication light on hand held products
- \bullet Long life and robust package
- Standard Package: 2,000pcs/ Reel
- MSL (Moisture Sensitivity Level): 3
- \bullet RoHS compliant





2. Tolerance is $\pm 0.1 (0.0039")$ unless otherwise noted.

3. Specifications are subject to change without notice.

Absolute Maximum Ratings (T _A =25°C)		M2CYK (AlGaInP)	Unit	
Reverse Voltage	V_{R}	5	V	
Forward Current	I_F	30	mA	
Forward Current (Peak) 1/10 Duty Cycle 0.1ms Pulse Width	ifs	140	mA	
Power Dissipation	PD	75	mW	
Operating Temperature	$T_{\rm A}$	$-40 \sim +85$	°C	
Storage Temperature	Tstg	-40 ~ +85	C	

Operating Characteristics (T _A =25°C)	M2CYK (AlGaInP)	Unit	
Forward Voltage (Typ.) (I _F =20mA)	V_{F}	2	V
Forward Voltage (Max.) (I _F =20mA)	V_{F}	2.5	V
Reverse Current (Max.) (V _R =5V)	I_R	10	uA
Wavelength of Peak Emission CIE127-2007* (Typ.) (I _F =20mA)	λP	590*	nm
Wavelength of Dominant Emission CIE127-2007* (Typ.) (I _F =20mA)	λD	590*	nm
Spectral Line Full Width At Half-Maximum (Typ.) (I _F =20mA)	$ riangle \lambda$	20	nm
Capacitance (Typ.) (V _F =0V, f=1MHz)	С	45	pF

Part Number	Emitting Color	Emitting Material	Lens-color	Luminous Intensity CIE127-2007* (I _F =20mA) mcd		Wavelength CIE127-2007* nm λP	Viewing Angle 20 1/2
				min.	typ.		
ZM2CYK81FS	Yellow	AlGaInP	Water Clear	300*	547*	590*	110°

*Luminous intensity value and wavelength are in accordance with CIE127-2007 standards.



Handling Precautions

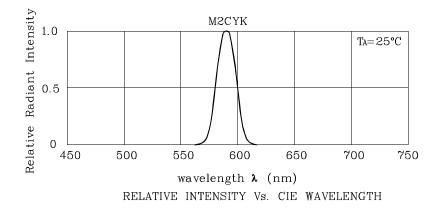
Compare to epoxy encapsulant that is hard and brittle, silicone is softer and flexible. Although its characteristic significantly reduces thermal stress, it is more susceptible to damage by external mechanical force. As a result, special handling precautions need to be observed during assembly using silicone encapsulated LED products. Failure to comply might lead to damage and premature failure of the LED.

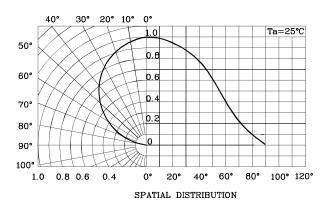
1.Do not directly touch or handle the silicone lens surface. It may damage the internal circuitry.



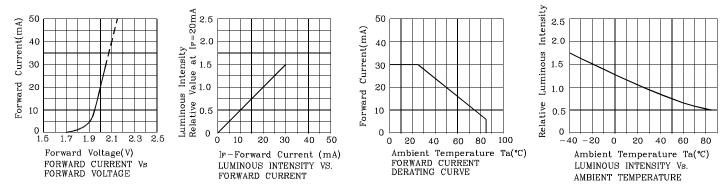
 $2. \ As \ silicone \ encapsulation \ is \ permeable \ to \ gases, \ some \ corrosive \ substances \ such \ as \ H_2S \ might \ corrode \ silver \ plating \ of \ leadframe. \ Special \ care \ should \ be \ taken \ if \ an \ LED \ with \ silicone \ encapsulation \ is \ to \ be \ used \ near \ substances.$



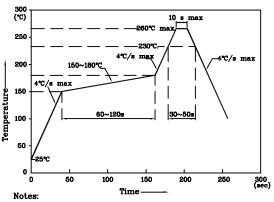




♦ M2CYK



LED is recommended for reflow soldering and soldering profile is shown below.



Reflow Soldering Profile for SMD Products (Pb-Free Components)

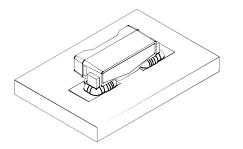
1. Maximum soldering temperature should not exceed 260°C

2. Recommended reflow temperature: 145°C-260°C 3. Do not put stress to the epoxy resin during

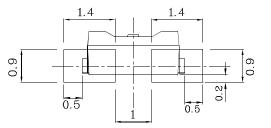
high temperatures conditions



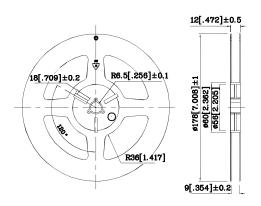
✤ The device has a single mounting surface. The device must be mounted according to the specifications.



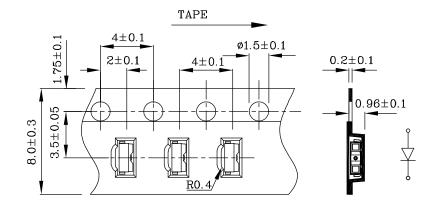
Recommended Soldering Pattern (Units : mm; Tolerance: ± 0.1)



Reel Dimension



Tape Specification (Units : mm)



Remarks:

If special sorting is required (e.g. binning based on forward voltage, Luminous intensity / luminous flux, or wavelength), the typical accuracy of the sorting process is as follows:

1. Wavelength: +/-1nm

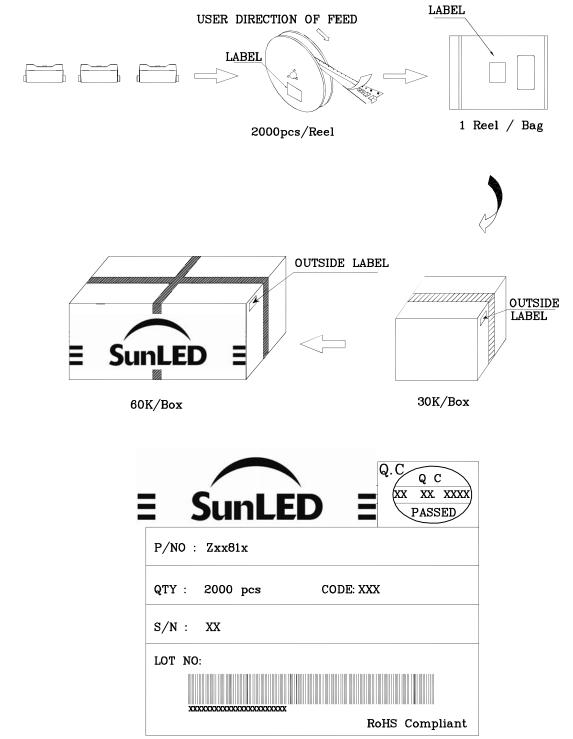
2. Luminous intensity / luminous flux: +/-15%

3. Forward Voltage: +/-0.1V $\,$

Note: Accuracy may depend on the sorting parameters.



PACKING & LABEL SPECIFICATIONS



TERMS OF USE

- 1. Data presented in this document reflect statistical figures and should be treated as technical reference only.
- 2. Contents within this document are subject to improvement and enhancement changes without notice.
- 3. The product(s) in this document are designed to be operated within the electrical and environmental specifications indicated on the datasheet. User accepts full risk and responsibility when operating the product(s) beyond their intended specifications.
- 4. The product(s) described in this document are intended for electronic applications in which a person's life is not reliant upon the LED. Please consult with a SunLED representative for special applications where the LED may have a direct impact on a person's life.
- 5. The contents within this document may not be altered without prior consent by SunLED.
- 6. Additional technical notes are available at http://www.SunLED.com/TechnicalNotes

Feb 20,2014