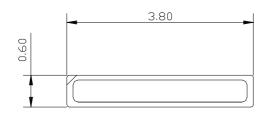
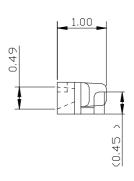
#### Property of Lite-On Only

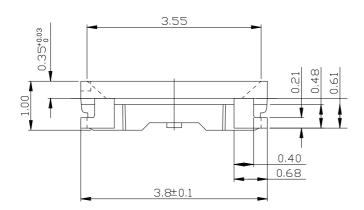
#### **Features**

- \* Package in 12mm tape on 7" diameter reels.
- \* Compatible with automatic placement equipment.
- \* Compatible with infrared and vapor phase reflow solder process.
- \* EIA STD package.
- \* I.C. compatible.
- \* Meet green product and Pb-free(According to RoHS)

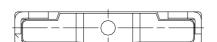
#### **Package Dimensions**











Part No.	Lens Color	Source Color		
LTW-206DCG-E3H	Yellow	InGaN White		

#### Notes:

- 1. All dimensions are in millimeters (inches).
- 2. Tolerance is  $\pm 0.1$  mm (.004") unless otherwise noted.

Part No.: LTW-206DCG-E3H Page: 1 of 11



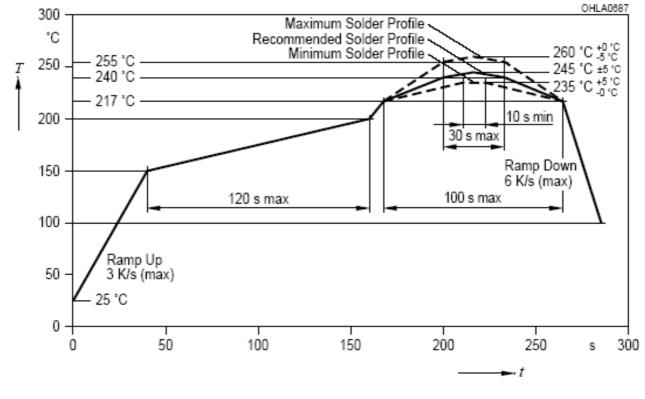
#### Property of Lite-On Only

#### Absolute Maximum Ratings at Ta=25℃

Parameter	LTW-206DCG-E3H	Unit		
Power Dissipation	120	mW		
Peak Forward Current (1/10 Duty Cycle, 0.1ms Pulse Width)	100	mA		
DC Forward Current	30	mA		
Reverse Voltage	5	V		
Operating Temperature Range	$-30^{\circ}\text{C}$ to $+85^{\circ}\text{C}$			
Storage Temperature Range	-40°C to + 100°C			
Reflow Soldering Condition	260°C For 10 Seconds			

#### Suggest IR Reflow Condition:

#### **R-Reflow Soldering Profile for lead free soldering (Acc. to J-STD-020D)**



Part No.: LTW-206DCG-E3H Page: 2 11 of



#### Electrical Optical Characteristics At Ta=25°C

Parameter	Symbol	Part No. LTW-	Min.	Тур.	Max.	Unit	Test Condition
Luminous Flux	Фν	206DCG-E3H	6.75		8.50	lm	IF = 20mA Note 1, 2, 5
Luminous Intensity	mcd	206DCG-E3H	2160		2790	mcd	IF = 20mA Note 1, 2, 5
Viewing Angle	2 \theta 1/2	206DCG-E3H		120		deg	Fig.6
Chromaticity Coordinates	X	x 206DCG-E3H		0.290			IF = 20mA Note 3, 5
Chromaticity Coordinates	y	200DCG-L311		0.275			Fig.1
Forward Voltage	VF	206DCG-E3H	2.8		3.4	V	IF = 20mA

Note: 1. Luminous flux is measured with a light sensor and filter combination that approximates the CIE eye-response curve.

- 2. Lm classification code is marked on each packing bag.
- 3. The chromaticity coordinates (x, y) is derived from the 1931 CIE chromaticity diagram.
- 4. Caution in ESD:
  - Static Electricity and surge damages the LED. It is recommend to use a wrist band or anti-Slectrostatic glove when handling the LED. All devices, equipment and machinery must be properly grounded.
- 5. CAS140B is the test standard for the chromaticity coordinates (x, y) & lm.
- 6. The chromaticity coordinates (x, y) guarantee should be added +/- 0.01 tolerance.

Part No.: LTW-206DCG-E3H Page: 3 of 11



## Property of Lite-On Only

#### **Bin Code List**

	VF Spec. Table					
VE Di-	Forward Voltag	e (V) at IF = 20mA				
VF Bin	Min.	Max.				
VZ	2.8	2.9				
V0	2.9	3.0				
V1	3.0	3.1				
V2	3.1	3.2				
V3	3.2	3.3				
V4	3.3	3.4				

Tolerance on each Forward Voltage bin is +/-0.10 volt

Luminous Spec. Table						
		Flux (lm) and IV (	mcd) at IF = 20mA			
IV Bin	1	m	mc	d		
	Min.	Max.	Min.	Max.		
64	6.75	7.00	2160	2250		
71	7.00	7.25	2250	2340		
72	7.25	7.50	2340	2430		
73	7.50	7.75	2430	2520		
74	7.75	8.00	2520	2610		
81	8.00	8.50	2610	2790		

Tolerance on each Luminous Intensity bin and Luminous Flux are +/- 7%, and IV (mcd) is for reference.

Part No.: LTW-206DCG-E3H Page: of 11

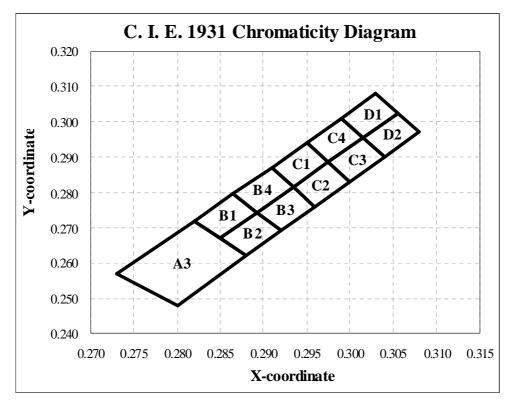


## Property of Lite-On Only

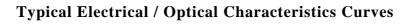
#### **Bin Code List**

	Color Ranks Table										
		Color bin limits at IF = 20mA				Ranks	(	Color bin	limits at	IF = 20m	A
Ranks	CIE	1931Chi	romaticit	y coordii	nates	Kaliks	CIE	E 1931Chi	romaticit	y coordii	nates
A3	X	0.2730	0.2800	0.2880	0.2820	C2	X	0.2975	0.2935	0.2960	0.3000
AS	y	0.2570	0.2480	0.2620	0.2720	C2	y	0.2885	0.2815	0.2760	0.2830
B1	X	0.2865	0.2820	0.2850	0.2893	C3	X	0.3015	0.2975	0.3000	0.3040
DI	y	0.2795	0.2720	0.2670	0.2743	CS	y	0.2955	0.2885	0.2830	0.2900
B2	X	0.2893	0.2850	0.2880	0.2920	C4	X	0.2990	0.2950	0.2975	0.3015
D2	y	0.2743	0.2670	0.2620	0.2690	C4	y	0.3010	0.2940	0.2885	0.2955
В3	X	0.2935	0.2893	0.2920	0.2960	D1	X	0.3030	0.2990	0.3015	0.3055
ВЗ	y	0.2815	0.2743	0.2690	0.2760	Di	y	0.3080	0.3010	0.2955	0.3025
<b>B4</b>	X	0.2910	0.2865	0.2893	0.2935	D2	X	0.3055	0.3015	0.3040	0.3080
D4	y	0.2870	0.2795	0.2743	0.2815	D2	y	0.3025	0.2955	0.2900	0.2970
C1	X	0.2950	0.2910	0.2935	0.2975						
CI	y	0.2940	0.2870	0.2815	0.2885						

Tolerance on each Hue (x, y) bin is  $\pm -0.01$ .



Part No.: LTW-206DCG-E3H Page: 5 of 11



(25°C Ambient Temperature Unless Otherwise Noted)

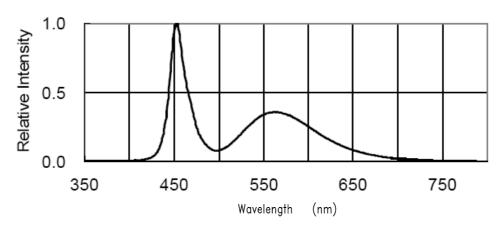
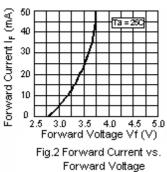


Fig.1 RELATIVE INTENSITY VS. WAVELENGTH



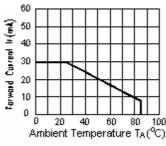


Fig.3 Forward Current Derating Curve

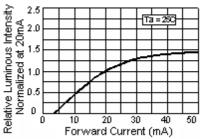


Fig.4 Relative Luminous Intensity vs. Forward Current

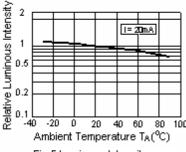


Fig.5 Luminous Intensity vs. AMbient Temperature

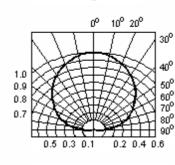
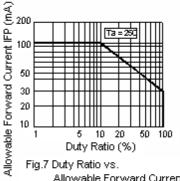


Fig.6 Spatial Distribution



Allowable Forward Current

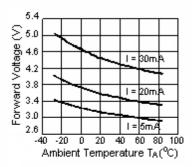


Fig.8 Ambient Temperature vs. Forward Voltage

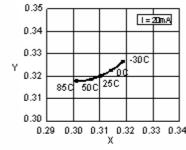


Fig.9 Ambient Temperature vs. Chromaticity Coordinate

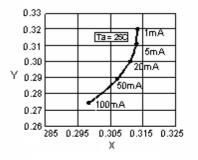


Fig.10 Forward Current vs. Chromaticity Coordinate

Part No.: LTW-206DCG-E3H Page: of 11

#### Property of Lite-On Only

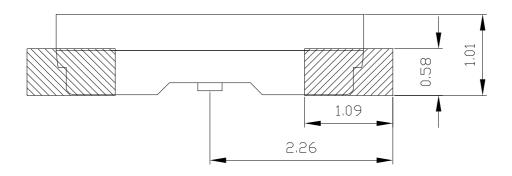
#### **User Guide**

#### Cleaning

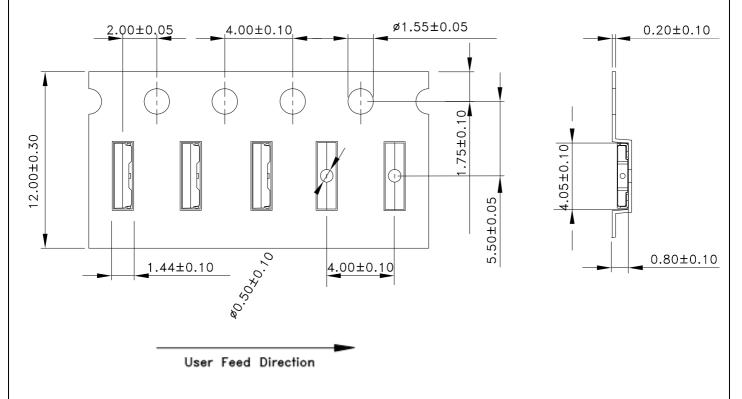
Do not use unspecified chemical liquid to clean LED they could harm the package. If cleaning is necessary, immerse the LED in ethyl alcohol or isopropyl alcohol at normal temperature for less one minute.

#### Recommend Printed Circuit Board Attachment Pad

Infrared / vapor phase Reflow Soldering



#### Package Dimensions of Tape



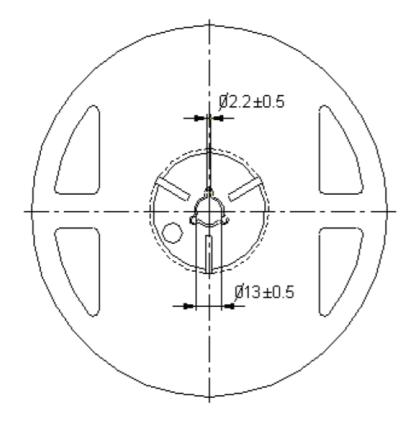
Note: All dimensions are in mm.

Part No.: LTW-206DCG-E3H Page: 7 of 11

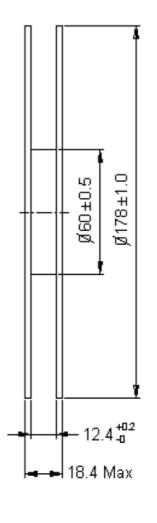


#### Property of Lite-On Only

#### **Package Dimensions of Reel**



Note: 01. The tolerance unless mentioned is ±0.1mm 02. The measured unit is "mm"



#### Notes:

- 1. Empty component pockets sealed with top cover tape.
- 2. 7 inch reel-2000 pieces per reel.
- 3. Minimum packing quantity is 500 pieces for remainders.
- 4. The maximum number of consecutive missing lamps is two.
- 5. In accordance with EIA-481-1-B specifications.

Part No.: LTW-206DCG-E3H Page: 8 of 11
--



#### **CAUTIONS**

#### 1. Application

The LEDs described here are intended to be used for ordinary electronic equipment (such as office equipment, communication equipment and household applications). Consult Liteon's Sales in advance for information on applications in which exceptional reliability is required, particularly when the failure or malfunction of the LEDs may directly jeopardize life or health (such as in aviation, transportation, traffic control equipment, medical and life support systems and safety devices).

#### 2. Storage

This product is qualified as Moisture sensitive Level 3 per JEDEC J-STD-020 Precaution when handing this moisture sensitive product is important to ensure the reliability of the product.

The package is sealed:

The LEDs should be stored at 30°C or less and 90%RH or less. And the LEDs are limited to use within one year, while the LEDs is packed in moisture-proof package with the desiccants inside.

The package is opened:

The LEDs should be stored at 30°C or less and 60%RH or less. Moreover, the LEDs are limited to solder process within 168hrs. If the Humidity Indicator shows the pink color in 10% even higher or exceed the storage limiting time since opened, that we recommended to baking LEDs at 60°C at least 48hrs. To seal the remainder LEDs return to package, it's recommended to be with workable desiccants in original package.

#### 3. Cleaning

Use alcohol-based cleaning solvents such as isopropyl alcohol to clean the LED if necessary.

#### 4. Soldering

Recommended soldering conditions:

Reflow soldering		Soldering iron	Soldering iron			
Pre-heat Pre-heat time	120~150°C 120 sec. Max.	Temperature Soldering time	300°C Max. 3 sec. Max.			
Soldering Temp.	260°C Max.	Soldering time	(one time only)			
Soldering time	30 sec. Max.					

#### 5. Drive Method

An LED is a current-operated device. In order to ensure intensity uniformity on multiple LEDs connected in parallel in an application, it is recommended that a current limiting resistor be incorporated in the drive circuit, in series with each LED as shown in Circuit A below.

# Circuit model A LED LED LED

- (A) Recommended circuit.
- (B) The brightness of each LED might appear different due to the differences in the I-V characteristics of those LEDs.

Part No.: LTW-206DCG-E3H	Page:	9	of	11	



#### **6. ESD (Electrostatic Discharge)**

Static Electricity or power surge will damage the LED.

Suggestions to prevent ESD damage:

- Use of a conductive wrist band or anti-Slectrostatic glove when handling these LEDs.
- All devices, equipment, and machinery must be properly grounded.
- Work tables, storage racks, etc. should be properly grounded.
- Use ion blower to neutralize the static charge which might have built up on surface of the LED's plastic lens as a result of friction between LEDs during storage and handling.

ESD-damaged LEDs will exhibit abnormal characteristics such as high reverse leakage current, low forward voltage, or "no lightup" at low currents.

To verify for ESD damage, check for "lightup" and Vf of the suspect LEDs at low currents.

The Vf of "good" LEDs should be >2.0V@0.1mA for InGaN product

#### 7.1 Reliability Test

Test Item	Test Condition	Reference Standard	Note	Number of Damaged
Solderability (Reflow Soldering)	Tsld=245±5°C, 3sec. (Lead Free Solder)	JEITA ED-4701 300 303	1 time Over 95%	0/30
Thermal Shock	-30°C ~ 85°C 30min. 30min.	JEITA ED-4701 300 307	100 cycles	0/30
Temperature Cycle	-40°C ~ 25°C ~ 100°C ~ 25°C 30min. 5min. 30min. 5min.	JEITA ED-4701 100 105	100 cycles	0/30
High Temperature Storage	Ta=100°C	JEITA ED-4701 200 201	1000 hrs.	0/30
Temperature Humidity Storage	Ta=60°C, RH=90%	JEITA ED-4701 100 103	1000 hrs.	0/30
Low Temperature Storage	Ta=-40°C	JEITA ED-4701 200 202	1000 hrs.	0/30
Steady State Operating Life Condition 1	Ta=25°C, IF=20mA		1000 hrs.	0/30
Steady State Operating Life Condition 2	Ta=25°C, IF=30mA		500 hrs.	0/30
Steady State Operating Life of High Temperature	Ta=85°C, IF=5mA		1000 hrs.	0/30
Steady State Operating Life of High Humidity Heat	60°C, RH=90%, IF=15mA		500 hrs.	0/30
Steady State Operating Life of low Temperature	Ta=-30°€, IF=20mA		1000 hrs.	0/30

Part No.: LTW-206DCG-E3H Page: 10 of 11



#### 7.2 Criteria for Judging the Damage

T	C1 1	T	Criteria for Judgment			
Item	Symbol Test Conditions		Min.	Max.		
Forward Voltage	VF	IF=20mA	-	U.S.L.*) × 1.1		
Luminous Intensity	IV	IF=20mA	U.S.L.**) × 0.7	-		

#### 8. Others

The appearance and specifications of the product may be modified for improvement without prior notice.

#### 9. Suggested Checking List

#### Training and Certification

- 1. Everyone working in a static-safe area is ESD-certified?
- 2. Training records kept and re-certification dates monitored?

#### Static-Safe Workstation & Work Areas

- 1. Static-safe workstation or work-Sreas have ESD signs?
- 2. All surfaces and objects at all static-safe workstation and within 1 ft measure less than 100V?
- 3. All ionizer activated, positioned towards the units?
- 4. Each work surface mats grounding is good?

#### **Personnel Grounding**

- 1. Every person (including visitors) handling ESD sensitive (ESDS) items wear wrist strap, heel strap or conductive shoes with conductive flooring?
- 2. If conductive footwear used, conductive flooring also present where operator stand or walk?
- 3. Garments, hairs or anything closer than 1 ft to ESD items measure less than 100V\*?
- 4. Every wrist strap or heel strap/conductive shoes checked daily and result recorded for all DLs?
- 5. All wrist strap or heel strap checkers calibration up to date? Note: \*50V for Blue LED.

#### **Device Handling**

- 1. Every ESDS items identified by EIA-471 labels on item or packaging?
- 2. All ESDS items completely inside properly closed static-shielding containers when not at static-safe workstation?
- 3. No static charge generators (e.g. plastics) inside shielding containers with ESDS items?
- 4. All flexible conductive and dissipative package materials inspected before reuse or recycle?

#### Others

- 1. Audit result reported to entity ESD control coordinator?
- 2. Corrective action from previous audits completed?
- 3. Are audit records complete and on file?

Part No.: LTW-206DCG-E3H Page: 11 of 11

## **Mouser Electronics**

**Authorized Distributor** 

Click to View Pricing, Inventory, Delivery & Lifecycle Information:

Lite-On:

LTW-206DCG-E3H