**SMD LAMP LED** 

OFFICE: 90 Chien I Road, Chung Ho

Taipei, Taiwan, R.O.C.

TEL: +886-2-2222-6181 FAX: +886-2-2226-5872

# LTST-G683GEBW

# **DATASHEET**

DATE : 2011/07/11

REV. NO. : A

PAGE : 0 of 13

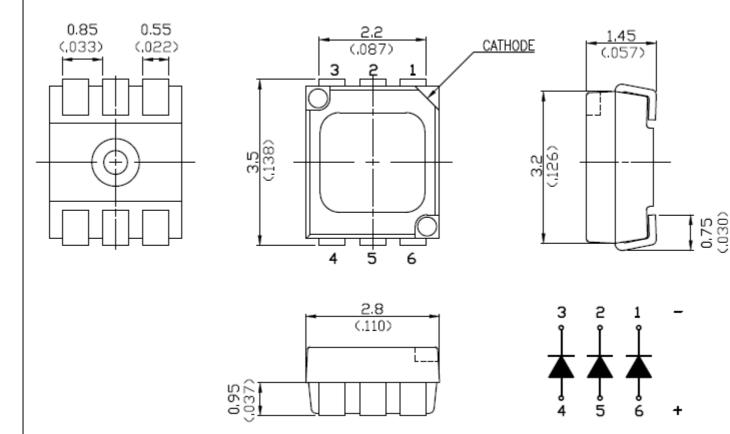
BNS-OD-C131/A4

# Property of Lite-On Only

#### **Features**

- \* Meet ROHS, Green Product.
- \* Package in 8mm tape on 7" diameter reels.
- \* EIA STD package.
- \* I.C. compatible.
- \* Compatible with automatic placement equipment.
- \* Compatible with infrared and reflow solder process.

## Package Dimensions



| Part No.      | Lens Color    | Source Color | Pin Assignment |
|---------------|---------------|--------------|----------------|
| LTST-G683GEBW |               | InGaN Blue   | 1, 6           |
|               | Diffused lens | AlInGaP Red  | 2, 5           |
|               |               | InGaN Green  | 3, 4           |

#### Notes:

- 1. All dimensions are in millimeters (inches).
- 2. Tolerance is  $\pm 0.2$  mm (.008") unless otherwise noted.

| Part No. : LTST-G683GEBW | Page: | 1 | of | 13 |  |  |
|--------------------------|-------|---|----|----|--|--|
|--------------------------|-------|---|----|----|--|--|

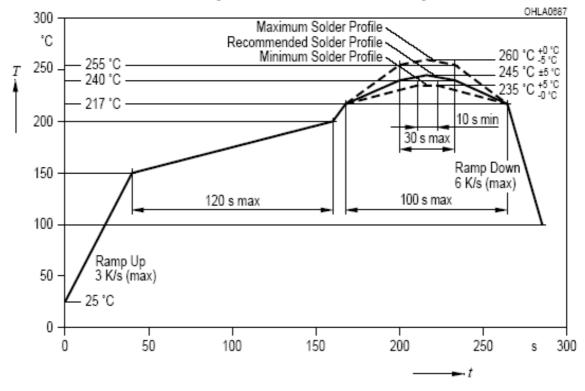


# Absolute Maximum Ratings at Ta=25℃

| Parameter   | LT               | Unit |      |     |
|---|------------------|------|------|-----|
| T arameter  | Green            | Red  | Blue | Omt |
| Power Dissipation   | 80               | 72   | 80   | mW  |
| Peak Forward Current (1/10 Duty Cycle, 0.1ms Pulse Width) | 100              | 80   | 100  | mA  |
| DC Forward Current  | 20               | 30   | 20   | mA  |
| Operating Temperature Range                               | -40°C to + 85°C  |      |      |     |
| Storage Temperature Range                                 | -40°C to + 100°C |      |      |     |

Suggest IR Reflow Condition For Pb Free Process:

# IR-Reflow Soldering Profile for lead free soldering (Acc. to J-STD-020B)



Part No.: LTST-G683GEBW Page: 2 of 13

# Property of Lite-On Only

# Electrical / Optical Characteristics at Ta=25°C

| Parameter                | Parameter Symbol LTST-G683GEBW |      |       | BW  | Unit | Test           |                              |
|--------------------------|--------------------------------|------|-------|-----|------|----------------|------------------------------|
| 1 arameter               | Symbol                         |      | Green | Red | Blue | Cint           | Condition                    |
|                          |                                | MIN. | 900   | 355 | 180  |                |                              |
| Luminous Intensity       | IV                             | TYP. | -     | -   | -    | mcd            | IF = 20mA<br>Note 1          |
|                          |                                | MAX. | 2240  | 900 | 355  |                |                              |
| Luminous Flux            | $\Phi_{v}$                     | TYP  | 3.5   | 2.1 | 0.9  | lm             | IF = 20mA                    |
| Viewing Angle            | 2 <del>0</del> 1/2             | TYP. | 120   |     | deg  | Note 2 (Fig.5) |                              |
| Peak Emission Wavelength | λΡ                             | TYP. | 518   | 630 | 465  | nm             | Measurement<br>@Peak (Fig.1) |
|                          | λd                             | MIN. | 520   | 617 | 465  |                |                              |
| Dominant Wavelength      |                                | TYP. | -     | -   | -    | nm             | Note 3                       |
|                          |                                | MAX. | 530   | 629 | 475  |                |                              |
| Spectral Line Half-Width | Δλ                             | TYP. | 35    | 20  | 25   | nm             |                              |
|                          |                                | MIN. | 2.8   | 1.8 | 2.8  |                |                              |
| Forward Voltage          | VF                             | TYP. | -     | -   | -    | V              | IF = 20mA<br>Note. 4         |
|                          |                                | MAX. | 3.8   | 2.4 | 3.8  |                |                              |
| Reverse Current          | IR                             | MAX. | 10    | 10  | 10   | μΑ             | VR = 5V<br>Note 5            |

- NOTE: 1. Luminous intensity is measured with a light sensor and filter combination that approximates the CIE eye-response curve.
  - $2.\, heta$  1/2 is the off-axis angle at which the luminous intensity is half the axial luminous intensity.
  - 3. The dominant wavelength,  $\lambda$  d is derived from the CIE chromaticity diagram and represents the single wavelength which defines the color of the device.
  - 4. Forward Voltage Tolerance is +/- 0.1 volt
  - 5. Reverse voltage (VR) condition is applied to IR test only. The device is not designed for reverse operation..

| Part No.: LTST-G683GEBW | Page: | 3 | of | 13 |  |
|-------------------------|-------|---|----|----|--|
|-------------------------|-------|---|----|----|--|

# Property of Lite-On Only

# **Bin Code List**

| Luminous Intensity |      |      | Unit: mcd @20mA |     |     |     |     |     |     |  |  |     |     |
|--------------------|------|------|-----------------|-----|-----|-----|-----|-----|-----|--|--|-----|-----|
| Din Code           | Gre  | een  | R               | Red |     | ue  |     |     |     |  |  |     |     |
| Bin Code           | Min  | Min  | Min Min         | Min | Min | Max |     |     |     |  |  |     |     |
| A1                 |      |      |                 |     | 180 | 224 |     |     |     |  |  |     |     |
| A2                 |      |      | 355             | 450 | 224 | 280 |     |     |     |  |  |     |     |
| A3                 |      |      |                 |     | 280 | 355 |     |     |     |  |  |     |     |
| A4                 |      |      |                 |     | 180 | 224 |     |     |     |  |  |     |     |
| A5                 |      |      | 450             | 560 | 224 | 280 |     |     |     |  |  |     |     |
| A6                 | 900  | 1120 |                 |     | 280 | 355 |     |     |     |  |  |     |     |
| A7                 | 900  | 1120 |                 |     | 180 | 224 |     |     |     |  |  |     |     |
| A8                 |      |      | 560             | 710 | 224 | 280 |     |     |     |  |  |     |     |
| A9                 |      |      |                 |     | 280 | 355 |     |     |     |  |  |     |     |
| A10                |      |      | 710             | 900 | 180 | 224 |     |     |     |  |  |     |     |
| A11                |      |      |                 |     | 224 | 280 |     |     |     |  |  |     |     |
| A12                |      |      |                 |     | 280 | 355 |     |     |     |  |  |     |     |
| B1                 |      |      |                 |     | 180 | 224 |     |     |     |  |  |     |     |
| B2                 |      |      |                 |     |     | 355 | 450 | 224 | 280 |  |  |     |     |
| В3                 |      |      |                 |     | 280 | 355 |     |     |     |  |  |     |     |
| B4                 |      |      |                 |     |     |     |     |     |     |  |  | 180 | 224 |
| B5                 |      |      | 450             | 560 | 224 | 280 |     |     |     |  |  |     |     |
| В6                 | 1120 | 1400 |                 |     | 280 | 355 |     |     |     |  |  |     |     |
| В7                 | 1120 | 1400 |                 |     | 180 | 224 |     |     |     |  |  |     |     |
| B8                 |      |      | 560             | 710 | 224 | 280 |     |     |     |  |  |     |     |
| В9                 |      |      |                 |     | 280 | 355 |     |     |     |  |  |     |     |
| B10                |      |      |                 | 900 | 180 | 224 |     |     |     |  |  |     |     |
| B11                |      |      | 710             |     | 224 | 280 |     |     |     |  |  |     |     |
| B12                |      |      |                 |     | 280 | 355 |     |     |     |  |  |     |     |

Tolerance on each Intensity bin is +/-11%

Part No.: LTST-G683GEBW Page: 4 of 13

# Property of Lite-On Only

# **Bin Code List**

| Luminous Intensity |      |      | Unit: mcd @20mA |     |     |     |     |  |  |  |  |  |  |  |  |  |
|--------------------|------|------|-----------------|-----|-----|-----|-----|--|--|--|--|--|--|--|--|--|
| Din Code           | Gre  | een  | R               | Red |     | ue  |     |  |  |  |  |  |  |  |  |  |
| Bin Code           | Min  | Min  | Min             | Min | Min | Max |     |  |  |  |  |  |  |  |  |  |
| C1                 |      |      |                 |     | 180 | 224 |     |  |  |  |  |  |  |  |  |  |
| C2                 |      |      | 355             | 450 | 224 | 280 |     |  |  |  |  |  |  |  |  |  |
| C3                 |      |      |                 |     | 280 | 355 |     |  |  |  |  |  |  |  |  |  |
| C4                 |      |      |                 |     | 180 | 224 |     |  |  |  |  |  |  |  |  |  |
| C5                 |      |      | 450             | 560 | 224 | 280 |     |  |  |  |  |  |  |  |  |  |
| C6                 | 1400 | 1000 |                 |     | 280 | 355 |     |  |  |  |  |  |  |  |  |  |
| C7                 | 1400 | 1800 |                 |     | 180 | 224 |     |  |  |  |  |  |  |  |  |  |
| C8                 |      |      | 560             | 710 | 224 | 280 |     |  |  |  |  |  |  |  |  |  |
| C9                 |      |      |                 |     | 280 | 355 |     |  |  |  |  |  |  |  |  |  |
| C10                |      |      | 710             | 900 | 180 | 224 |     |  |  |  |  |  |  |  |  |  |
| C11                |      |      |                 |     | 224 | 280 |     |  |  |  |  |  |  |  |  |  |
| C12                |      |      |                 |     | 280 | 355 |     |  |  |  |  |  |  |  |  |  |
| D1                 |      |      |                 |     | 450 | 180 | 224 |  |  |  |  |  |  |  |  |  |
| D2                 |      |      |                 | 355 |     | 224 | 280 |  |  |  |  |  |  |  |  |  |
| D3                 |      |      |                 |     |     |     |     |  |  |  |  |  |  |  |  |  |
| D4                 |      |      |                 |     | 180 | 224 |     |  |  |  |  |  |  |  |  |  |
| D5                 |      |      | 450             | 560 | 224 | 280 |     |  |  |  |  |  |  |  |  |  |
| D6                 | 1900 | 2240 |                 |     | 280 | 355 |     |  |  |  |  |  |  |  |  |  |
| D7                 | 1800 | 2240 |                 |     | 180 | 224 |     |  |  |  |  |  |  |  |  |  |
| D8                 |      |      | 560             | 710 | 224 | 280 |     |  |  |  |  |  |  |  |  |  |
| D9                 |      |      |                 |     | 280 | 355 |     |  |  |  |  |  |  |  |  |  |
| D10                |      |      |                 |     | 180 | 224 |     |  |  |  |  |  |  |  |  |  |
| D11                |      |      | 710             | 900 | 224 | 280 |     |  |  |  |  |  |  |  |  |  |
| D12                |      |      |                 |     | 280 | 355 |     |  |  |  |  |  |  |  |  |  |

Tolerance on each Intensity bin is +/-11%

Part No.: LTST-G683GEBW Page: 5 of 13



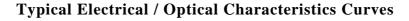
# **Bin Code List**

| Dominant Wavelength |         |        | Unit: nm @20mA |     |      |     |
|---------------------|---------|--------|----------------|-----|------|-----|
| Bin Code            | Green   |        | Red            |     | Blue |     |
|                     | Min     | Min    | Min            | Min | Min  | Max |
| E1                  | 520     | 20 525 | (17            | 629 | 465  | 470 |
| E2                  | 320     |        |                |     | 470  | 475 |
| E3                  | 525 520 | 530    | 617            |     | 465  | 470 |
| E4                  | 525     | 330    |                |     | 470  | 475 |

Tolerance for each Dominate Wavelength Bin is +/- 1nm

Part No.: LTST-G683GEBW Page: 6 of 13

Property of Lite-On Only



(25°C Ambient Temperature Unless Otherwise Noted)

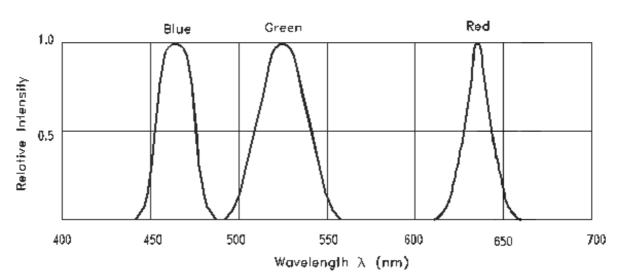


Fig.1 RELATIVE INTENSITY VS. WAVELENGTH

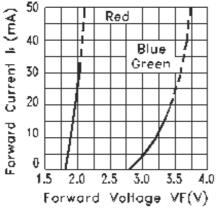


FIG.2 FORWARD CURRENT VS.
FORWARD VOLTAGE

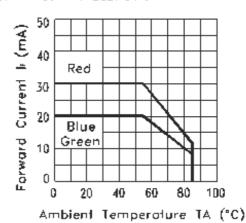


Fig.3 FORWARD CURRENT DERATING CURVE

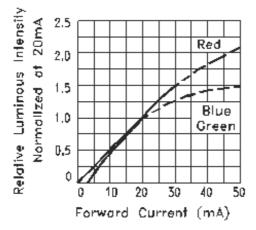


Fig.4 RELATIVE LUMINOUS INTENSITY VS. FORWARD CURRENT

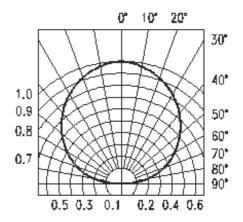


Fig.5 Spatial Distribution

Part No.: LTST-G683GEBW Page: 7 of 13

#### **User Guide**

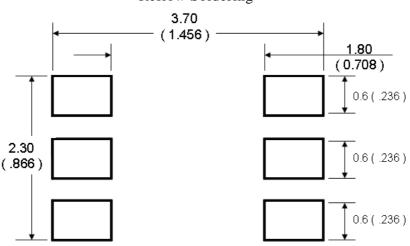
## Cleaning

Do not use unspecified chemical liquid to clean LED they could harm the package. If cleaning is necessary, immerse the LED in ethyl alcohol or isopropyl alcohol at normal temperature for less one minute.

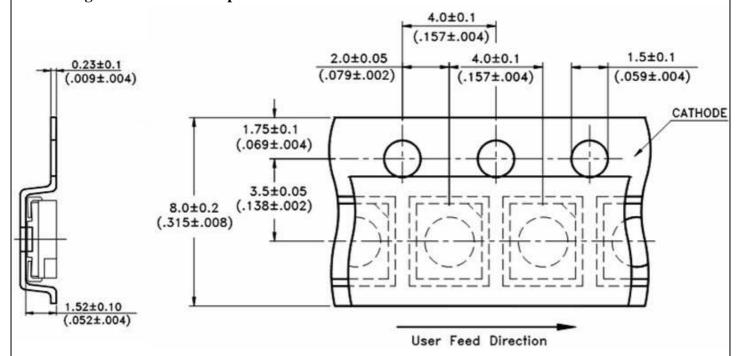
#### **Recommend Printed Circuit Board Attachment Pad**

Infrared / vapor phase

Reflow Soldering



## **Package Dimensions Of Tape And Reel**



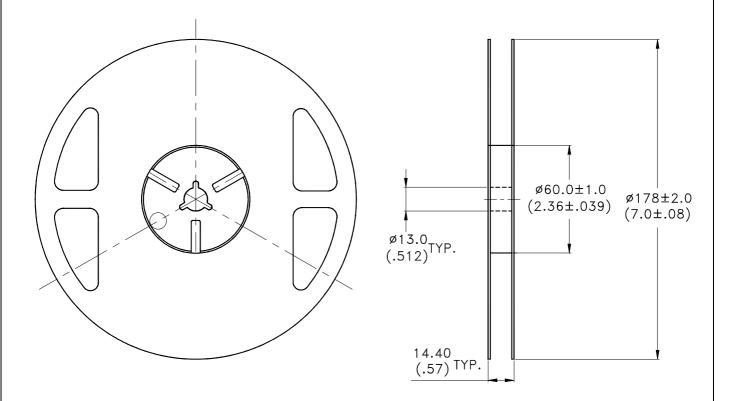
Note:

1.All dimensions are in millimeters (inches).

Part No.: LTST-G683GEBW Page: 8 of 13



# **Package Dimensions of Reel**



#### Notes:

- 1. Empty component pockets sealed with top cover tape.
- 2. 7 inch reel-2000 pieces per reel.
- 3. Minimum packing quantity is 500 pieces for remainders.
- 4. The maximum number of consecutive missing lamps is two.
- 5. In accordance with EIA-481-1-B specifications.

Part No.: LTST-G683GEBW Page: 9 of 13

# Property of Lite-On Only

#### **CAUTIONS**

## 1. Application

The LEDs described here are intended to be used for ordinary electronic equipment (such as office equipment, communication equipment and household applications). Consult Liteon's Sales in advance for information on applications in which exceptional reliability is required, particularly when the failure or malfunction of the LEDs may directly jeopardize life or health (such as in aviation, transportation, traffic control equipment, medical and life support systems and safety devices).

# 2. Storage

The package is sealed:

The LEDs should be stored at 30°C or less and 70%RH or less. And the LEDs are limited to use within one year, while the LEDs is packed in moisture-proof package with the desiccants inside.

The package is opened:

The storage ambient for the LEDs should not exceed 30°C temperature and 60% relative humidity.

It is recommended that LEDs out of their original packaging are IR-reflowed within 168hrs.

For extended storage out of their original packaging, it is recommended that the LEDs be stored in a sealed container with appropriate desiccant, or in a desiccators with nitrogen ambient.

LEDs stored out of their original packaging for more than 168hrs should be baked at about 60 deg C for at least 48 hours before solder assembly.

#### 3. Cleaning

Use alcohol-based cleaning solvents such as isopropyl alcohol to clean the LED if necessary.

## 4. Soldering

Recommended soldering conditions:

| Reflo                                       | w soldering | Soldering iron |                 |  |
|---|-------------|----------------|-----------------|--|
| Pre-heat                                    | 150~200°C   | Temperature    | 300°C Max.      |  |
| Pre-heat time 120 sec. Max.                 |             | Soldering time | 3 sec. Max.     |  |
| Peak temperature 260°C Max.                 |             |                | (one time only) |  |
| Soldering time 10 sec. Max.(Max. two times) |             |                |                 |  |

#### **Soldering notes:**

Because different board designs use different number and types of devices, solder pastes, reflow ovens, and circuit boards, no single temperature profile works for all possible combinations.

However, you can successfully mount your packages to the PCB by following the proper guidelines and PCB-specific characterization.

LITE-ON Runs both component-level verification using in-house **KYRAMX98** reflow chambers and board-level assembly.

The results of this testing are verified through post-reflow reliability testing.

Profiles used at LITE-ON are based on JEDEC standards to ensure that all packages can be successfully and reliably surface mounted.

Figure on page3 shows a sample temperature profile compliant to JEDEC standards.

You can use this example as a generic target to set up your reflow process.

You should adhere to the JEDEC profile limits as well as specifications and recommendations from the solder paste manufacturer to avoid damaging the device and create a reliable solder joint.

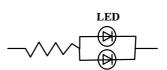
| Part No.: LTST-G683GEBW | Page: | 10 | of | 13 |  |
|-------------------------|-------|----|----|----|--|
|-------------------------|-------|----|----|----|--|



#### 5. Drive Method

An LED is a current-operated device. In order to ensure intensity uniformity on multiple LEDs connected in parallel in an application, it is recommended that a current limiting resistor be incorporated in the drive circuit, in series with each LED as shown in Circuit A below.

# Circuit model A LED



Circuit model B

- (A) Recommended circuit.
- (B) The brightness of each LED might appear different due to the differences in the I-V characteristics of those LEDs.

### **6. ESD (Electrostatic Discharge)**

Static Electricity or power surge will damage the LED.

Suggestions to prevent ESD damage:

- Use of a conductive wrist band or anti-electrostatic glove when handling these LEDs.
- All devices, equipment, and machinery must be properly grounded.
- Work tables, storage racks, etc. should be properly grounded.
- Use ion blower to neutralize the static charge which might have built up on surface of the LED's plastic lens as a result of friction between LEDs during storage and handling.

ESD-damaged LEDs will exhibit abnormal characteristics such as high reverse leakage current, low forward voltage, or "no lightup" at low currents.

To verify for ESD damage, check for "lightup" and Vf of the suspect LEDs at low currents.

The Vf of "good" LEDs should be >2.0V@0.1mA for InGaN product and >1.4V@0.1mA for AlInGaP product.

Part No.: LTST-G683GEBW Page: 11 of 13

# Property of Lite-On Only

# 7. Reliability Test

| No. | Test item  | Test condition   | Reference standard    |
|-----|--|--|-----------------------|
| 1   | Resistance to soldering heat (Follow pre-condition)                        | Tsld = 260°C, 10sec. 3 times   | JEITA ED-4701 300 301 |
| 2   | Solderability (Follow Pre-condition (1) and (2), but (3) IR-Reflow 1 time) | Tsld= $245\pm 5$ °C (Lead Free Solder, Coverage $\geq 95\%$ of the dipped surface) | JEITA ED-4701 300 303 |
| 3   | Thermal Shock  | 85 ± 5°C ~ -30°C ± 5°C<br>30min 30min<br>100cycles                                 | JEITA ED-4701 300 307 |
| 4   | Temperature Cycle  | -55°C ~ 25°C ~ 100°C ~ 25°C<br>30min 5min 30min 5min<br>100cycles                  | JEITA ED-4701 100 105 |
| 5   | High Temperature Storage   | 100°C 1000hrs  | JEITA ED-4701 200 201 |
| 6   | Low Temperature Storage  | -55°C 1000hrs  | JEITA ED-4701 200 202 |
| 7   | Temperature Humidity Storage   | 60°C/90%RH 300hrs  | JEITA ED-4701 100 103 |
| 8   | Room temp life test  | 25°C, IF: Max current , 1000hrs  |                       |

# 8. Others

The appearance and specifications of the product may be modified for improvement without prior notice.

Part No.: LTST-G683GEBW Page: 12 of 13

# Property of Lite-On Only

## 9. Suggested Checking List

#### Training and Certification

- 1. Everyone working in a static-safe area is ESD-certified?
- 2. Training records kept and re-certification dates monitored?

#### Static-Safe Workstation & Work Areas

- 1. Static-safe workstation or work-areas have ESD signs?
- 2. All surfaces and objects at all static-safe workstation and within 1 ft measure less than 100V?
- 3. All ionizer activated, positioned towards the units?
- 4. Each work surface mats grounding is good?

#### Personnel Grounding

- 1. Every person (including visitors) handling ESD sensitive (ESDS) items wears wrist strap, heel strap or conductive shoes with conductive flooring?
- 2. If conductive footwear used, conductive flooring also present where operator stand or walk?
- 3. Garments, hairs or anything closer than 1 ft to ESD items measure less than 100V\*?
- 4. Every wrist strap or heel strap/conductive shoes checked daily and result recorded for all DLs?
- 5. All wrist strap or heel strap checkers calibration up to date? Note: \*50V for Blue LED.

# **Device Handling**

- 1. Every ESDS items identified by EIA-471 labels on item or packaging?
- 2. All ESDS items completely inside properly closed static-shielding containers when not at static-safe workstation?
- 3. No static charge generators (e.g. plastics) inside shielding containers with ESDS items?
- 4. All flexible conductive and dissipative package materials inspected before reuse or recycles?

#### Others

- 1. Audit result reported to entity ESD control coordinator?
- 2. Corrective action from previous audits completed?
- 3. Are audit records complete and on file?

Part No.: LTST-G683GEBW Page: 13 of 13