

SUPER FLUX LED LAMP

PRELIMINARY SPEC

Part Number: WP7678C2ZGC/G



Technical Data



ATTENTION
OBSERVE PRECAUTIONS
FOR HANDLING
ELECTROSTATIC
DISCHARGE
SENSITIVE
DEVICES

Description

Static electricity and surge damage the LEDS. It is recommended to use a wrist band or anti-electrostatic glove when handling the LEDs.
All devices, equipment and machinery must be electrically grounded.

Features:

- *High luminance output.
- *Design for high current operation.
- *Uniform color.
- *Low power consumption.
- *Low thermal resistance.
- *Low profile.
- *Packaged in tubes for use with automatic insertion equipment.
- *Soldering methods: wave soldering.
- *RoHS compliant.

Benefits:

- *Outstanding Material Efficiency.
- *Electricity savings.
- *Maintenance savings.
- *Reliable and Rugged.

Typical Applications:

- *Automotive Exterior Lighting.
- *Electronic Signs and Signals.
- *Specialty Lighting.

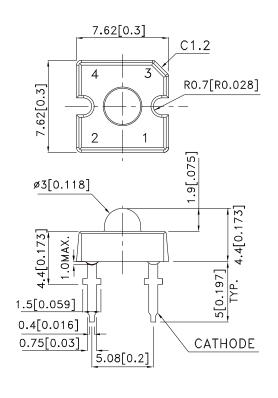


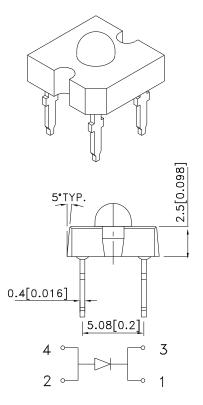


 SPEC NO: DSAJ8783
 REV NO: V.2
 DATE: DEC/02/2009
 PAGE: 1 OF 5

 APPROVED: WYNEC
 CHECKED: Allen Liu
 DRAWN: Q.Q.Zhu
 ERP: 1101026785

Outline Drawings





PAGE: 2 OF 5

ERP: 1101026785

Notes:

- 1. All dimensions are in millimeters (inches).
- 2. Tolerance is ±0.25(0.01") unless otherwise noted.
- 3. Lead spacing is measured where the leads emerge from the package.
- 4. Specifications are subject to change without notice.

Absolute Maximum Ratings at TA=25°C

PARAMETER	ZG/G	UNITS	
DC Forward Current	30	mA	
Power dissipation	123	mW	
Reverse Voltage	5	V	
Operating Temperature	-40 To +85	°C	
Storage Temperature	-55 To +85	°C	
Lead Solder Temperature[1]	260°C For 5 Seconds		

1.1.5mm[0.06inch]below seating plane. NO Reflow soldering .

SPEC NO: DSAJ8783 REV NO: V.2 DATE: DEC/02/2009

APPROVED: WYNEC CHECKED: Allen Liu DRAWN: Q.Q.Zhu

Selection Guide

Part No.	LED COLOR		d)[1] 0mA Typ.	Фv(lm) ^[1] @30mA Тур.	Viewing Angle ^[2] 2 0 1/2
WP7678C2ZGC/G	Green (InGaN)	5.7	9	7.1	40°

Notes:

Optical Characteristics at TA=25°C I_F=30mA Rθj-a=200°C/W

DEVICE TYPE	PEAK WAVELENGTH λΡΕΑΚ (nm) TYP.	DOMINANT[1] WAVELENGTH λDOM (nm) TYP.	SPECTRAL LINE WAVELENGTH Δλ1/2(nm) TYP.
ZG/G	520	525	35

Note

Electrical Characteristics at TA=25°C

DEVICE TYPE	FORWARD VOLTAGE [1] VF (VOLTS) @ IF=30mA		REVERSE CURRENT IR (uA) @ VR=5V	CAPACITANCE C (pF) @ Vr=0V F=1MHZ	THERMAL RESISTANCE Rθj -pin °C/W
	TYP.	MAX.	MAX.	TYP.	TYP.
ZG/G	3.3	4.1	10	100	150

Note:

 SPEC NO: DSAJ8783
 REV NO: V.2
 DATE: DEC/02/2009
 PAGE: 3 OF 5

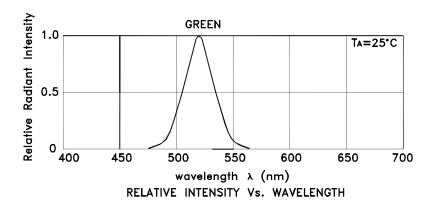
 APPROVED: WYNEC
 CHECKED: Allen Liu
 DRAWN: Q.Q.Zhu
 ERP: 1101026785

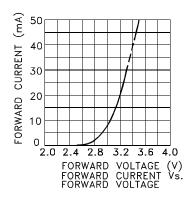
^{1.}Luminous intensity is measured with an integrating sphere after the device has stabilized; Luminous Intensity / luminous flux: +/-15%. 2.01/2 is the angle from optical centerline where the luminous intensity is 1/2 of the optical peak value.

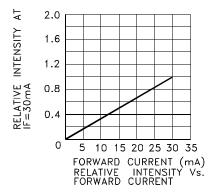
^{1.} The dominant wavelength is derived from the CIE Chromaticity Diagram and represents the perceived color of the device; Wavelength: +/-1nm.

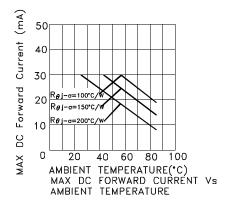
^{1.} Forward Voltage: +/-0.1V.

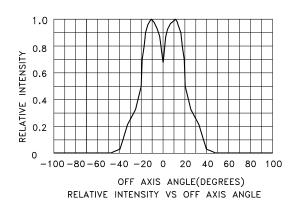
Figures







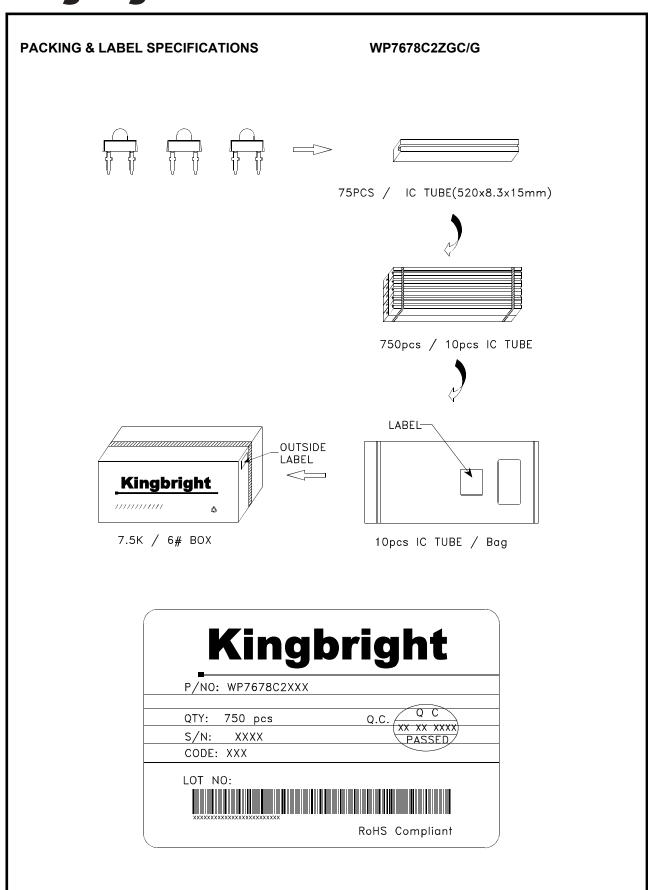




SPEC NO: DSAJ8783 REV NO: V.2

APPROVED: WYNEC CHECKED: Allen Liu

DATE: DEC/02/2009 DRAWN: Q.Q.Zhu PAGE: 4 OF 5 ERP: 1101026785



SPEC NO: DSAJ8783 APPROVED: WYNEC REV NO: V.2 CHECKED: Allen Liu DATE: DEC/02/2009 DRAWN: Q.Q.Zhu PAGE: 5 OF 5 ERP: 1101026785