

T-1 3/4 (5mm) SOLID STATE LAMP

Part Number: WP7113ZGC/E Green



ATTENTION OBSERVE PRECAUTIONS FOR HANDLING **ELECTROSTATIC** DISCHARGE SENSITIVE **DEVICES**

Features

- Low power consumption.
- Popular T-1 3/4 diameter package.
- General purpose leads.
- Reliable and rugged.
- Long life solid state reliability.
- Available on tape and reel.
- RoHS compliant.

Description

The Green source color devices are made with InGaN Light Emitting Diode.

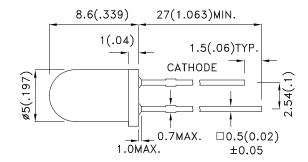
Static electricity and surge damage the LEDS.

It is recommended to use a wrist band or anti-electrostatic glove when handling the LEDs.

All devices, equipment and machinery must be electrically grounded.

Package Dimensions





- 1. All dimensions are in millimeters (inches).
- 2. Tolerance is ±0.25(0.01") unless otherwise noted.
- 3. Lead spacing is measured where the leads emerge from the package.4. The specifications, characteristics and technical data described in the datasheet are subject to change without prior notice.

SPEC NO: DSAJ9219 **REV NO: V.2 DATE: DEC/18/2009** PAGE: 1 OF 4 APPROVED: WYNEC CHECKED: Allen Liu DRAWN: C.H.Han ERP: 1101026429





Kingbright

Selection Guide

Part No.	Dice	Lens Type	lv (mcd) [2] @ 20mA		Viewing Angle [1]
		21	Min.	Тур.	201/2
WP7113ZGC/E	Green (InGaN)	WATER CLEAR	7500	15000	20°

- 1. θ 1/2 is the angle from optical centerline where the luminous intensity is 1/2 of the optical peak value.
- 2. Luminous intensity/ luminous Flux: +/-15%.

Electrical / Optical Characteristics at TA=25°C

Symbol	Parameter	Device	Тур.	Max.	Units	Test Conditions
λpeak	Peak Wavelength	Green	520		nm	IF=20mA
λD [1]	Dominant Wavelength	Green	525		nm	I==20mA
Δλ1/2	Spectral Line Half-width	Green	35		nm	IF=20mA
С	Capacitance	Green	100		pF	VF=0V;f=1MHz
VF [2]	Forward Voltage	Green	3.2	4	V	IF=20mA
lR	Reverse Current	Green		10	uA	VR = 5V

Notes:

- 1.Wavelength: +/-1nm. 2. Forward Voltage: +/-0.1V.

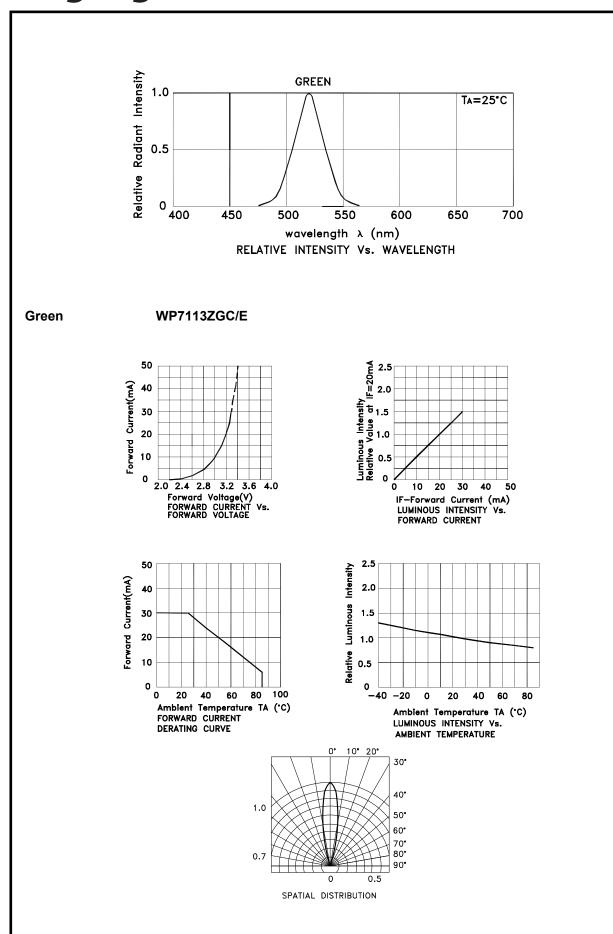
Absolute Maximum Ratings at TA=25°C

Parameter	Green	Units	
Power dissipation	120	mW	
DC Forward Current	30	mA	
Peak Forward Current [1]	100	mA	
Reverse Voltage	5	V	
Operating/Storage Temperature	-40°C To +85°C		
Lead Solder Temperature [2]	260°C For 3 Seconds		
Lead Solder Temperature [3]	260°C For 5 Seconds		

- 1. 1/10 Duty Cycle, 0.1ms Pulse Width.
- 2. 2mm below package base.3. 5mm below package base.

SPEC NO: DSAJ9219 **REV NO: V.2** DATE: DEC/18/2009 PAGE: 2 OF 4 APPROVED: WYNEC **CHECKED: Allen Liu** DRAWN: C.H.Han ERP: 1101026429

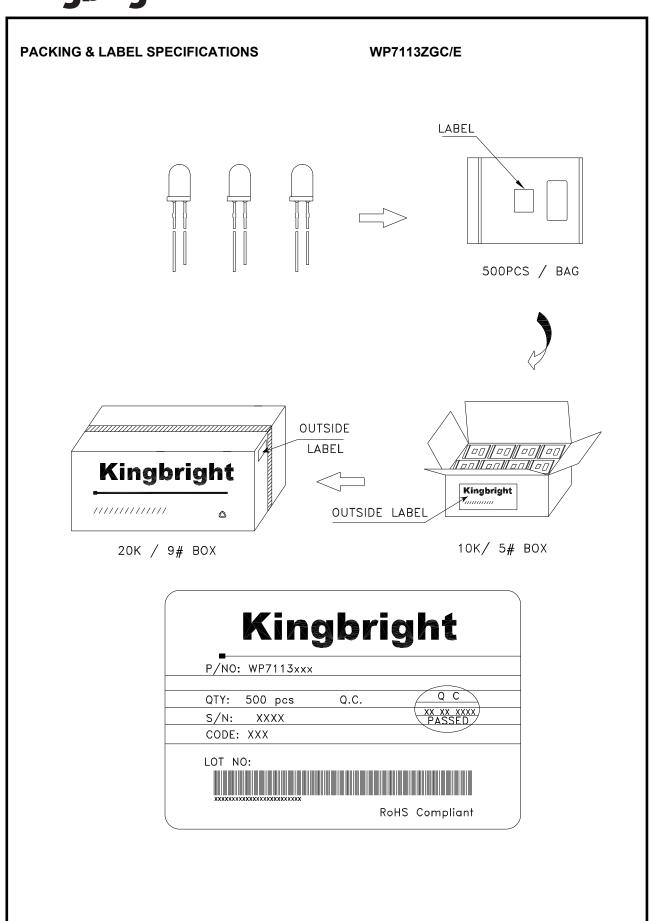
Kingbright



SPEC NO: DSAJ9219 REV NO: V.2 DATE: DEC/18/2009 PAGE: 3 OF 4

APPROVED: WYNEC CHECKED: Allen Liu DRAWN: C.H.Han ERP: 1101026429

Kingbright



SPEC NO: DSAJ9219 APPROVED: WYNEC REV NO: V.2 CHECKED: Allen Liu DATE: DEC/18/2009 DRAWN: C.H.Han PAGE: 4 OF 4 ERP: 1101026429