

### 3.2x1.6mm SMD CHIP LED LAMP

Part Number: KPTL-3216ZGC-E Green



**ATTENTION** OBSERVE PRECAUTIONS FOR HANDLING **ELECTROSTATIC** DISCHARGE SENSITIVE **DEVICES** 

### **Features**

- 3.2mmx1.6mm SMT LED, 1.1mm thickness.
- Low power consumption.
- Ideal for backlight and indicator.
- Various colors and lens types available.
- Package: 2000pcs / reel.
- Moisture sensitivity level : level 3.
- RoHS compliant.

### Description

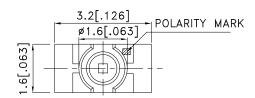
The Green source color devices are made with InGaN Light Emitting Diode.

Static electricity and surge damage the LEDS.

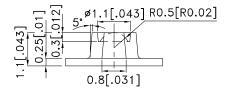
It is recommended to use a wrist band or anti-electrostatic glove when handling the LEDs.

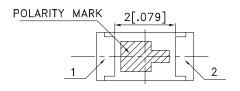
All devices, equipment and machinery must be electrically grounded.

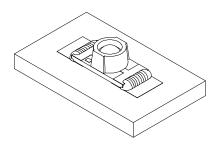
### **Package Dimensions**











- 1. All dimensions are in millimeters (inches).
- 2. Tolerance is  $\pm 0.1(0.004")$  unless otherwise noted.
- 3.The specifications, characteristics and technical data described in the datasheet are subject to change without prior notice.
  4.The device has a single mounting surface. The device must be mounted according to the specifications.





SPEC NO: DSAJ9278 **REV NO: V.3** DATE: OCT/19/2010 PAGE: 1 OF 5 APPROVED: WYNEC **CHECKED: Allen Liu** DRAWN: Y.F.Lv ERP: 1203010161

### **Selection Guide**

| Part No.       | Dice          | Lens Type   | Iv (mcd) [2]<br>@ 20mA |      | Viewing<br>Angle [1] |
|----------------|---------------|-------------|------------------------|------|----------------------|
|                |               | ,           | Min.                   | Тур. | 201/2                |
| KPTL-3216ZGC-E | Green (InGaN) | Water Clear | 900                    | 1300 | 70°                  |

- 1. θ1/2 is the angle from optical centerline where the luminous intensity is 1/2 of the optical peak value. 2. Luminous intensity/ luminous Flux: +/-15%.

### Electrical / Optical Characteristics at TA=25°C

| Symbol | Parameter                | Device | Тур. | Max. | Units | Test Conditions    |
|--------|--------------------------|--------|------|------|-------|--------------------|
| λpeak  | Peak Wavelength          | Green  | 520  |      | nm    | IF=20mA            |
| λD [1] | Dominant Wavelength      | Green  | 525  |      | nm    | I=20mA             |
| Δλ1/2  | Spectral Line Half-width | Green  | 35   |      | nm    | I=20mA             |
| С      | Capacitance              | Green  | 100  |      | pF    | VF=0V;f=1MHz       |
| VF [2] | Forward Voltage          | Green  | 3.2  | 4    | V     | I=20mA             |
| IR     | Reverse Current          | Green  |      | 50   | uA    | V <sub>R</sub> =5V |

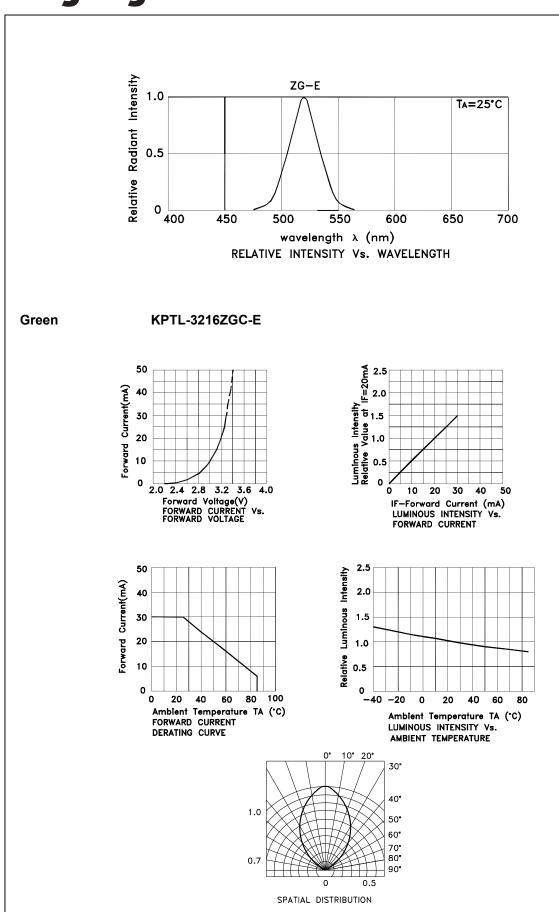
- 1.Wavelength: +/-1nm. 2. Forward Voltage: +/-0.1V.

### Absolute Maximum Ratings at TA=25°C

| Parameter                | Green          | Units |  |  |
|--------------------------|----------------|-------|--|--|
| Power dissipation        | 120            | mW    |  |  |
| DC Forward Current       | 30             | mA    |  |  |
| Peak Forward Current [1] | 100            | mA    |  |  |
| Reverse Voltage          | 5              | V     |  |  |
| Operating Temperature    | -40°C To +85°C |       |  |  |
| Storage Temperature      | -40°C To +85°C |       |  |  |

1. 1/10 Duty Cycle, 0.1ms Pulse Width.

SPEC NO: DSAJ9278 **REV NO: V.3** DATE: OCT/19/2010 PAGE: 2 OF 5 APPROVED: WYNEC **CHECKED: Allen Liu** DRAWN: Y.F.Lv ERP: 1203010161



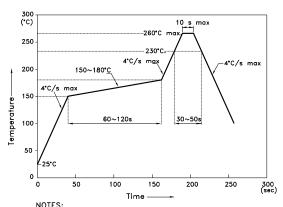
 SPEC NO: DSAJ9278
 REV NO: V.3
 DATE: OCT/19/2010
 PAGE: 3 OF 5

 APPROVED: WYNEC
 CHECKED: Allen Liu
 DRAWN: Y.F.Lv
 ERP: 1203010161

### KPTL-3216ZGC-E

Reflow soldering is recommended and the soldering profile is shown below. Other soldering methods are not recommended as they might cause damage to the product.

Reflow Soldering Profile For Lead-free SMT Process.



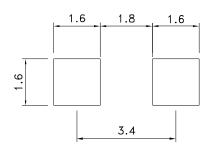
- NOTES:

  1.We recommend the reflow temperature 245°C(+/-5°C). The maximum soldering temperature should be limited to 260°C.

  2.Don't cause stress to the epoxy resin while it is exposed to high temperature.
- to high temperature.

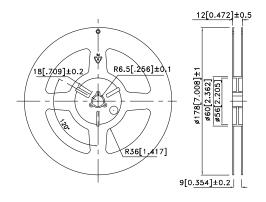
  3.Number of reflow process shall be 2 times or less.

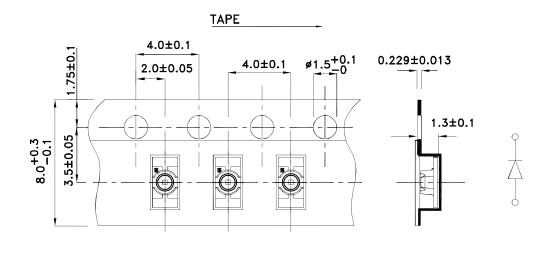
## Recommended Soldering Pattern (Units: mm; Tolerance: ± 0.1)



## Tape Dimensions (Units : mm)

### **Reel Dimension**



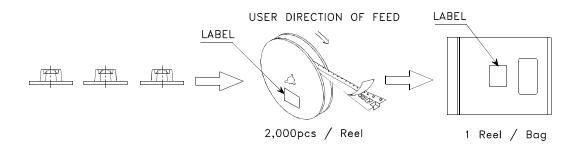


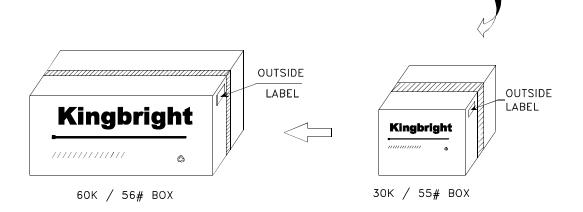
 SPEC NO: DSAJ9278
 REV NO: V.3
 DATE: OCT/19/2010
 PAGE: 4 OF 5

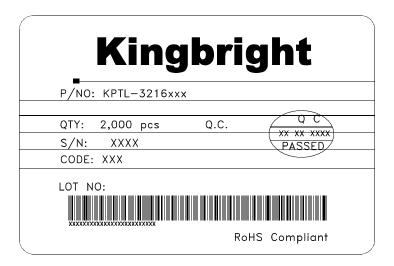
 APPROVED: WYNEC
 CHECKED: Allen Liu
 DRAWN: Y.F.Lv
 ERP: 1203010161

### **PACKING & LABEL SPECIFICATIONS**

### KPTL-3216ZGC-E







SPEC NO: DSAJ9278 APPROVED: WYNEC

**REV NO: V.3 CHECKED: Allen Liu**  **DATE: OCT/19/2010** DRAWN: Y.F.Lv

PAGE: 5 OF 5 ERP: 1203010161