

1.6x1.25mm BI-COLOR SMD CHIP LED LAMP



ATTENTION
OBSERVE PRECAUTIONS
FOR HANDLING
ELECTROSTATIC
DISCHARGE
SENSITIVE
DEVICES

P/N: KPTB-1612PBVGC

BLUE / GREEN

PAGE: 1 OF 5

Features

- 1.6mmx1.25mm SMT LED, 0.65mm THICKNESS.
- •BI-COLOR,LOW POWER CONSUMPTION.
- •WIDE VIEWING ANGLE.
- •IDEAL FOR BACKLIGHT AND INDICATOR.
- •VARIOUS COLORS AND LENS TYPES AVAILABLE.
- •PACKAGE: 2000PCS/REEL.
- •RoHS COMPLIANT.

Description

The Blue source color devices are made with InGaN on SiC Light Emitting Diode.

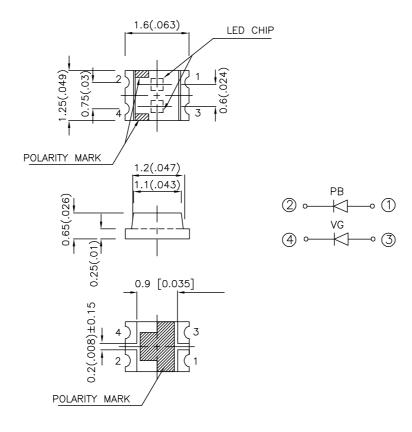
The Green source color devices are made with InGaN on SiC Light Emitting Diode.

Static electricity and surge damage the LEDS.

It is recommended to use a wrist band or anti-electrostatic glove when handling the LEDs.

All devices, equipment and machinery must be electrically grounded.

Package Dimensions



Notes:

- 1. All dimensions are in millimeters (inches).
- 2. Tolerance is ±0.2(0.008") unless otherwise noted.
- 3. Specifications are subject to change without notice.

SPEC NO: DSAE6938 REV NO: V.3 DATE: NOV/10/2005
APPROVED: J. Lu CHECKED: Allen Liu DRAWN: W.J.ZHU

Selection Guide

Part No.	Dice	Lens Type	lv (mcd) @ 20mA		Viewing Angle
			Min.	Тур.	2 θ 1/2
KPTB-1612PBVGC	BLUE (InGaN)	WATER CLEAR	18	60	120°
	GREEN (InGaN)	WATER CLEAR	70	180	

Electrical / Optical Characteristics at Ta=25°C

Symbol	Parameter	Device	Тур.	Max.	Units	Test Conditions
λpeak	Peak Wavelength	Blue Green	468 520		nm	IF=20mA
λD	Dominant Wavelength	Blue Green	470 525		nm	IF=20mA
Δλ1/2	Spectral Line Half-width	Blue Green	25 38		nm	IF=20mA
С	Capacitance	Blue Green	65 45		pF	VF=0V;f=1MHz
VF	Forward Voltage	Blue Green	3.65 3.5	4.2 4.5	V	IF=20mA
lr	Reverse Current	Blue Green		10 10	uA	VR = 5V

Absolute Maximum Ratings at TA=25°C

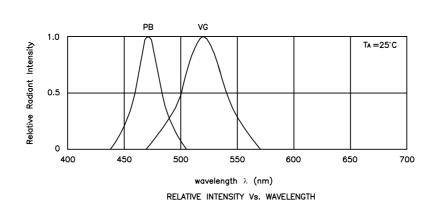
Parameter	Blue	Green	Units
Power dissipation	102	105	mW
DC Forward Current	30	30	mA
Peak Forward Current [1]	160	150	mA
Reverse Voltage	5	5	V
Operating/Storage Temperature	-40°C To +85°C		

SPEC NO: DSAE6938 **REV NO: V.3** DATE: NOV/10/2005 PAGE: 2 OF 5 DRAWN: W.J.ZHU

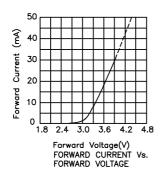
APPROVED: J. Lu CHECKED: Allen Liu

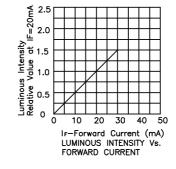
^{1.} θ 1/2 is the angle from optical centerline where the luminous intensity is 1/2 the optical centerline value.

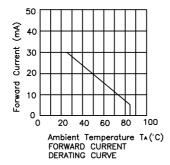
^{1. 1/10} Duty Cycle, 0.1ms Pulse Width.

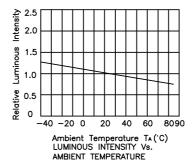


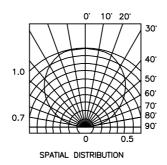
KPTB-1612PBVGC Blue





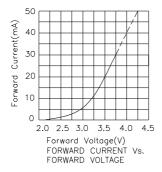


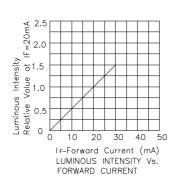


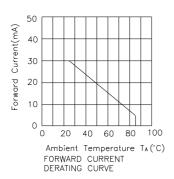


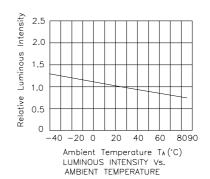
SPEC NO: DSAE6938 REV NO: V.3 DATE: NOV/10/2005 PAGE: 3 OF 5
APPROVED: J. Lu CHECKED: Allen Liu DRAWN: W.J.ZHU

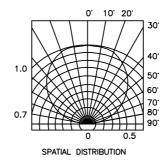
Green









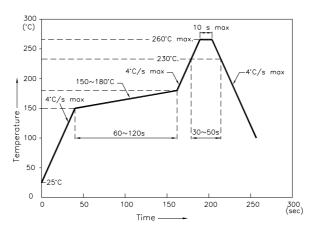


SPEC NO: DSAE6938 REV NO: V.3 DATE: NOV/10/2005 PAGE: 4 OF 5 CHECKED: Allen Liu DRAWN: W.J.ZHU

APPROVED: J. Lu

KPTB-1612PBVGC

Reflow Soldering Profile For Lead-free SMT Process.

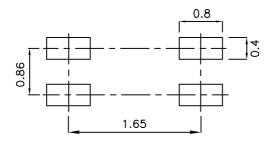


- NOTES:
 1.We recommend the reflow temperature 245°C(+/-5°C).The maximum soldering temperature should be limited to 260°C.
 - 2.Don't cause stress to the epoxy resin while it is exposed to high temperature.

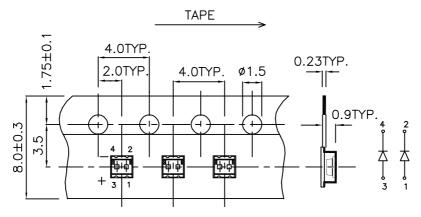
3. Number of reflow process shall be 2 times or less.

Recommended Soldering Pattern

(Units: mm)



Tape Specifications (Units: mm)



Remarks:

If special sorting is required (e.g. binning based on forward voltage, Luminous intensity/ luminous flux, or wavelength), the typical accuracy of the sorting process is as follows:

- 1. Wavelength: +/-1nm
- 2. Luminous Intensity/ Luminous Flux: +/-15%
- 3. Forward Voltage: +/-0.1V

Note: Accuracy may depend on the sorting parameters.

SPEC NO: DSAE6938 REV NO: V.3 DATE: NOV/10/2005 PAGE: 5 OF 5 APPROVED: J. Lu **CHECKED: Allen Liu** DRAWN: W.J.ZHU