

### 3.0mmx1.5mm SMD CHIP LED LAMP

PRELIMINARY SPEC



**ATTENTION** OBSERVE PRECAUTIONS FOR HANDLING **ELECTROSTATIC** DISCHARGE SENSITIVE

**DEVICES** 

Part Number: KPL-3015ZGC

Green

### **Features**

- 3.0mmx1.5mm SMT LED, 1.4mm THICKNESS.
- LOW POWER CONSUMPTION.
- WIDE VIEWING ANGLE.
- IDEAL FOR BACKLIGHT AND INDICATOR.
- VARIOUS COLORS AND LENS TYPES AVAILABLE.
- PACKAGE: 2000PCS/REEL.
- MOISTURE SENSITIVITY LEVEL: LEVEL 3.
- RoHS COMPLIANT.

## Description

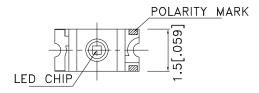
The Green source color devices are made with AllnGaN on Sapphire Light Emitting Diode.

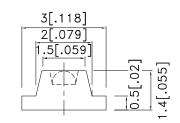
Static electricity and surge damage the LEDS.

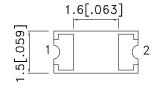
It is recommended to use a wrist band or anti-electrostatic glove when handling the LEDs.

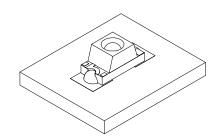
All devices, equipment and machinery must be electrically grounded.

## **Package Dimensions**









- 1. All dimensions are in millimeters (inches).
- 2. Tolerance is  $\pm 0.2 (0.008")$  unless otherwise noted.
- Specifications are subject to change without notice.
   The device has a single mounting surface. The device must be mounted according to the specifications.





PAGE: 1 OF 4 SPEC NO: DSAG6404 **REV NO: V.3 DATE: JUL/05/2007** APPROVED: WYNEC CHECKED: Allen Liu DRAWN: Y.L.LI ERP: 1203003777

# Kingbright

## **Selection Guide**

Part No.	Dice	Lens Type	lv (mcd) [2] @ 20mA		Viewing Angle [1]
		,,	Min.	Тур.	201/2
KPL-3015ZGC	Green (AllnGaN)	WATER CLEAR	380	850	70°

- 1. θ1/2 is the angle from optical centerline where the luminous intensity is 1/2 the optical centerline value. 2. Luminous intensity/ luminous Flux: +/-15%.

## Electrical / Optical Characteristics at TA=25°C

Symbol	Parameter	Device	Тур.	Max.	Units	Test Conditions
λpeak	Peak Wavelength	Green	515		nm	IF=20mA
λD [1]	Dominant Wavelength	Green	525		nm	IF=20mA
Δλ1/2	Spectral Line Half-width	Green	30		nm	IF=20mA
С	Capacitance	Green	45		pF	VF=0V;f=1MHz
VF [2]	Forward Voltage	Green	3.3	4.1	V	IF=20mA
lR	Reverse Current	Green		10	uA	V <sub>R</sub> =5V

- 1.Wavelength: +/-1nm.
- 2. Forward Voltage: +/-0.1V.

## Absolute Maximum Ratings at TA=25°C

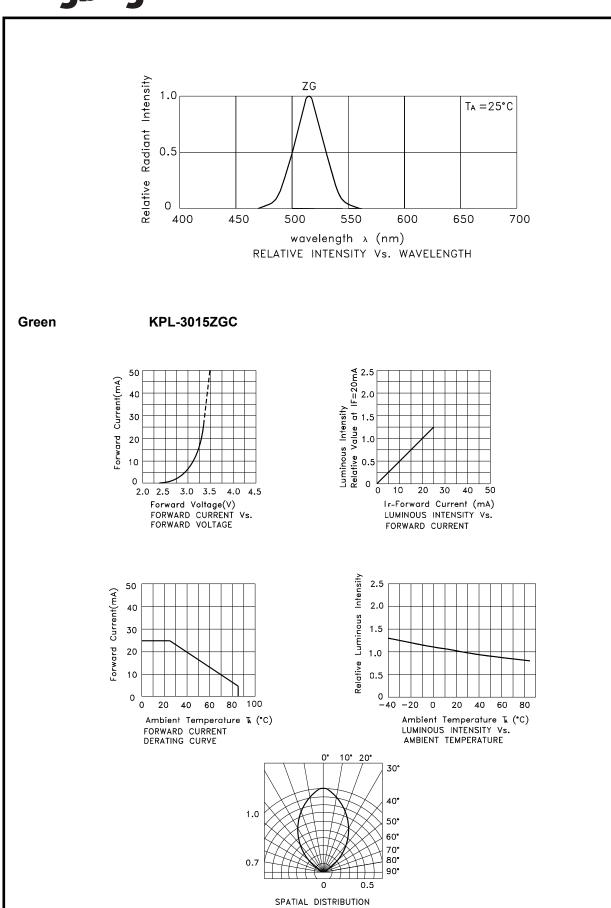
Parameter	Green	Units	
Power dissipation	102.5	mW	
DC Forward Current	25	mA	
Peak Forward Current [1]	150	mA	
Reverse Voltage	5	V	
Operating Temperature	-40°C To +85°C		
Storage Temperature	-40°C To +85°C		

## Note:

1. 1/10 Duty Cycle, 0.1ms Pulse Width.

SPEC NO: DSAG6404 **REV NO: V.3** DATE: JUL/05/2007 PAGE: 2 OF 4 APPROVED: WYNEC **CHECKED: Allen Liu** DRAWN: Y.L.LI ERP: 1203003777

## Kingbright



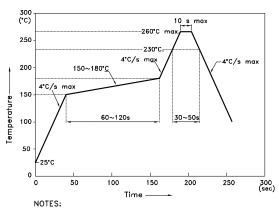
 SPEC NO: DSAG6404
 REV NO: V.3
 DATE: JUL/05/2007
 PAGE: 3 OF 4

 APPROVED: WYNEC
 CHECKED: Allen Liu
 DRAWN: Y.L.LI
 ERP: 1203003777

## Kingbright

## KPL-3015ZGC

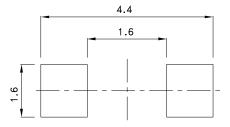
Reflow Soldering Profile For Lead-free SMT Process.



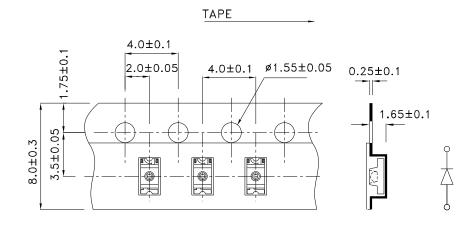
- NOTES:

  1.We recommend the reflow temperature 245°C(+/-5°C).The maximum soldering temperature should be limited to 260°C. 2.Don't cause stress to the epoxy resin while it is exposed to high temperature.
   3.Number of reflow process shall be 2 times or less.

## **Recommended Soldering Pattern** (Units: mm; Tolerance: ± 0.1)



## **Tape Specifications** (Units: mm)



SPEC NO: DSAG6404 APPROVED: WYNEC

**REV NO: V.3 CHECKED: Allen Liu**  DATE: JUL/05/2007 DRAWN: Y.L.LI

PAGE: 4 OF 4 ERP: 1203003777