

2.1x0.6mm RIGHT ANGLE SURFACE LED **LAMP**

Green

Part Number: KPA-2106ZGC



ATTENTION OBSERVE PRECAUTIONS FOR HANDLING **ELECTROSTATIC** DISCHARGE SENSITIVE **DEVICES**

Description

The Green source color devices are made with InGaN on Sapphire Light Emitting Diode.

Static electricity and surge damage the LEDS.

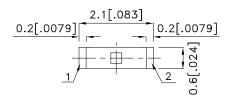
It is recommended to use a wrist band or anti-electrostatic glove when handling the LEDs.

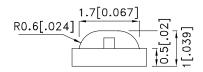
All devices, equipment and machinery must be electrically grounded.

Features

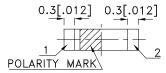
- 2.1mmX0.6mm right angle SMT LED, 1.0mm thickness.
- Low power consumption.
- Wide viewing angle.
- Ideal for backlight and indicator.
- Various colors and lens types available.
- Package: 2000pcs / reel.
- Moisture sensitivity level : level 3.
- RoHS compliant.

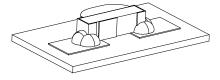
Package Dimensions











- 1. All dimensions are in millimeters (inches).
- 2.Tolerance is ±0.1(0.004") unless otherwise noted.
- 3.The specifications, characteristics and technical data described in the datasheet are subject to change without prior notice.
 4. The device has a single mounting surface. The device must be mounted according to the specifications





SPEC NO: DSAF8811 **REV NO: V.8 DATE: SEP/16/2010** PAGE: 1 OF 5 APPROVED: WYNEC CHECKED: Allen Liu DRAWN: C.H.Han ERP: 1203003795

Selection Guide

Part No.	Dice	Lens Type	lv (mcd) [2] @ 20mA		Viewing Angle [1]
		2.	Min.	Тур.	201/2
KPA-2106ZGC	Green (InGaN)	Water Clear	200	400	120°

- Notes: 1. θ 1/2 is the angle from optical centerline where the luminous intensity is 1/2 of the optical peak value. 2. Luminous intensity/ luminous Flux: +/-15%.

Electrical / Optical Characteristics at TA=25°C

Symbol	Parameter	Device	Тур.	Max.	Units	Test Conditions
λpeak	Peak Wavelength	Green	515		nm	IF=20mA
λD [1]	Dominant Wavelength	Green	525		nm	IF=20mA
Δλ1/2	Spectral Line Half-width	Green	30		nm	IF=20mA
С	Capacitance	Green	45		pF	VF=0V;f=1MHz
VF [2]	Forward Voltage	Green	3.3	4.1	V	IF=20mA
lr	Reverse Current	Green		50	uA	V _R =5V

Notes:

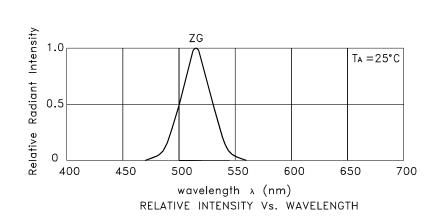
- 1.Wavelength: +/-1nm.
 2. Forward Voltage: +/-0.1V.

Absolute Maximum Ratings at TA=25°C

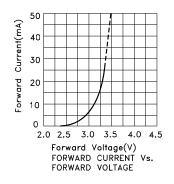
Parameter	Green	Units	
rarameter	Green	Units	
Power dissipation	102.5	mW	
DC Forward Current	25	mA	
Peak Forward Current [1]	150	mA	
Reverse Voltage	5	V	
Operating Temperature	-40°C To +85°C		
Storage Temperature	-40°C To +85°C		

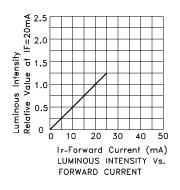
Note: 1. 1/10 Duty Cycle, 0.1ms Pulse Width.

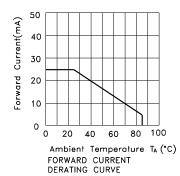
SPEC NO: DSAF8811 **REV NO: V.8** DATE: SEP/16/2010 PAGE: 2 OF 5 APPROVED: WYNEC **CHECKED: Allen Liu** DRAWN: C.H.Han ERP: 1203003795

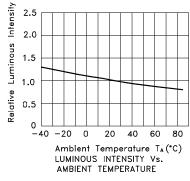


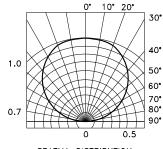
Green KPA-2106ZGC











SPATIAL DISTRIBUTION

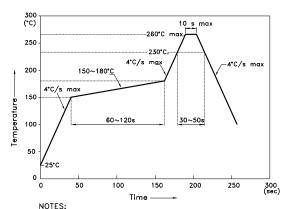
SPEC NO: DSAF8811 REV NO: V.8 DATE: SEP/16/2010 PAGE: 3 OF 5

APPROVED: WYNEC CHECKED: Allen Liu DRAWN: C.H.Han ERP: 1203003795

KPA-2106ZGC

Reflow soldering is recommended and the soldering profile is shown below. Other soldering methods are not recommended as they might cause damage to the product.

Reflow Soldering Profile For Lead-free SMT Process.



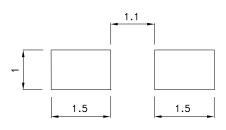
- NOTES:

 1.We recommend the reflow temperature 245°C(+/-5°C). The maximum soldering temperature should be limited to 260°C.

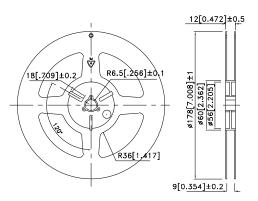
 2.Don't cause stress to the epoxy resin while it is exposed to high temperature.

 3.Number of reflow process shall be 2 times or less.

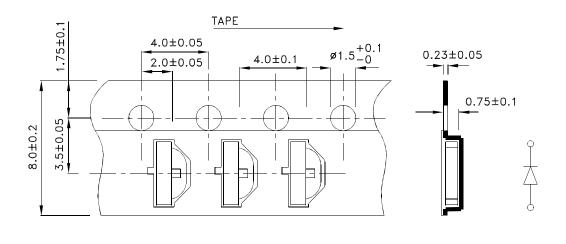
Recommended Soldering Pattern (Units: mm; Tolerance: ± 0.1)



Reel Dimension



Tape Dimensions (Units: mm)

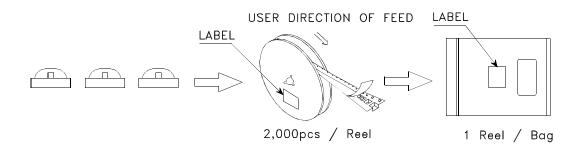


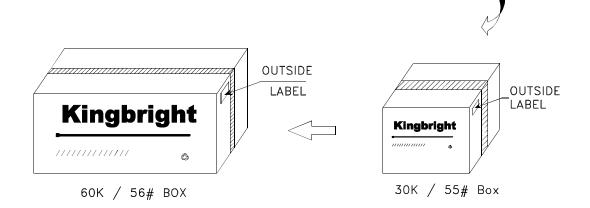
SPEC NO: DSAF8811 APPROVED: WYNEC

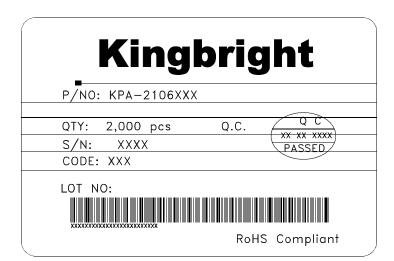
REV NO: V.8 CHECKED: Allen Liu **DATE: SEP/16/2010** DRAWN: C.H.Han

PAGE: 4 OF 5 ERP: 1203003795

PACKING & LABEL SPECIFICATIONS KPA-2106ZGC







SPEC NO: DSAF8811 APPROVED: WYNEC

REV NO: V.8 CHECKED: Allen Liu DATE: SEP/16/2010 DRAWN: C.H.Han

PAGE: 5 OF 5 ERP: 1203003795