

### 2.8X0.8mm RIGHT ANGLE SMD CHIP LED **LAMP**

Part Number: KA-2810AZGS-G Green



**ATTENTION** OBSERVE PRECAUTIONS FOR HANDLING **ELECTROSTATIC** DISCHARGE SENSITIVE

**DEVICES** 

#### **Features**

- 2.8mmX0.8mm right angle SMT LED, 1.2mm thickness.
- Low power consumption.
- Ideal for backlight and indicator.
- Various colors and lens types available.
- Package: 2000pcs / reel.
- Moisture sensitivity level : level 3.
- RoHS compliant.

### Description

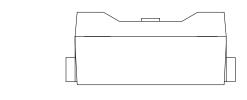
The Green source color devices are made with InGaN Light Emitting Diode.

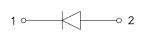
Static electricity and surge damage the LEDS.

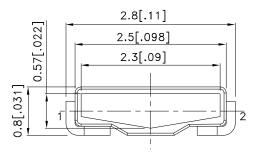
It is recommended to use a wrist band or anti-electrostatic glove when handling the LEDs.

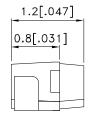
All devices, equipment and machinery must be electrically grounded.

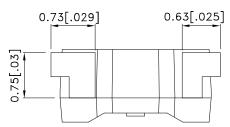
## **Package Dimensions**

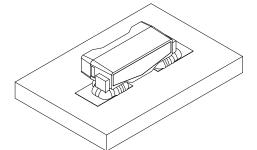












- 1. All dimensions are in millimeters (inches).
- 2. Tolerance is ±0.1(0.0039") unless otherwise noted.
- 3. The specifications, characteristics and technical data described in the datasheet are subject to change without prior notice.

  4. The device has a single mounting surface. The device must be mounted according to the specifications.





SPEC NO: DSAK5173 **REV NO: V.1** DATE: MAR/09/2010 PAGE: 1 OF 6 APPROVED: WYNEC CHECKED: Allen Liu DRAWN: F.F.Zhou ERP: 1201005947

### **Handling Precautions**

Compare to epoxy encapsulant that is hard and brittle, silicone is softer and flexible. Although its characteristic significantly reduces thermal stress, it is more susceptible to damage by external mechanical force.

As a result, special handling precautions need to be observed during assembly using silicone encapsulated LED products. Failure to comply might leads to damage and premature failure of the LED.

Do not directly touch or handle the silicone lens surface. It may damage the internal circuitry.



 SPEC NO: DSAK5173
 REV NO: V.1
 DATE: MAR/09/2010
 PAGE: 2 OF 6

 APPROVED: WYNEC
 CHECKED: Allen Liu
 DRAWN: F.F.Zhou
 ERP: 1201005947

### **Selection Guide**

Part No.	Dice	Lens Type	lv (mcd) [2] @ 20mA		Viewing Angle [1]
			Min.	Тур.	201/2
KA-2810AZGS-G	Green (InGaN)	WATER CLEAR	900	1500	110°

- 1.  $\theta$ 1/2 is the angle from optical centerline where the luminous intensity is 1/2 of the optical peak value.
- 2. Luminous intensity/ luminous Flux: +/-15%.

# Electrical / Optical Characteristics at TA=25°C

	•					
Symbol	Parameter	Device	Тур.	Max.	Units	Test Conditions
λpeak	Peak Wavelength	Green	520		nm	IF=20mA
λD [1]	Dominant Wavelength	Green	525		nm	IF=20mA
Δλ1/2	Spectral Line Half-width	Green	35		nm	IF=20mA
С	Capacitance	Green	100		pF	V <sub>F</sub> =0V;f=1MHz
VF [2]	Forward Voltage	Green	3.2	4	V	IF=20mA
lr	Reverse Current	Green		50	uA	V <sub>R</sub> =5V

### Notes:

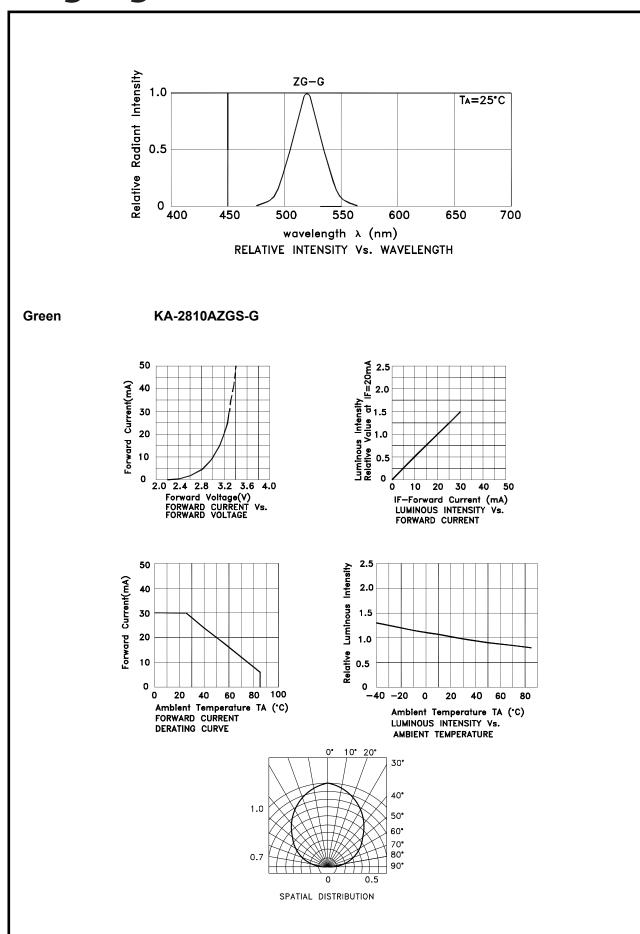
- 1.Wavelength: +/-1nm. 2. Forward Voltage: +/-0.1V.

#### Absolute Maximum Ratings at TA=25°C

Parameter	Green	Units	
Power dissipation	120	mW	
DC Forward Current	30	mA	
Peak Forward Current [1]	100	mA	
Reverse Voltage	5	V	
Operating Temperature	-40°C To +85°C		
Storage Temperature	-40°C To +85°C		

Note: 1. 1/10 Duty Cycle, 0.1ms Pulse Width.

SPEC NO: DSAK5173 **REV NO: V.1** DATE: MAR/09/2010 PAGE: 3 OF 6 APPROVED: WYNEC **CHECKED: Allen Liu** DRAWN: F.F.Zhou ERP: 1201005947



 SPEC NO: DSAK5173
 REV NO: V.1
 DATE: MAR/09/2010
 PAGE: 4 OF 6

 APPROVED: WYNEC
 CHECKED: Allen Liu
 DRAWN: F.F.Zhou
 ERP: 1201005947

#### KA-2810AZGS-G

Reflow soldering is recommended and the soldering profile is shown below. Other soldering methods are not recommended as they might cause damage to the product.

Reflow Soldering Profile For Lead-free SMT Process.



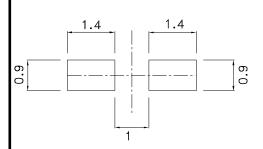
- NOTES:

  1.We recommend the reflow temperature 245°C(+/-5°C). The maximum soldering temperature should be limited to 260°C.

  2.Don't cause stress to the epoxy resin while it is exposed to high temperature.

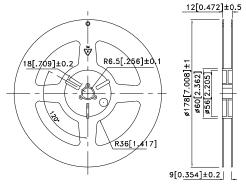
  3.Number of reflow process shall be 2 times or less.

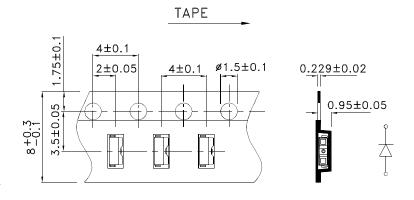
## **Recommended Soldering Pattern** (Units: mm; Tolerance: ± 0.1)



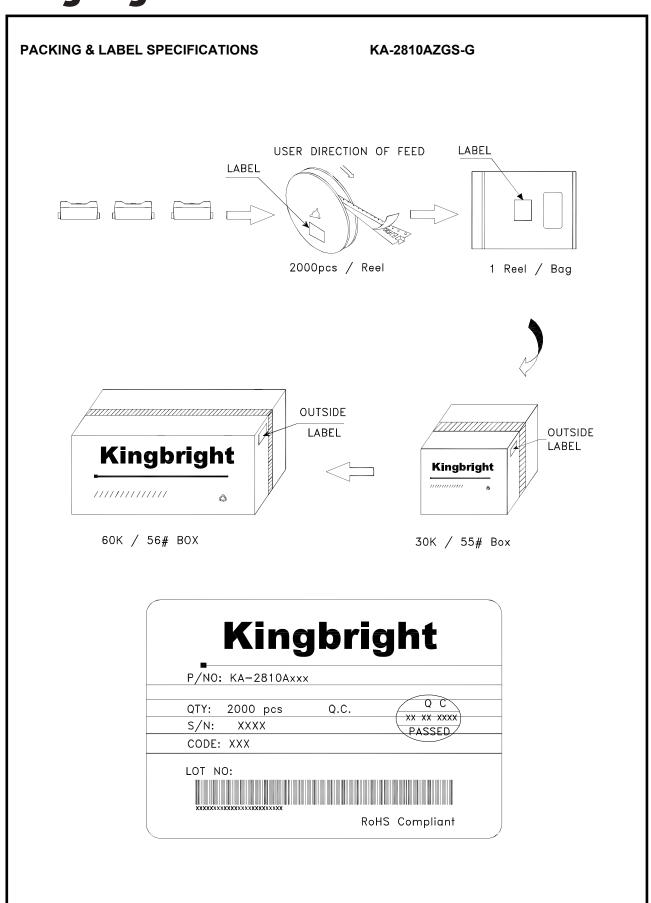
# **Tape Dimensions** (Units: mm)

### **Reel Dimension**





SPEC NO: DSAK5173 **REV NO: V.1** DATE: MAR/09/2010 PAGE: 5 OF 6 **CHECKED: Allen Liu APPROVED: WYNEC** DRAWN: F.F.Zhou ERP: 1201005947



SPEC NO: DSAK5173 APPROVED: WYNEC REV NO: V.1 CHECKED: Allen Liu DATE: MAR/09/2010 DRAWN: F.F.Zhou PAGE: 6 OF 6 ERP: 1201005947