

### SUBMINIATURE SOLID STATE LAMP

Part Number: AM2520ZGC03 Green



ATTENTION
OBSERVE PRECAUTIONS
FOR HANDLING
ELECTROSTATIC
DISCHARGE
SENSITIVE
DEVICES

#### **Features**

- Subminiature package.
- · Gull wing lead.
- Long life solid state reliability.
- Low package profile.
- Moisture sensitivity level : level 3.
- Package: 1000pcs / reel.
- RoHS compliant.

### Description

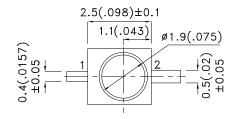
The Green source color devices are made with InGaN on Sapphire Light Emitting Diode.

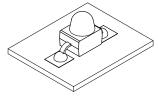
Static electricity and surge damage the LEDS.

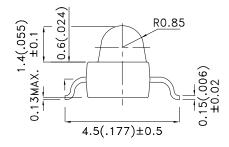
It is recommended to use a wrist band or anti-electrostatic glove when handling the LEDs.

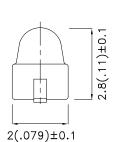
All devices, equipment and machinery must be electrically grounded.

## **Package Dimensions**









-1>+

**⊸** 2

#### Notes:

- All dimensions are in millimeters (inches).
- 2. Tolerance is  $\pm 0.25(0.01")$  unless otherwise noted.
- 3. Lead spacing is measured where the leads emerge from the package.
- 4. The specifications, characteristics and technical data described in the datasheet are subject to change without prior notice.
- 5. The device has a single mounting surface. The device must be mounted according to the specifications.

 SPEC NO: DSAH3716
 REV NO: V.6B
 DATE: MAR/15/2013
 PAGE: 1 OF 5

 APPROVED: WYNEC
 CHECKED: Allen Liu
 DRAWN: F.Cui
 ERP: 1202001192

### **Selection Guide**

Part No.	Dice	Lens Type	lv (mcd) [2] @ 20mA		Viewing Angle [1]
			Min.	Тур.	201/2
AM2520ZGC03	Green (InGaN)	Water Clear	1900	3000	20°

- θ1/2 is the angle from optical centerline where the luminous intensity is 1/2 of the optical peak value.
   Luminous intensity/ luminous Flux: +/-15%.
- 3. Luminous intensity value is traceable to the CIE127-2007 compliant national standards

# Electrical / Optical Characteristics at TA=25°C

Symbol	Parameter	Device	Тур.	Max.	Units	Test Conditions
λpeak	Peak Wavelength	Green	515		nm	IF=20mA
λD [1]	Dominant Wavelength	Green	525		nm	IF=20mA
Δλ1/2	Spectral Line Half-width	Green	30		nm	IF=20mA
С	Capacitance	Green	45		pF	VF=0V;f=1MHz
VF [2]	Forward Voltage	Green	3.3	4.1	V	IF=20mA
lr	Reverse Current	Green		50	uA	V <sub>R</sub> =5V

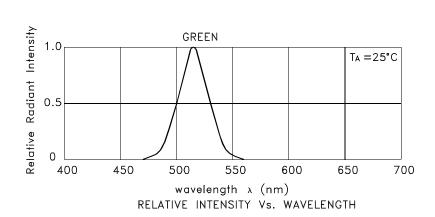
- Notes: 1.Wavelength: +/-1nm.
- 2. Forward Voltage: +/-0.1V.
- 3. Wavelength value is traceable to the CIE127-2007 compliant national standards.

## Absolute Maximum Ratings at TA=25°C

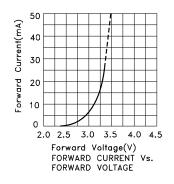
Parameter	Green		
Power dissipation	102.5	mW	
DC Forward Current	25	mA	
Peak Forward Current [1]	150	mA	
Reverse Voltage	5	V	
Operating Temperature	-40°C To +85°C		
Storage Temperature	-40°C To +85°C		

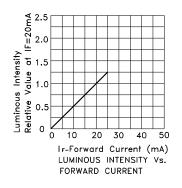
1. 1/10 Duty Cycle, 0.1ms Pulse Width.

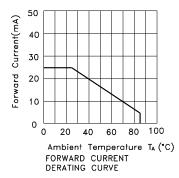
SPEC NO: DSAH3716 **REV NO: V.6B** DATE: MAR/15/2013 PAGE: 2 OF 5 APPROVED: WYNEC **CHECKED: Allen Liu** DRAWN: F.Cui ERP: 1202001192

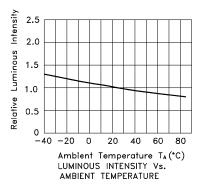


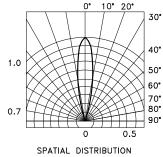
Green AM2520ZGC03











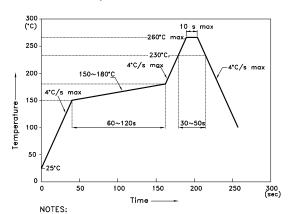
 SPEC NO: DSAH3716
 REV NO: V.6B
 DATE: MAR/15/2013
 PAGE: 3 OF 5

 APPROVED: WYNEC
 CHECKED: Allen Liu
 DRAWN: F.Cui
 ERP: 1202001192

### AM2520ZGC03

Reflow soldering is recommended and the soldering profile is shown below. Other soldering methods are not recommended as they might cause damage to the product.

Reflow Soldering Profile For Lead-free SMT Process.



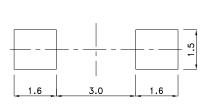
- NOTES:

  1.We recommend the reflow temperature 245°C(+/-5°C). The maximum soldering temperature should be limited to 260°C.

  2.Don't cause stress to the epoxy resin while it is exposed to high temperature.
  - to high temperature.

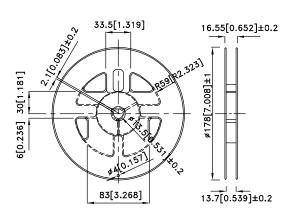
    3.Number of reflow process shall be 2 times or less.

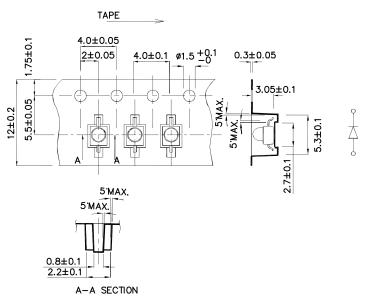
Recommended Soldering Pattern (Units: mm; Tolerance: ± 0.1)



# Tape Dimensions (Units : mm)

## **Reel Dimension**



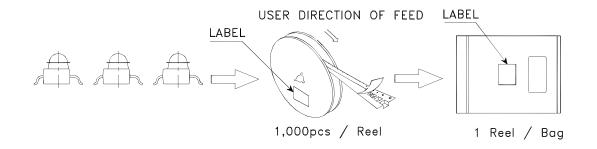


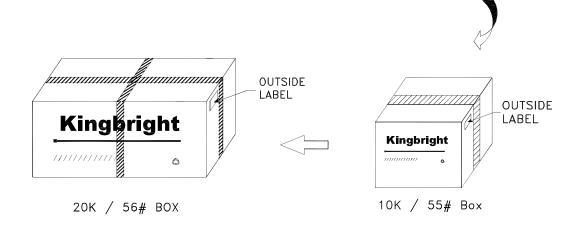
 SPEC NO: DSAH3716
 REV NO: V.6B
 DATE: MAR/15/2013
 PAGE: 4 OF 5

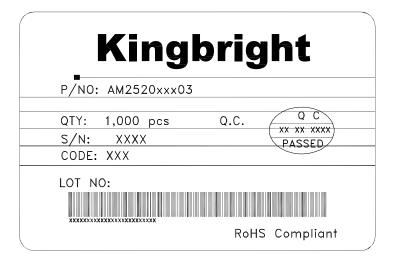
 APPROVED: WYNEC
 CHECKED: Allen Liu
 DRAWN: F.Cui
 ERP: 1202001192

### **PACKING & LABEL SPECIFICATIONS**

### AM2520ZGC03







All design applications should refer to Kingbright application notes available at <a href="http://www.KingbrightUSA.com/ApplicationNotes">http://www.KingbrightUSA.com/ApplicationNotes</a>

SPEC NO: DSAH3716 APPROVED: WYNEC REV NO: V.6B CHECKED: Allen Liu DATE: MAR/15/2013 DRAWN: F.Cui

PAGE: 5 OF 5 ERP: 1202001192