

SUBMINIATURE SOLID STATE LAMP

Part Number: AM2520YC09 Yellow

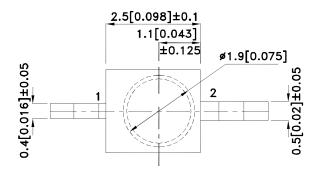
Features

- Subminiature package.
- Z-bend lead.
- Long life solid state reliability.
- Low package profile.
- Moisture sensitivity level : level 3.
- Package: 1000pcs / reel.
- RoHS compliant.

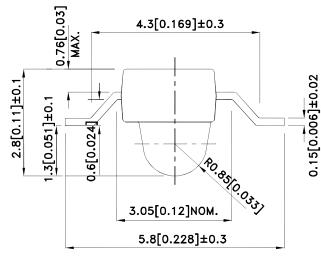
Description

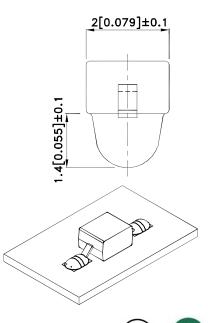
The Yellow source color devices are made with Gallium Arsenide Phosphide on Gallium Phosphide Yellow Light Emitting Diode.

Package Dimensions









- All dimensions are in millimeters (inches).
 Tolerance is ±0.25(0.01") unless otherwise noted.
- 3. Lead spacing is measured where the leads emerge from the package.
- 4. The specifications, characteristics and technical data described in the datasheet are subject to change without prior notice.
- 5. The device has a single mounting surface. The device must be mounted according to the specifications.

SPEC NO: DSAD1287 **REV NO: V.10B** DATE: MAR/02/2013 PAGE: 1 OF 5 APPROVED: WYNEC CHECKED: Allen Liu DRAWN: Y.Liu ERP: 1202000759

Selection Guide

Part No.	Dice	Lens Type	lv (mcd) [2] @ 20mA		Viewing Angle [1]
		2.	Min.	Тур.	201/2
AM2520YC09	Yellow (GaAsP/GaP)	Water Clear	20	50	20°

Notes:

- 1. θ1/2 is the angle from optical centerline where the luminous intensity is 1/2 of the optical peak value.

 2. Luminous intensity/ luminous Flux: +/-15%.
- 3. Luminous intensity value is traceable to the CIE127-2007 compliant national standards.

Electrical / Optical Characteristics at TA=25°C

Symbol	Parameter	Device	Тур.	Max.	Units	Test Conditions
λpeak	Peak Wavelength	Yellow	590		nm	IF=20mA
λD [1]	Dominant Wavelength	Yellow	588		nm	IF=20mA
Δλ1/2	Spectral Line Half-width	Yellow	35		nm	IF=20mA
С	Capacitance	Yellow	20		pF	VF=0V;f=1MHz
VF [2]	Forward Voltage	Yellow	2.1	2.5	V	IF=20mA
lR	Reverse Current	Yellow		10	uA	VR=5V

Notes:

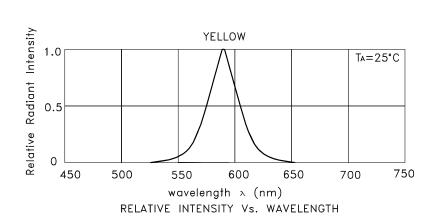
- 1.Wavelength: +/-1nm.
 2. Forward Voltage: +/-0.1V.
 3. Wavelength value is traceable to the CIE127-2007 compliant national standards.

Absolute Maximum Ratings at TA=25°C

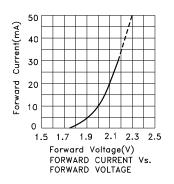
Absolute Muximum Rutings at 1A 20 0				
Parameter	Yellow	Units		
Power dissipation	75	mW		
DC Forward Current	30	mA		
Peak Forward Current [1]	140	mA		
Reverse Voltage	5	V		
Operating Temperature	-40°C To +85°C			
Storage Temperature	-40°C To +85°C			

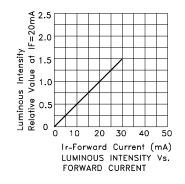
1. 1/10 Duty Cycle, 0.1ms Pulse Width.

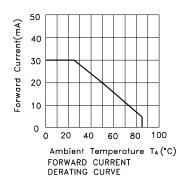
SPEC NO: DSAD1287 **REV NO: V.10B** DATE: MAR/02/2013 PAGE: 2 OF 5 APPROVED: WYNEC **CHECKED: Allen Liu** DRAWN: Y.Liu ERP: 1202000759

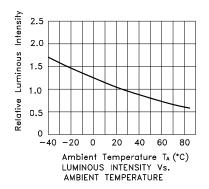


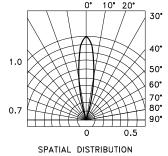
Yellow AM2520YC09











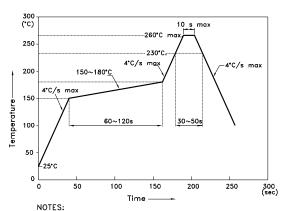
 SPEC NO: DSAD1287
 REV NO: V.10B
 DATE: MAR/02/2013
 PAGE: 3 OF 5

 APPROVED: WYNEC
 CHECKED: Allen Liu
 DRAWN: Y.Liu
 ERP: 1202000759

AM2520YC09

Reflow soldering is recommended and the soldering profile is shown below. Other soldering methods are not recommended as they might cause damage to the product.

Reflow Soldering Profile For Lead-free SMT Process.



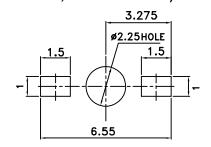
- NOTES:

 1.We recommend the reflow temperature 245°C(+/-5°C). The maximum soldering temperature should be limited to 260°C.

 2.Don't cause stress to the epoxy resin while it is exposed to high temperature.

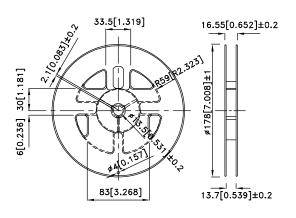
 3.Number of reflow process shall be 2 times or less.

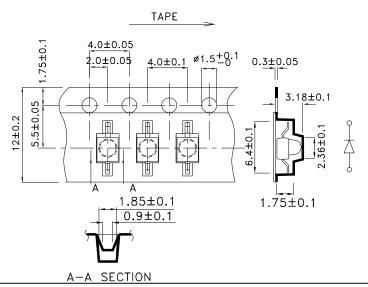
Recommended Soldering Pattern (Units: mm; Tolerance: ± 0.1)



Tape Dimensions (Units : mm)

Reel Dimension

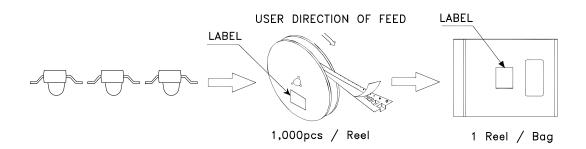




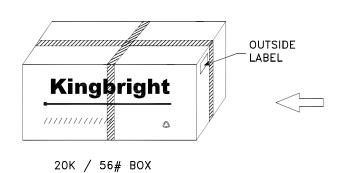
REV NO: V.10B SPEC NO: DSAD1287 DATE: MAR/02/2013 PAGE: 4 OF 5 **APPROVED: WYNEC CHECKED: Allen Liu** DRAWN: Y.Liu ERP: 1202000759

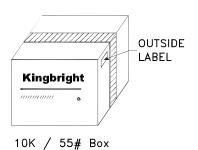
PACKING & LABEL SPECIFICATIONS

AM2520YC09









Kingbright P/NO: AM2520xxx09

QTY: 1,000 pcs Q.C.

S/N: XXXX

CODE: XXX

LOT NO:

RoHS Compliant

All design applications should refer to Kingbright application notes available at http://www.KingbrightUSA.com/ApplicationNotes

SPEC NO: DSAD1287 APPROVED: WYNEC REV NO: V.10B CHECKED: Allen Liu DATE: MAR/02/2013 DRAWN: Y.Liu PAGE: 5 OF 5 ERP: 1202000759