SUBMINIATURE SOLID STATE LAMP

Part Number: AM2520SECK03

Super Bright Orange

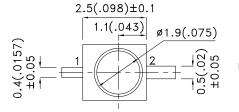
Features

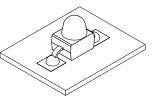
- Subminiature package.
- Gull wing lead.
- Long life solid state reliability.
- Low package profile.
- Moisture sensitivity level : level 3.
- Package : 1000pcs / reel.
- RoHS compliant.

Description

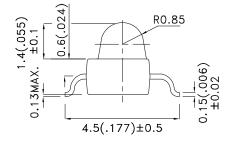
The Super Bright Orange device is made with AlGaInP (on GaAs substrate) light emitting diode chip.

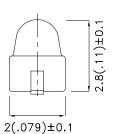
Package Dimensions





-17---- 2 10





Notes:

- All dimensions are in millimeters (inches).
 Tolerance is ±0.25(0.01") unless otherwise noted.
- 3. Lead spacing is measured where the leads emerge from the package.

4. The specifications, characteristics and technical data described in the datasheet are subject to change without prior notice.

5. The device has a single mounting surface. The device must be mounted according to the specifications.

SPEC NO: DSAA4121 **APPROVED: WYNEC**

REV NO: V.11A CHECKED: Allen Liu

DATE: MAR/02/2013 DRAWN: Y.Liu

PAGE: 1 OF 5 ERP: 1202000613



Selection Guide

Selection Guide					
Part No.	Dice	Dice Lens Type Iv (mcd) [2]		/	Viewing Angle [1]
			Min.	Тур.	201/2
AM2520SECK03	Super Pright Oronge (AlColnD)	Water Clear	1900	2700	20°
	Super Bright Orange (AlGaInP)	Water Clear	*1000	*1800	

Notes:

θ1/2 is the angle from optical centerline where the luminous intensity is 1/2 of the optical peak value.
 Luminous intensity/ luminous Flux: +/-15%.
 * Luminous intensity value is traceable to the CIE127-2007 compliant national standards.

Electrical / Optical Characteristics at TA=25°C

Symbol	Parameter	Device	Тур.	Max.	Units	Test Conditions
λpeak	Peak Wavelength	Super Bright Orange	610		nm	I⊧=20mA
λD [1]	Dominant Wavelength	Super Bright Orange	601		nm	I⊧=20mA
Δλ1/2	Spectral Line Half-width	Super Bright Orange	29		nm	I⊧=20mA
С	Capacitance	Super Bright Orange	15		pF	VF=0V;f=1MHz
Vf [2]	Forward Voltage	Super Bright Orange	2.1	2.5	V	l⊧=20mA
IR	Reverse Current	Super Bright Orange		10	uA	VR=5V

Notes:

1.Wavelength: +/-1nm. 2. Forward Voltage: +/-0.1V.

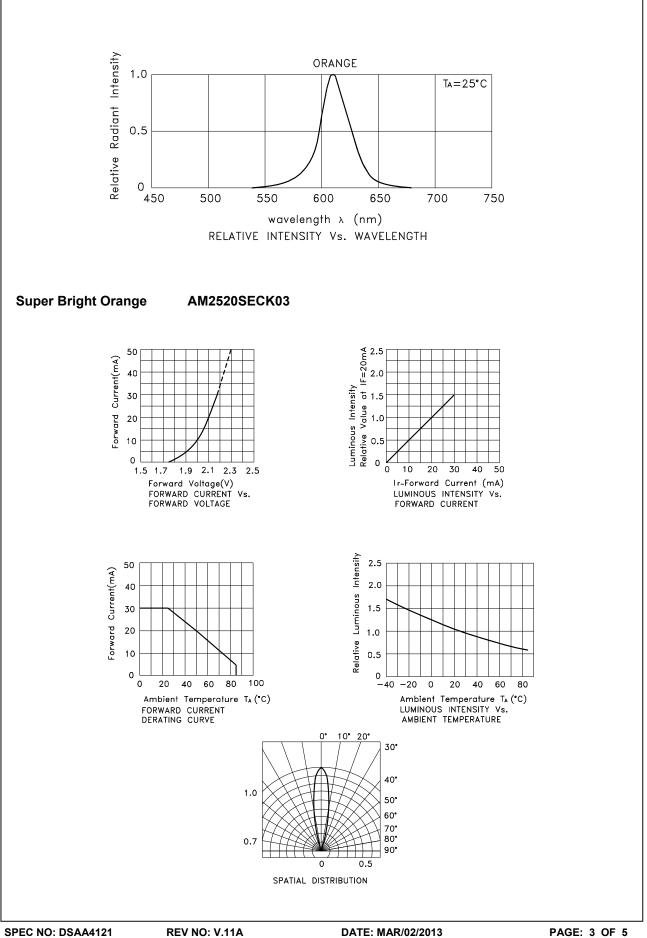
3. Wavelength value is traceable to the CIE127-2007 compliant national standards.

Absolute Maximum Ratings at TA=25°C

Parameter	Super Bright Orange	Units	
Power dissipation	75	mW	
DC Forward Current	30	mA	
Peak Forward Current [1]	195	mA	
Reverse Voltage	5	V	
Operating Temperature	-40°C To +85°C		
Storage Temperature	-40°C To +85°C		

Note:

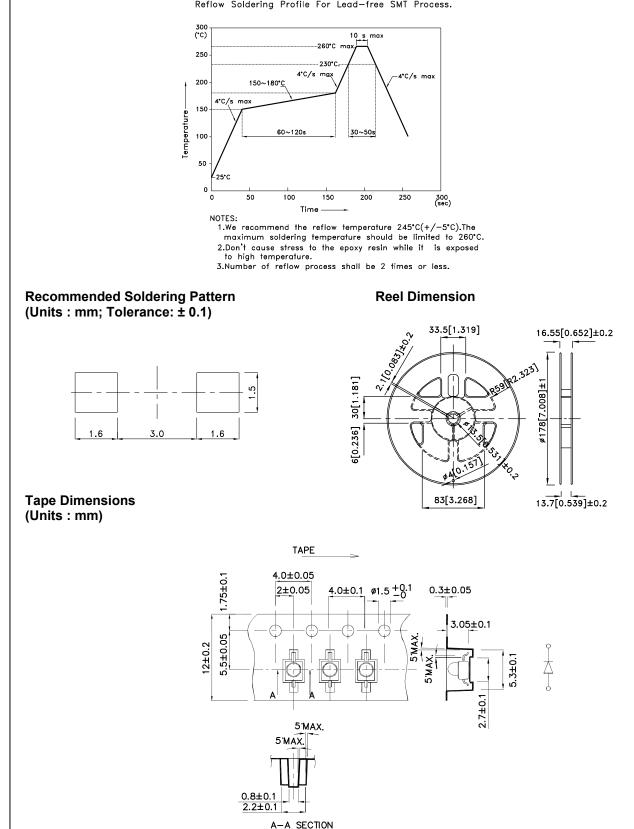
1. 1/10 Duty Cycle, 0.1ms Pulse Width.



AM2520SECK03

Reflow soldering is recommended and the soldering profile is shown below. Other soldering methods are not recommended as they might cause damage to the product.

Reflow Soldering Profile For Lead-free SMT Process.



SPEC NO: DSAA4121 **APPROVED: WYNEC**

REV NO: V.11A CHECKED: Allen Liu

DATE: MAR/02/2013 DRAWN: Y.Liu

PAGE: 4 OF 5 ERP: 1202000613

