

3.5x2.8mm SURFACE MOUNT LED LAMP

PRELIMINARY SPEC



ATTENTION OBSERVE PRECAUTIONS FOR HANDLING **ELECTROSTATIC** DISCHARGE SENSITIVE

DEVICES

Part Number: AAA3528SURKVGAPBA

Hyper Red Green Blue

Features

- Suitable for all SMT assembly and solder process.
- Available on tape and reel.
- Package: 1500pcs / reel.
- Moisture sensitivity level : level 4.
- RoHS compliant.

Description

The Hyper Red source color devices are made with InGaAIP on GaAs substrate Light Emitting Diode.

The Green source color devices are made with InGaN on G-SiC Light Emitting Diode.

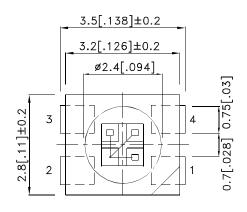
The Blue source color devices are made with InGaN on SiC Light Emitting Diode.

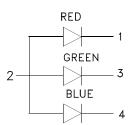
Static electricity and surge damage the LEDS.

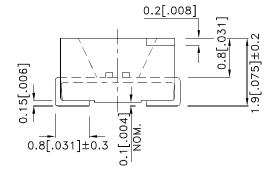
It is recommended to use a wrist band or anti-electrostatic glove when handling the LEDs.

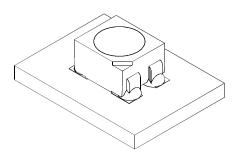
All devices, equipment and machinery must be electrically grounded.

Package Dimensions









- 1. All dimensions are in millimeters (inches).
- 2. Tolerance is ±0.25(0.01") unless otherwise noted.
- 3. Specifications are subjected to change without notice.4. The device has a single mounting surface. The device must be mounted according to the specifications.





PAGE: 1 OF 7 SPEC NO: DSAG5696 **REV NO: V.3 DATE: JAN/06/2009** APPROVED: WYNEC **CHECKED: Allen Liu** DRAWN: Y.F.Lu ERP: 1201003991

Selection Guide

Part No.	Dice	Lens Type	lv (mcd) [2] @ 20mA		Viewing Angle [1]
			Min.	Тур.	201/2
AAA3528SURKVGAPBA	Hyper Red (InGaAIP)		70	200	120°
	Green (InGaN)	WATER CLEAR	70	200	
	Blue (InGaN)		36	70	

Notes:

- 1. θ1/2 is the angle from optical centerline where the luminous intensity is 1/2 the optical centerline value. 2. Luminous intensity/ luminous Flux: +/-15%.

Electrical / Optical Characteristics at TA=25°C

Symbol	Parameter	Device	Тур.	Max.	Units	Test Conditions
λpeak	Peak Wavelength	Hyper Red Green Blue	650 520 468		nm	IF=20mA
λD [1]	Dominant Wavelength	Hyper Red Green Blue	635 525 470		nm	IF=20mA
Δλ1/2	Spectral Line Half-width	Hyper Red Green Blue	28 35 21		nm	IF=20mA
С	Capacitance	Hyper Red Green Blue	35 100 100		pF	VF=0V;f=1MHz
VF [2]	Forward Voltage	Hyper Red Green Blue	1.95 3.2 3.2	2.5 4 4	V	IF=20mA
lR	Reverse Current	Hyper Red Green Blue		10 10 10	uA	VR=5V

Notes:

- 1.Wavelength: +/-1nm. 2. Forward Voltage: +/-0.1V.

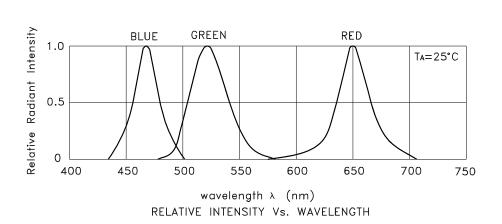
Absolute Maximum Ratings at TA=25°C

Parameter	Hyper Red	Green	Blue	Units		
Power dissipation	75	120	120	mW		
DC Forward Current	30	30	30	mA		
Peak Forward Current [1]	185	100	100	mA		
Reverse Voltage	5					
Operating Temperature	-40°C To +85°C					
Storage Temperature	-40°C To +85°C					

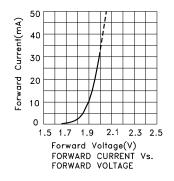
Notes:

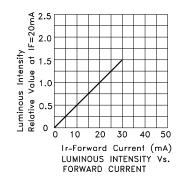
1. 1/10 Duty Cycle, 0.1ms Pulse Width.

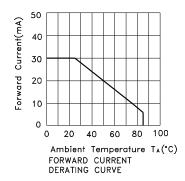
SPEC NO: DSAG5696 **REV NO: V.3** DATE: JAN/06/2009 PAGE: 2 OF 7 APPROVED: WYNEC **CHECKED: Allen Liu** DRAWN: Y.F.Lu ERP: 1201003991

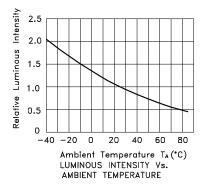


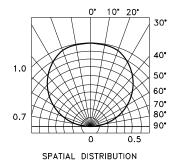
AAA3528SURKVGAPBA Hyper Red







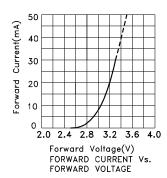


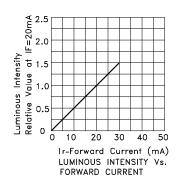


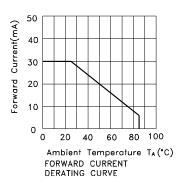
 SPEC NO: DSAG5696
 REV NO: V.3
 DATE: JAN/06/2009
 PAGE: 3 OF 7

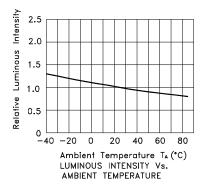
 APPROVED: WYNEC
 CHECKED: Allen Liu
 DRAWN: Y.F.Lu
 ERP: 1201003991

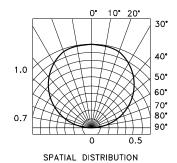
Green





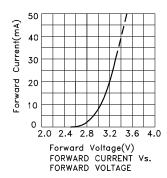


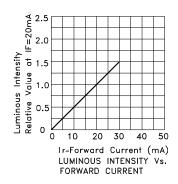


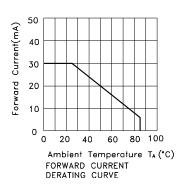


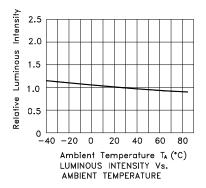
SPEC NO: DSAG5696 APPROVED: WYNEC REV NO: V.3 CHECKED: Allen Liu DATE: JAN/06/2009 DRAWN: Y.F.Lu PAGE: 4 OF 7 ERP: 1201003991

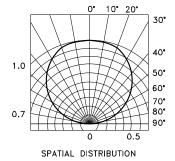
Blue











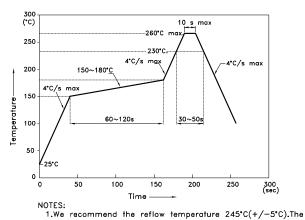
 SPEC NO: DSAG5696
 REV NO: V.3
 DATE: JAN/06/2009
 PAGE: 5 OF 7

 APPROVED: WYNEC
 CHECKED: Allen Liu
 DRAWN: Y.F.Lu
 ERP: 1201003991

AAA3528SURKVGAPBA

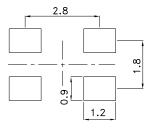
Reflow soldering is recommended and the soldering profile is shown below. Other soldering methods are not recommended as they might cause damage to the product.

Reflow Soldering Profile For Lead-free SMT Process.

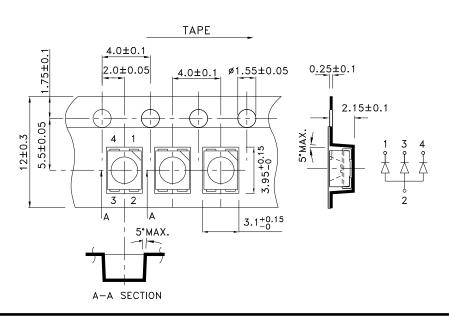


1.We recommend the reflow temperature 245°C(+/-5°C).The maximum soldering temperature should be limited to 260°C.
 2.Don't cause stress to the epoxy resin while it is exposed to high temperature.
 3.Number of reflow process shall be 2 times or less.

Recommended Soldering Pattern (Units: mm; Tolerance: ± 0.1)



Tape Specifications (Units: mm)



SPEC NO: DSAG5696 APPROVED: WYNEC REV NO: V.3 CHECKED: Allen Liu DATE: JAN/06/2009 DRAWN: Y.F.Lu PAGE: 6 OF 7 ERP: 1201003991

30K / 56# BOX

PACKING & LABEL SPECIFICATIONS USER DIRECTION OF FEED LABEL 1,500pcs / Reel 1 Reel / Bag OUTSIDE LABEL Kingbright Kingbright Wingbright Wingbright



SPEC NO: DSAG5696 APPROVED: WYNEC REV NO: V.3 CHECKED: Allen Liu DATE: JAN/06/2009 DRAWN: Y.F.Lu

15K / 55# Box

PAGE: 7 OF 7 ERP: 1201003991