

DATASHEET

1.6mm Round Subminiature Reverse Package Phototransistor PT26-21C/TR8



Features

- Fast response time
- High photo sensitivity
- Small junction capacitance
- Pb free
- The product itself will remain within RoHS compliant version.

Descriptions

• PT26-21C/TR8 is a phototransistor in miniature SMD package which is molded in a water clear with spherical top view lens. The device is Spectrally matched to visible and infrared emitting diode.

Applications

- Miniature switch
- Counters and sorter
- Position sensor
- Infrared applied system
- Encoder

Revision

: 3

Device Selection Guide

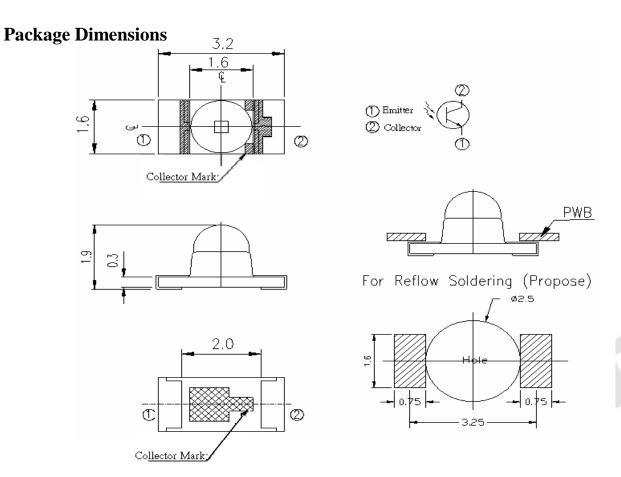
Part Category	Chip Material	Lens Color	
PT	Silicon	Water Clear	

Release Date: 2013-07-05 13:46:34.0

www.everlight.com

LifecyclePhase: Expired Period: Forever Expired Period: Forever





Notes: 1.All dimensions are in millimeters

2. Tolerances unless dimensions ± 0.1 mm

Absolute Maximum Ratings (Ta=25)

Parameter	Symbol Rating		Units	
Collector-Emitter Voltage	V_{CEO}	30	V	
Emitter-Collector-Voltage	V _{ECO}	5	V	
Collector Current	I _C 20		mA	
Operating Temperature	Topr	-25 ~ +85		
Storage Temperature	T_{stg}	-40 ~ +85		
Soldering Temperature *1	T_{sol}	260		
Power Dissipation at(or below) 25 Free Air Temperature	P_d	75	mW	

Notes: *1:Soldering time 5 seconds.

2

Copyright © 2013, Everlight All Rights Reserved. Release Date :6/24/2013 Issue No:DPT-0000247 Rev 3 WWW.everlight.com

Revision : 3 Release Date:2013-07-05 13:46:34.0

LifecyclePhase: Approved Expired Period: Forever



Electro-Optical Characteristics (Ta=25)

Parameter	Symbol	Condition	Min	Тур	Max	Unit
Rang Of Spectral Bandwidth	$\lambda_{0.5}$		400		1100	nm
Wavelength Of Peak Sensitivity	$\lambda_{ m P}$			940		nm
Collector-Emitter Breakdown Voltage	BV _{CEO}	$I_C=100\mu A$ $Ee=0mW/cm^2$	30			V
Emitter-Collector Breakdown Voltage	BV _{ECO}	$I_E=100\mu A$ $Ee=0mW/cm^2$	5			V
Collector-Emitter Saturation Voltage	V _{CE(sat)}	I _C =2mA Ee=1mW/cm ²			0.4	V
Collector Dark Current	I_{CEO}	V_{CE} =20V Ee=0mW/cm ²			100	nA
On State Collector Current	I _{C(ON)}	$V_{CE}=5V$ Ee=1mW/cm ²	0.3	2.6		mA

3

Revision

: 3

www.everlight.com

Release Date:2013-07-05 13:46:34.0

LifecyclePhase: Expired Period: Forever Expired Period: Forever



Typical Electro-Optical Characteristics Curves

Fig.1 Spectral Sensitivity

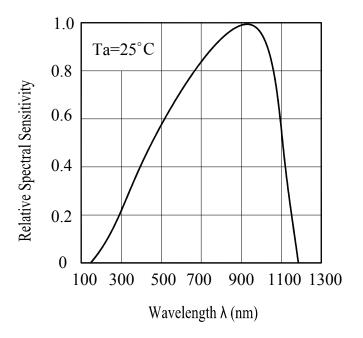


Fig.2 Collector Current vs. Irradiance

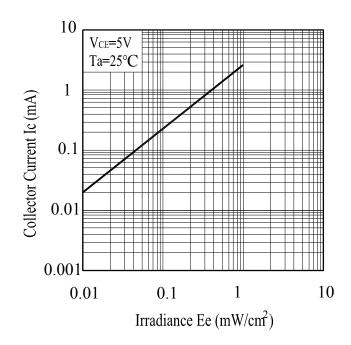
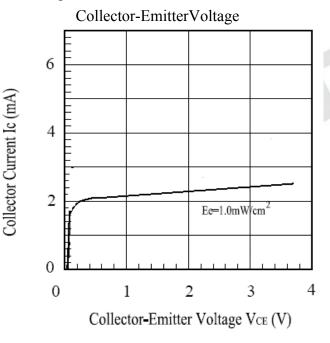


Fig.3 Collector Current vs.



Revision

: 3

Copyright © 2013, Everlight All Rights Reserved. Release Date :6/24/2013 Issue No:DPT-0000247 Rev

www.everlight.com

LifecyclePhase: 正式發行 Approved **Expired Period: Forever**

Release Date: 2013-07-05 13:46:34.0

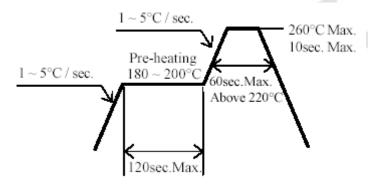


Precautions For Use

1. Over-current-proof

Customer must apply resistors for protection, otherwise slight voltage shift will cause big current change (Burn out will happen).

- 2. Storage
 - 2.1 Do not open moisture proof bag before the products are ready to use.
 - 2.2 Before opening the package, the LEDs should be kept at 30 or less and 90%RH or less.
 - 2.3 The LEDs should be used within a year.
 - 2.4 After opening the package, the LEDs should be kept at 30 or less and 60%RH or less.
 - 2.5 The LEDs should be used within 168 hours (7 days) after opening the package.
 - 2.6 If the moisture absorbent material (silica gel) has faded away or the LEDs have exceeded the storage time, baking treatment should be performed using the following conditions. for 24 hours. Baking treatment: 60±5
- 3. Soldering Condition
- 3.1 Pb-free solder temperature profile



- 3.2 Reflow soldering should not be done more than two times.
- 3.3 When soldering, do not put stress on the LEDs during heating.

3.4 After soldering, do not warp the circuit board.

5

Revision

www.everlight.com

: 3 LifecyclePhase:

Expired Period: Forever

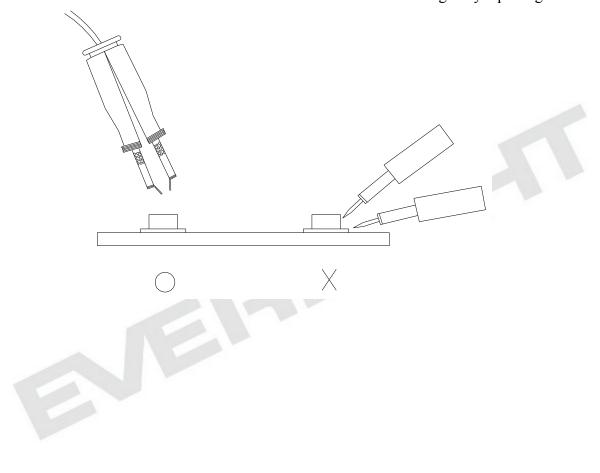


4. Soldering Iron

Each terminal is to go to the tip of soldering iron temperature less than 350 for 3 seconds within once in less than the soldering iron capacity 25W. Leave two seconds and more intervals, and do soldering of each terminal. Be careful because the damage of the product is often started at the time of the hand solder.

5.Repairing

Repair should not be done after the LEDs have been soldered. When repairing is unavoidable, a double-head soldering iron should be used (as below figure). It should be confirmed beforehand whether the characteristics of the LEDs will or will not be damaged by repairing.



6

www.everlight.com

Revision : 3

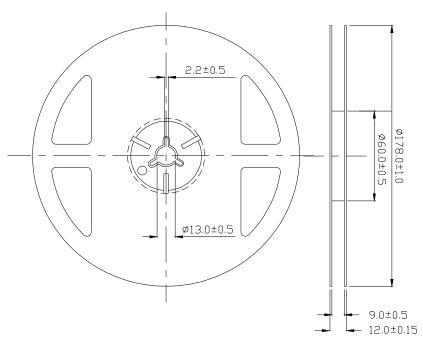
Release Date:2013-07-05 13:46:34.0

Life availables as: 正式發行

LifecyclePhase: Approved Expired Period: Forever

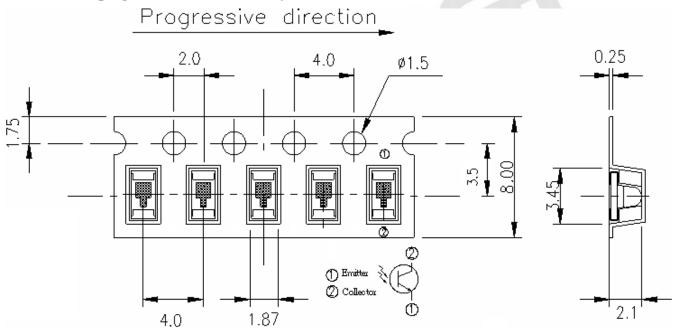


Package Dimensions



Note: The tolerances unless mentioned are ±0.1, unit=mm.

Carrier Taping Dimensions: (Quantity: 1500PCS/Reel)



Note: The tolerances unless mentioned are ±0.1, unit=mm.

7

www.everlight.com

Revision : 3 LifecyclePhase: Approx

Expired Period: Forever

Release Date: 2013-07-05 13:46:34.0



Label Form Specification



CPN: Customer's Production Number

P/N : Production Number QTY: Packing Quantity

CAT: Ranks

HUE: Peak Wavelength

REF: Reference

LOT No: Lot Number

Notes

- 1. Above specification may be changed without notice. EVERLIGHT will reserve authority on material change for above specification.
- 2. When using this product, please observe the absolute maximum ratings and the instructions for using outlined in these specification sheets. EVERLIGHT assumes no responsibility for any damage resulting from use of the product which does not comply with the absolute maximum ratings and the instructions included in these specification sheets.
- 3. These specification sheets include materials protected under copyright of EVERLIGHT corporation. Please don't reproduce or cause anyone to reproduce them without EVERLIGHT's consent.

EVERLIGHT ELECTRONICS CO., LTD.

Office: No. 6-8, Zhonghua Rd., Shulin Dist.,

New Taipei City 23860, Taiwan

Tel: 886-2-2685-6688 Fax: 886-2685-2699, 6897 http://www.everlight.com

Copyright © 2013, Everlight All Rights Reserved. Release Date :6/24/2013 Issue No:DPT-0000247 Rev

www.everlight.com

Revision : 3 LifecyclePhase: Approved

8

Expired Period: Forever

Release Date: 2013-07-05 13:46:34.0