# EVERLIGHT EVERLIGHT ELECTRONICS CO., LTD.

# **Technical Data Sheet**

# **Reverse Package Chip LED with Inner Lens**

#### Features

- Package in 8mm tape on 7" diameter reel.
- Compatible with automatic placement equipment.
- Compatible with infrared and vapor phase reflow solder process.
- Mono-color type.
- Pb-free.
- The product itself will remain within RoHS compliant version.

#### Descriptions

- The 25-21 SMD Taping is much smaller than lead frame type components, thus enable smaller board size, higher packing density, reduced storage space and finally smaller equipment to be obtained.
- Besides, lightweight makes them ideal for miniature applications. etc.

#### Applications

- Backlighting in dashboard and switch.
- Telecommunication: indicator and backlighting in telephone and fax.
- Flat backlight for LCD, switch and symbol.
- General use.

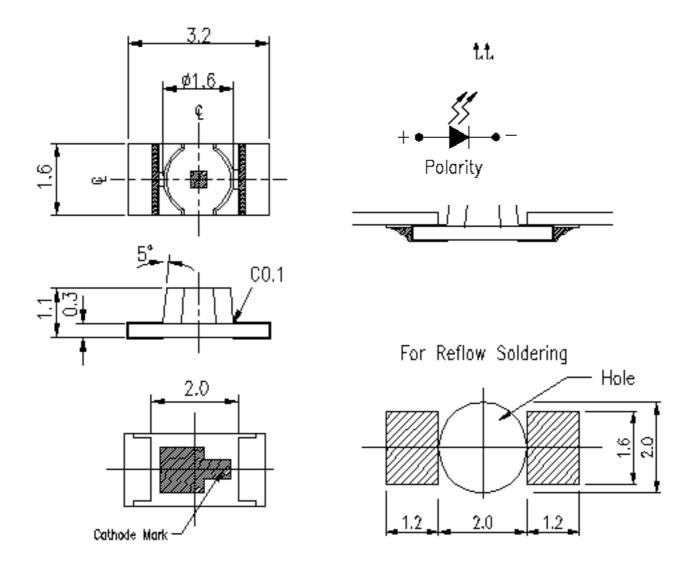
# **Device Selection Guide**

Part No.	Chip	Emitted Color	Resin Color	
	Material	Ellitted Color		
25-21/BHC-AN1P2/2A	InGaN	Blue	Water Clear	



25-21/BHC-AN1P2/2A

# **Package Outline Dimensions**



**Note:** The tolerances unless mentioned is  $\pm 0.1$  mm ,Unit = mm

http://www.everlight.com Prepared date: 12-Apr-2008 Rev 2Page: 2 of 10Prepared by:HAO guijun

25-21/BHC-AN1P2/2A

EVERLIGHT ELECTRONICS CO.,LTD.

# 25-21/BHC-AN1P2/2A

#### Absolute Maximum Ratings (Ta=25°C)

EVERLIGHT

Parameter	Symbol	Rating	Unit		
Reverse Voltage	V <sub>R</sub>	5	V		
Forward Current	$I_{\rm F}$	25	mA		
Peak Forward Current	$I_{FP}$	100	mA		
(Duty 1/10 @1KHz)	-1.1				
Power Dissipation	P <sub>d</sub>	95	mW		
Electrostatic Discharge(HBM)	ESD	150	V		
Operating Temperature	T <sub>opr</sub>	-40 ~ +85	°C		
Storage Temperature	T <sub>stg</sub>	-40 ~ +90	°C		
		Reflow Soldering : 260 $^{\circ}$ C for 10 sec.			
Soldering Temperature	$T_{sol}$	Hand Soldering : 350 $^{\circ}$ C for 3 sec.			

### Electro-Optical Characteristics (Ta=25°C)

Parameter	Symbol	Min.	Тур.	Max.	Unit	Condition	
Luminous Intensity	$I_{\rm v}$	28.5		72.0	mcd		
Viewing Angle	2 heta 1/2		60		deg		
Peak Wavelength	λp		470		nm		
Dominant Wavelength	$\lambda_{d}$	464.5		476.5	nm	I <sub>F</sub> =20mA	
Spectrum Radiation Bandwidth	$ riangle \lambda$		35		nm		
Forward Voltage	$V_{\rm F}$	2.7	3.3	3.7	V		
Reverse Current	I <sub>R</sub>			50	$\mu A$	V <sub>R</sub> =5V	

#### Notes:

#### 1.Tolerance of Luminous Intensity ±11% 2.Tolerance of Dominant Wavelength ±1nm

EVERLIGHT ELECTRONICS CO.,LTD.

# 25-21/BHC-AN1P2/2A

# **Bin Range Of Dom. Wavelength**

EVERLIGHT

Group	Bin	Min	Max	Unit	Condition
A	A9	464.5	467.5		I <sub>F</sub> =20mA
	A10	467.5	470.5	nm	
	A11	470.5	473.5		
	A12	473.5	476.5		

#### **Bin Range Of Luminous Intensity**

Bin	Min	Max	Unit	Condition	
N1	28.5	36.0			
N2	36.0	45.0	mcd	I <sub>F</sub> =20mA	
P1	45.0	57.0			
P2	57.0	72.0			

#### Notes:

1.Tolerance of Luminous Intensity ±11%

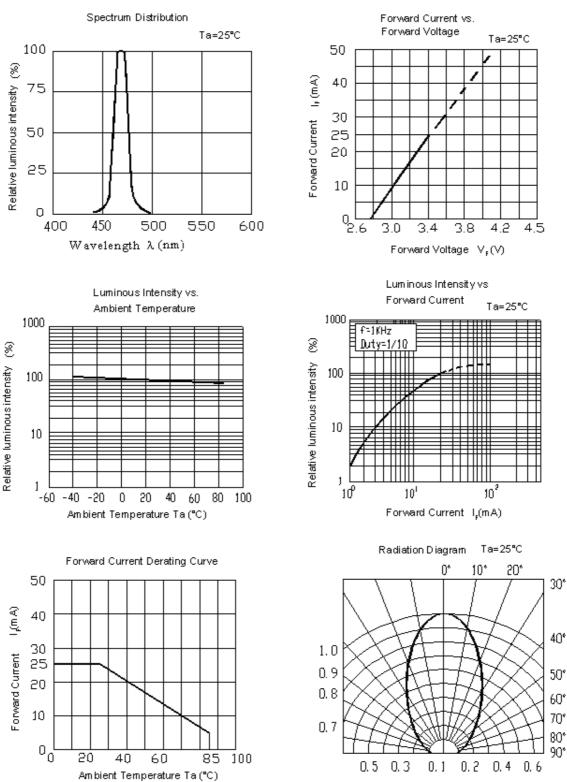
2.Tolerance of Dominant Wavelength ±1nm

EVERLIGHT ELECTRONICS CO., LTD.

## 25-21/BHC-AN1P2/2A

#### **Typical Electro-Optical Characteristics Curves**

EVERLIGHT



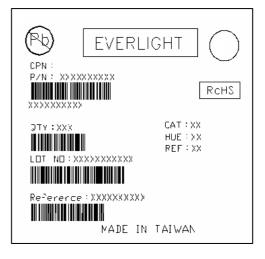
Everlight Electronics Co., Ltd. Device No:SZDSE-251-B06 http://www.everlight.com Prepared date: 12-Apr-2008 Rev 2 Page: 5 of 10 Prepared by:HAO guijun

# EVERLIGHT EVERLIGHT ELECTRONICS CO., LTD.

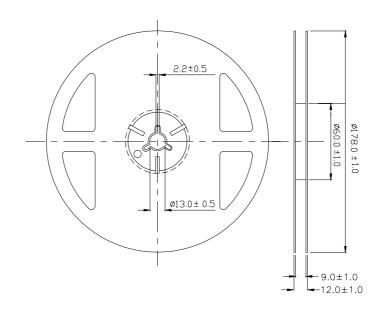
# 25-21/BHC-AN1P2/2A

#### Label explanation

- **CAT: Luminous Intensity Rank**
- HUE: Dom. Wavelength Rank
- **REF: Forward Voltage Rank**



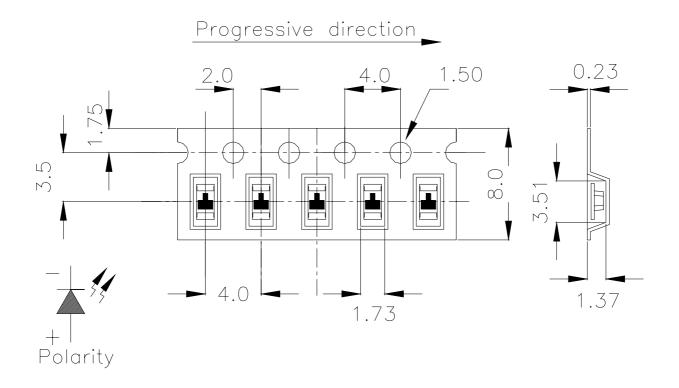
#### **Reel Dimensions**



**Note:** Tolerances Unless Dimension  $\pm 0.1$  mm ,Unit = mm

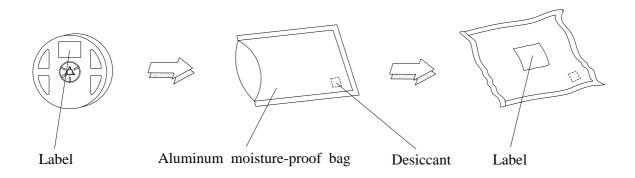
http://www.everlight.com Prepared date: 12-Apr-2008

# Carrier Tape Dimensions: Loaded quantity 2000 PCS per reel



**Note:** The tolerances unless mentioned is  $\pm 0.1$ mm, Unit = mm

# **Moisture Resistant Packaging**



# **Reliability Test Items And Conditions**

The reliability of products shall be satisfied with items listed below. Confidence level : 90% LTPD : 10%

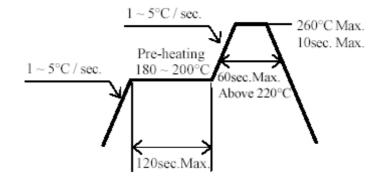
No.	Items	Test Condition	Test Hours/Cycles	Sample Size	Ac/Re
1	Reflow Soldering	Temp. : 260°C±5°C 5sec.	6 Min.	22 PCS.	0/1
2	Temperature Cycle	H : +100°C 15min ∫ 5 min L : -40°C 15min	300 Cycles	22 PCS.	0/1
3	Thermal Shock	H: +100°C 5min $\int 10 \sec$ L: -10°C 5min	300 Cycles	22 PCS.	0/1
4	High Temperature Storage	Temp. : 100°C	1000 Hrs.	22 PCS.	0/1
5	Low Temperature Storage	<b>Temp.</b> : -40°℃	1000 Hrs.	22 PCS.	0/1
6	DC Operating Life	IF = 20  mA	1000 Hrs.	22 PCS.	0/1
7	High Temperature / High Humidity	85°C/85% RH	1000 Hrs.	22 PCS.	0/1

#### **Precautions For Use**

1. Over-current-proof

Customer must apply resistors for protection, otherwise slight voltage shift will cause big current change ( Burn out will happen ).

- 2. Storage
- 2.1 Do not open moisture proof bag before the products are ready to use.
- 2.2 Before opening the package: The LEDs should be kept at  $30^{\circ}$ C or less and 90% RH or less.
- 2.3 After opening the package: The LED's floor life is 1 year under 30℃ or less and 60% RH or less. If unused LEDs remain, it should be stored in moisture proof packages.
- 2.4 If the moisture absorbent material (silica gel) has faded away or the LEDs have exceeded the storage time, baking treatment should be performed using the following conditions.
  Baking treatment : 60±5°C for 24 hours.
- 3. Soldering Condition
- 3.1 Pb-free solder temperature profile



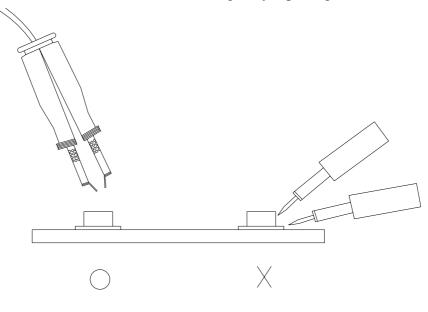
- 3.2 Reflow soldering should not be done more than two times.
- 3.3 When soldering, do not put stress on the LEDs during heating.
- 3.4 After soldering, do not warp the circuit board.

#### 4. Soldering Iron

Each terminal is to go to the tip of soldering iron temperature less than  $350^{\circ}$ C for 3 seconds within once in less than the soldering iron capacity 25W. Leave two seconds and more intervals, and do soldering of each terminal. Be careful because the damage of the product is often started at the time of the hand solder.

#### 5.Repairing

Repair should not be done after the LEDs have been soldered. When repairing is unavoidable, a double-head soldering iron should be used (as below figure). It should be confirmed beforehand whether the characteristics of the LEDs will or will not be damaged by repairing.



**EVERLIGHT ELECTRONICS CO., LTD.** Office: No 25, Lane 76, Sec 3, Chung Yang Rd, Tucheng, Taipei 236, Taiwan, R.O.C

*Tel:* 886-2-2267-2000, 2267-9936 *Fax:* 886-2267-6244, 2267-6189, 2267-6306 *http://www.everlight.com* 

Everlight Electronics Co., Ltd. Device No:SZDSE-251-B06 http://www.everlight.com Prepared date: 12-Apr-2008 Rev 2Page: 10 of 10Prepared by:HAO guijun