EVERLIGHT

# EVERLIGHT ELECTRONICS CO., LTD.

## **Technical Data Sheet(Preliminary)**

# Side View Red SMD LEDs

## 57-21UYC/S530-XX/TR8

### Features

- Fluorescence Type
- High Luminous Intensity
- High Efficiency
- Pb-free.
- The product itself will remain with RoHS compliant version

### Descriptions

The 57-21 series is available in soft orange, green, blue and yellow. Due to the package design, the LED has wide viewing angle and optimized light coupling by inter reflector. This feature makes ideal for light pipe application. The low current requirement makes this device ideal for portable equipment or any other application where power is at a premium.



### Applications

- OA Equipment
- Backlighting of Full Color LCD
- Automotive Equipment
- Replacement of Conventional Light Bulbs and Fluorescent Lamps

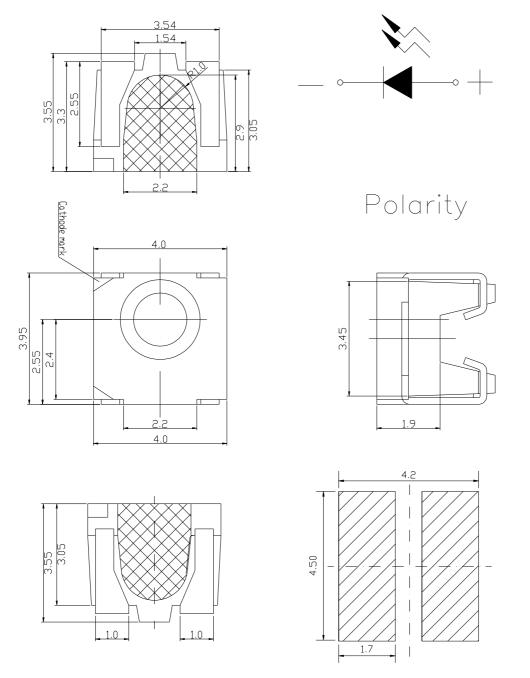
### **Device Selection Guide**

	Chip	
Material	Emitted Color	Lens Color
AlGaInP	Brilliant Yellow	Water Clear

Everlight Electronics Co., Ltd. Device No. : http://www.everlight.com Date:07-Apr-2006



### **Package Dimensions**



Recommended soldering pad design

#### **Note:** The tolerances unless mentioned is $\pm 0.1$ mm ,Unit = mm

Everlight Electronics Co., Ltd. Device No. : http://www.everlight.com Date:07-Apr-2006 Rev. 1 Page: 2 of 10 Prepared by:Rita Shen

Absolute Maximum Ratings (Ta=25°C)					
Parameter	Symbol	Rating	Unit		
Reverse Voltage	Vr	5	V		
Forward Current	IF	25	mA		
Operating Temperature	Topr	-40 ~ +85	°C		
Storage Temperature	Tstg	-40 ~ +100	°C		
Electrostatic Discharge(HBM)	ESD	2000	V		
Power Dissipation	Pd	60	mW		
Peak Forward Current (Duty 1/10 @1KHz)	IFP	60	mA		
Soldering Temperature	Tsol	Reflow Soldering : 260 °C for 10 sec. Hand Soldering : 350 °C for 3 sec.			

Everlight Electronics Co., Ltd. Device No. : http://www.everlight.com Date:07-Apr-2006 Rev. 1 Page: 3 of 10 Prepared by:Rita Shen



### Electro-Optical Characteristics (Ta=25°C)

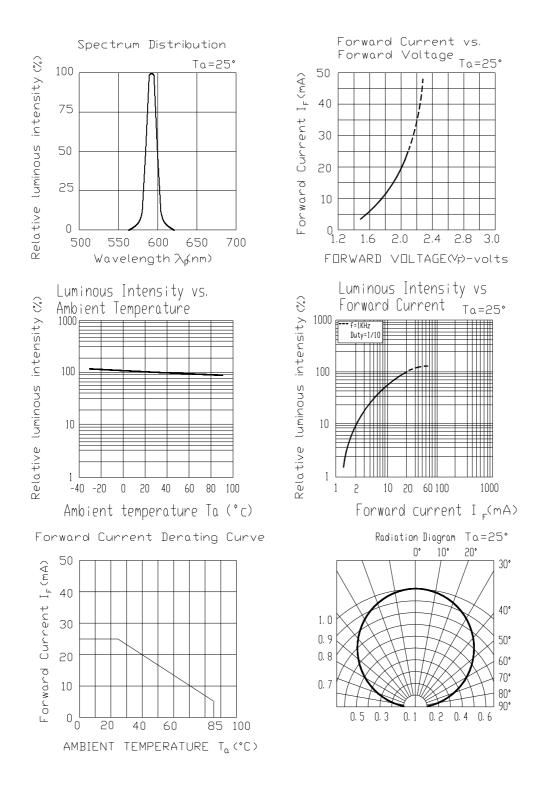
Parameter	Symbol	*Chip Rank	Min.	Тур.	Max.	Unit	Condition	
Luminous Intensity	Iv	A3	50	83			IF=20mA	
		A4	63	95		mcd		
		A5	80	123				
		A6	100	154				
Viewing Angle	2 <i>θ</i> 1/2			120		deg	IF=20mA	
Peak Wavelength	λp			591		nm	IF=20mA	
Dominant Wavelength	λd			589		nm	IF=20mA	
Spectrum Radiation Bandwidth	Δλ			20		nm	IF=20mA	
Forward Voltage	VF		1.7	2.0	2.4	V	IF=20mA	
Reverse Current	Ir				10	$\mu$ A	VR=5V	

# \*57-21UYC/S530-XX/TR8



Everlight Electronics Co., Ltd. Device No. : http://www.everlight.com Date:07-Apr-2006 Rev. 1 Page: 4 of 10 Prepared by:Rita Shen

### **Typical Electro-Optical Characteristics Curves**



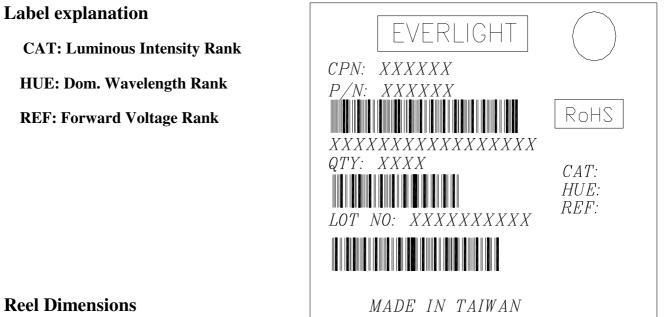
Everlight Electronics Co., Ltd. Device No. :

http://www.everlight.com Date:07-Apr-2006 Rev. 1 Page: 5 of 10 Prepared by:Rita Shen

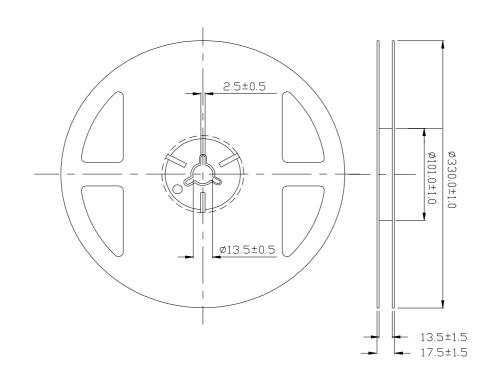


# EVERLIGHT ELECTRONICS CO., LTD.

## 57-21UYC/S530-XX/TR8



#### **Reel Dimensions**



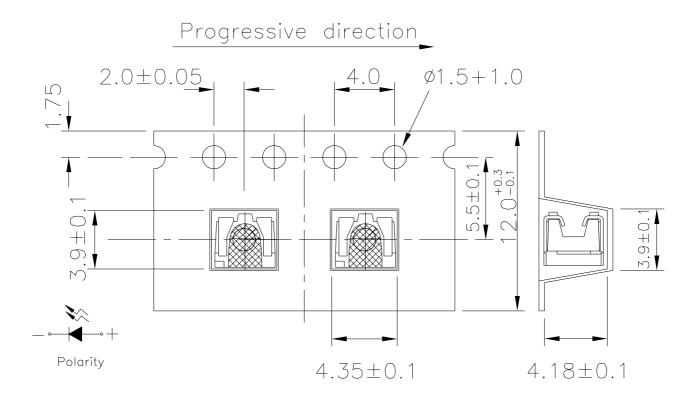
#### **Note:** The tolerances unless mentioned is $\pm 0.1$ mm, Unit = mm

Everlight Electronics Co., Ltd. Device No. :

http://www.everlight.com Date:07-Apr-2006

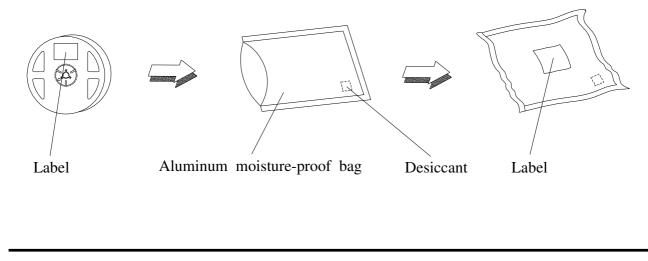
Rev. 1 Page: 6 of 10 Prepared by:Rita Shen

### Carrier Tape Dimensions: Loaded quantity 2000 PCS per reel.



**Note:** The tolerances unless mentioned is  $\pm 0.1$  mm ,Unit = mm

### **Moisture Resistant Packaging**



Everlight Electronics Co., Ltd. Device No. : http://www.everlight.com Date:07-Apr-2006 Rev. 1 Page: 7 of 10 Prepared by:Rita Shen



### **Reliability Test Items And Conditions**

The reliability of products shall be satisfied with items listed below. Confidence level : 90%

LTPD: 10%

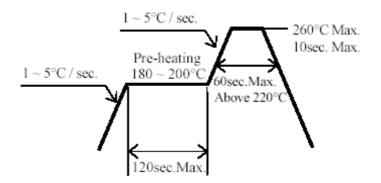
No.	Items	Test Condition	Test Hours/Cycles	Sample Size	Ac/Re
1	Reflow Soldering	Temp. : 260°C±5°C Min. 5sec.	6 min	22 PCS.	0/1
2	Temperature Cycle	H : +100°C 15min ∫ 5 min L : -40°C 15min	300 Cycles	22 PCS.	0/1
3	Thermal Shock	H: +100°C 5min $\int 10 \sec$ L: -10°C 5min	300 Cycles	22 PCS.	0/1
4	High Temperature Storage	Temp. : 100℃	1000 Hrs.	22 PCS.	0/1
5	Low Temperature Storage	<b>Temp.</b> : -40℃	1000 Hrs.	22 PCS.	0/1
6	DC Operating Life	IF = 20 mA	1000 Hrs.	22 PCS.	0/1
7	High Temperature / High Humidity	85℃/ 85%RH	1000 Hrs.	22 PCS.	0/1

### **Precautions For Use**

1. Over-current-proof

Customer must apply resistors for protection, otherwise slight voltage shift will cause big current change ( Burn out will happen ).

- 2. Storage
  - 2.1 Do not open moisture proof bag before the products are ready to use.
- 2.2 Before opening the package: The LEDs should be kept at  $30^{\circ}$ C or less and 90%RH or less.
- 2.3 After opening the package: The LED's floor life is 1 year under 30 deg C or less and 60% RH or less. If unused LEDs remain, it should be stored in moisture proof packages.
- 2.4 If the moisture absorbent material (silica gel) has faded away or the LEDs have exceeded the storage time, baking treatment should be performed using the following conditions.Baking treatment : 60±5°C for 24 hours.
- 3. Soldering Condition
- 3.1 Pb-free solder temperature profile



- 3.2 Reflow soldering should not be done more than two times.
- 3.3 When soldering, do not put stress on the LEDs during heating.
- 3.4 After soldering, do not warp the circuit board.

#### 4.Soldering Iron

Each terminal is to go to the tip of soldering iron temperature less than  $350^{\circ}$ C for 3 seconds within once in less than the soldering iron capacity 25W. Leave two seconds and more intervals, and do soldering of each terminal. Be careful because the damage of the product is often started at the time of the hand solder.

Everlight Electronics Co., Ltd.	http://www.everlight.com	Rev. 1	Page: 9 of 10
Device No. :	Date:07-Apr-2006	Prepared by:Rit	ta Shen



#### 5.Repairing

Repair should not be done after the LEDs have been soldered. When repairing is unavoidable, a double-head soldering iron should be used (as below figure). It should be confirmed beforehand whether the characteristics of the LEDs will or will not be damaged by repairing.

Х

EVERLIGHT ELECTRONICS CO., LTD. Office: No 25, Lane 76, Sec 3, Chung Yang Rd, Tucheng, Taipei 236, Taiwan, R.O.C *Tel:* 886-2-2267-2000, 2267-9936 *Fax:* 886-2267-6244, 2267-6189, 2267-6306 *http://www.everlight.com* 

Everlight Electronics Co., Ltd. Device No. : http://www.everlight.com Date:07-Apr-2006 Rev. 1 Page: 10 of 10 Prepared by:Rita Shen