EVERLIGHT EVERLIGHT ELECTRONICS CO., LTD.

Technical Data Sheet

0603 Package Chip LED(0.8mm Height)

Features

- Package in 8mm tape on 7" diameter reel.
- Compatible with automatic placement equipment.
- Compatible with infrared and vapor phase reflow solder process.
- Mono-color type.
- Pb-free.
- The product itself will remain within RoHS compliant version

Descriptions

- The 19-21 SMD Taping is much smaller than lead frame type components, thus enable smaller board size, higher packing density, reduced storage space and finally smaller equipment to be obtained.
- Besides, lightweight makes them ideal for miniature applications. etc.

Applications

- Backlighting in dashboard and switch.
- Telecommunication: indicator and backlighting in telephone and fax.
- Flat backlight for LCD, switch and symbol.
- General use.

Device Selection Guide

	Part No.		Long Colon	
		Material	Emitted Color	Lens Color
	19-21/GHC-YN1P2QY/3T	InGaN	Brilliant Green	Water Clear



19-21/GHC-YN1P2QY/3T

EVERLIGHT EVERLIGHT ELECTRONICS CO., LTD.

Package Outline Dimensions Ģ 00 0 Polarity T 1.2 1.6 ± 0.2 <u>.</u> For reflow soldering 1.5 1.0 Cathode mark 0.8 00 0

Note: The tolerances unless mentioned is ± 0.1 mm ,Unit = mm

19-21/GHC-YN1P2QY/3T

Parameter	Symbol	Rating	Unit			
Reverse Voltage	VR	5	V			
Forward Current	IF	25	mA			
Power Dissipation	Pd	110	mW			
Peak Forward Current (Duty 1/10 @1KHz)	Ifp	100	mA			
Electrostatic Discharge(HBM)	ESD	150	V			
Operating Temperature	Topr	-40 ~ +85	°C			
Storage Temperature	Tstg	-40 ~ +90	°C			
Soldering Temperature	Tsol	Reflow Soldering : 260 °C for 10 sec. Hand Soldering : 350 °C for 3 sec.				

Absolute Maximum Ratings (Ta=25°C)

ÆRLIGHT

Electro-Optical Characteristics (Ta=25°C)

Parameter	Symbol	Min.	Тур.	Max.	Unit	Condition	
Luminous Intensity	Iv	28.5		72.0	mcd		
Viewing Angle	$2 \theta 1/2$		100		deg		
Peak Wavelength	λp		518		nm		
Dominant Wavelength	λd	520		535	nm	$I_F = 5mA$	
Spectrum Radiation Bandwidth	$ riangle \lambda$		35		nm		
Forward Voltage	$V_{\rm F}$	2.70		3.20	V		
Reverse Current	I _R			50	μA	$V_R = 5V$	

Notes:

1.Tolerance of Luminous Intensity ±10%

2.Tolerance of Dominant Wavelength ±1nm

3.Tolerance of Forward Voltage ±0.05V

EVERLIGHT ELECTRONICS CO.,LTD.

19-21/GHC-YN1P2QY/3T

Bin Range Of Dom. Wavelength

ÆRLIGHT

Group	Bin	Min	Max	Unit	Condition
	Х	520	525	nm	I _F =5mA
Y	Y	525	530		
	Z	530	535		

Bin Range Of Luminous Intensity

Bin	Min	Max	Unit	Condition
N1	28.5	36.0		I _F =5mA
N2	36.0	45.0	mcd	
P1	45.0	57.0		
P2	57.0	72.0		

Bin Range Of Luminous Voltage

Group	Bin	Min	Max	Unit	Condition
	29	2.70	2.80	V	IF =5mA
	30	2.80	2.90		
Q	31	2.90	3.00		
	32	3.00	3.10		
	33	3.10	3.20		

Notes:

1.Tolerance of Luminous Intensity ±10%

2.Tolerance of Dominant Wavelength ±1nm

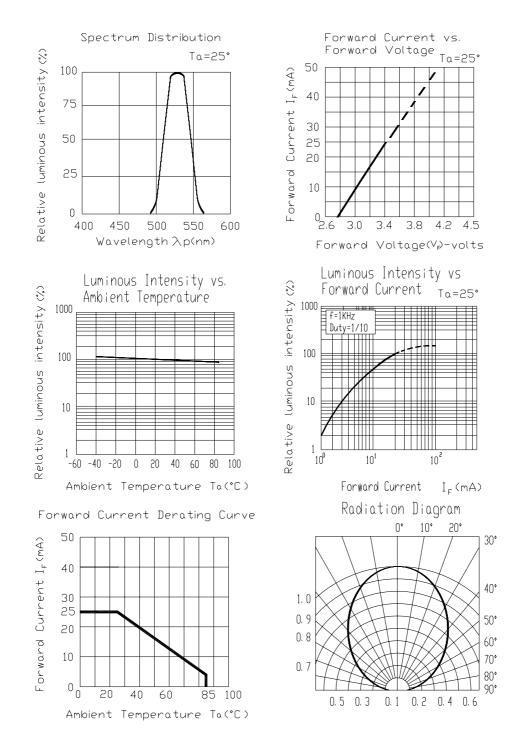
3.Tolerance of Forward Voltage ±0.05V

EVERLIGHT ELECTRONICS CO.,LTD.

19-21/GHC-YN1P2QY/3T

Typical Electro-Optical Characteristics Curves

ERLIGHT



Everlight Electronics Co., Ltd. Device No:SZDSE-191-G27 http://www.everlight.com Prepared date:14-Aug-2006 Rev. 1Page: 5 of 10Prepared by:Bian changyou

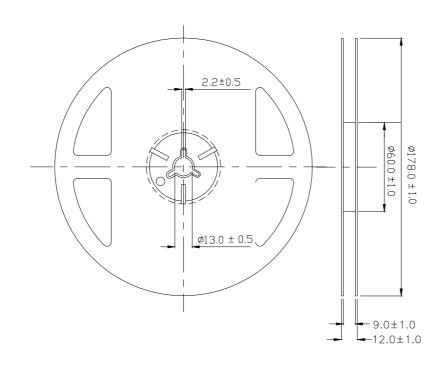
EVERLIGHT ELECTRONICS CO., LTD.

Label explanation

- **CAT: Luminous Intensity Rank**
- HUE: Dom. Wavelength Rank
- **REF: Forward Voltage Rank**



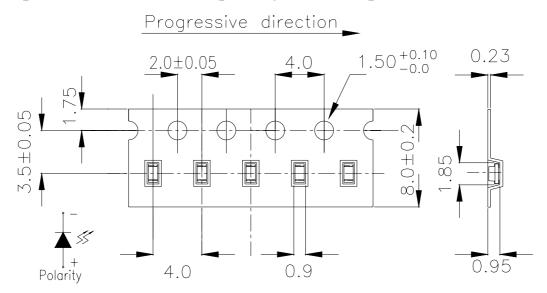
Reel Dimensions



Note: The tolerances unless mentioned is ± 0.1 mm, Unit = mm

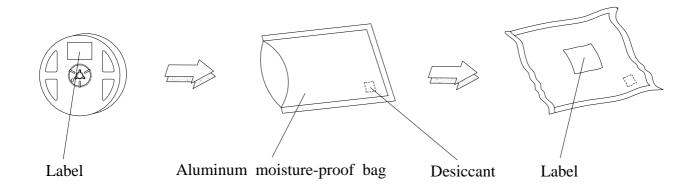
19-21/GHC-YN1P2QY/3T

Carrier Tape Dimensions: Loaded quantity 3000 PCS per reel



Note: The tolerances unless mentioned is ± 0.1 mm, Unit = mm

Moisture Resistant Packaging



Reliability Test Items And Conditions

The reliability of products shall be satisfied with items listed below. Confidence level : 90% LTPD : 10%

No.	Items	Test Condition	Test Hours/Cycles	Sample Size	Ac/Re
1	Reflow Soldering	Temp. : 260°C±5°C Min. 5sec.	6 Min.	22 PCS.	0/1
2	Temperature Cycle	H : +100°C 15min ∫ 5 min L : -40°C 15min	300 Cycles	22 PCS.	0/1
3	Thermal Shock	H: +100°C 5min \int 10 sec L: -10°C 5min	300 Cycles	22 PCS.	0/1
4	High Temperature Storage	Temp. : 100°C	1000 Hrs.	22 PCS.	0/1
5	Low Temperature Storage	Temp. : -40℃	1000 Hrs.	22 PCS.	0/1
6	DC Operating Life	IF = 20 mA	1000 Hrs.	22 PCS.	0/1
7	High Temperature / High Humidity	85℃/ 85%RH	1000 Hrs.	22 PCS.	0/1

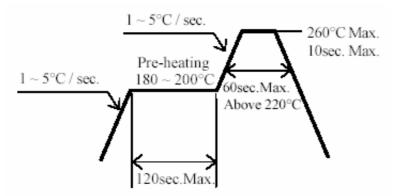
Precautions For Use

1. Over-current-proof

Customer must apply resistors for protection , otherwise slight voltage shift will cause big

current change (Burn out will happen).

- 2. Storage
- 2.1 Do not open moisture proof bag before the products are ready to use.
- 2 2Before opening the package, the LEDs should be kept at 30° C or less and 90%RH or less.
- 2.3 After opening the package: The LED's floor life is 1 year under 30 deg C or less and 60% RH orless. If unused LEDs remain, it should be stored in moisture proof packages.
- 2.4 If the moisture absorbent material (silica gel) has faded away or the LEDs have exceeded the storage time, baking treatment should be performed using the following conditions. Baking treatment : $60\pm5^{\circ}$ C for 24 hours..
- 3. Soldering Condition
- 3.1 Pb-free solder temperature profile



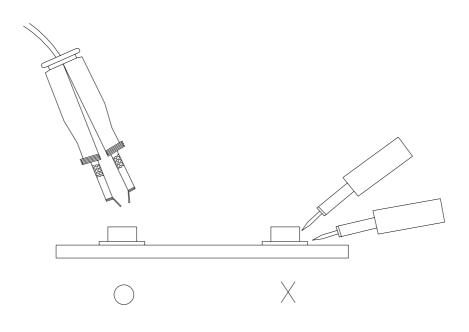
- 3.2 Reflow soldering should not be done more than two times.
- 3.3 When soldering, do not put stress on the LEDs during heating.
- 3.4 After soldering, do not warp the circuit board.

4.Soldering Iron

Each terminal is to go to the tip of soldering iron temperature less than 350° C for 3 seconds within once in less than the soldering iron capacity 25W. Leave two seconds and more intervals, and do soldering of each terminal. Be careful because the damage of the product is often started at the time of the hand solder.

5.Repairing

Repair should not be done after the LEDs have been soldered. When repairing is unavoidable, a double-head soldering iron should be used (as below figure). It should be confirmed beforehand whether the characteristics of the LEDs will or will not be damaged by repairing.



EVERLIGHT ELECTRONICS CO., LTD. Office: No 25, Lane 76, Sec 3, Chung Yang Rd, Tucheng, Taipei 236, Taiwan, R.O.C Tel: 886-2-2267-2000, 2267-9936 Fax: 886-2267-6244, 2267-6189, 2267-6306 http://www.everlight.com

Everlight Electronics Co., Ltd. Device No:SZDSE-191-G27 http://www.everlight.com Prepared date:14-Aug-2006 Rev. 1Page: 10 of 10Prepared by:Bian changyou