EVERLIGHT EVERLIGHT ELECTRONICS CO., LTD.

Technical Data Sheet

1206 Package Chip LED with Inner lens

Features

- Package in 8mm tape on 7" diameter reel.
- Compatible with automatic placement equipment.
- Compatible with infrared and vapor phase reflow solder process.
- Mono-color type.
- Pb Free.
- The product itself will remain within RoHS compliant version.

Descriptions

- The 11-21 SMD Taping is much smaller than lead frame type components, thus enable smaller board size, higher packing density, reduced storage space and finally smaller equipment to be obtained.
- Besides, lightweight makes them ideal for miniature applications. etc.

Applications

- Automotive: backlighting in dashboard and switch.
- Telecommunication: indicator and backlighting in telephone and fax.
- Flat backlight for LCD, switch and symbol.
- General use.

Device Selection Guide

Part No.	Material	Emitted Color	Lens Color
11-21/BHC-AQ2S1M/2T	InGaN	Blue	Water Clear

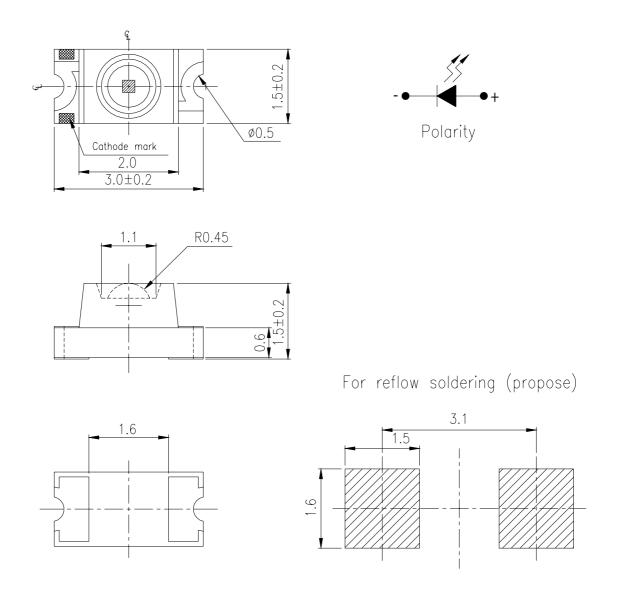


11-21/BHC-AQ2S1M/2T

Everlight Electronics Co., Ltd. Device No:SZDSE-111-B02 http://www.everlight.com Prepared date: 07-27-2005 Rev. 2 Page: 1 of 10 Prepared by: DONG TIE



Package Outline Dimensions



Notes: Tolerances Unless Dimension ± 0.1 mm ,Unit = mm

EVERLIGHT EVERLIGHT ELECTRONICS CO.,LTD.

11-21/BHC-AQ2S1M/2T

Absolute Maximum Ratings (Ta=25°C)

Parameter	Symbol	Rating	Unit
Reverse Voltage	VR	5	V
Forward Current	IF	25	mA
Operating Temperature	Topr	-40 ~ +85	°C
Storage Temperature	Tstg	-40 ~ +90	°C
Soldering Temperature	Tsol	260 (for 5 second)	°C
Electrostatic Discharge	ESD	150	V
Power Dissipation	Pd	110	mW
Peak Forward Current (Duty 1/10 @1KHz)	Ifp	100	mA

Electro-Optical Characteristics (Ta=25°C)

Parameter	Symbol	Min.	Тур.	Max.	Unit	Condition
Luminous Intensity	Iv	90		225	mcd	
Viewing Angle	$2 \theta 1/2$		60		deg	
Peak Wavelength	λp		466		nm	
Dominant Wavelength	λd	464.5		476.5	nm	IF=20mA
Spectrum Radiation Bandwidth	$ riangle \lambda$		35		nm	
Forward Voltage	VF	2.75		3.95	V	
Reverse Current	IR			50	μA	VR=5V

Notes:

1.Tolerance of Luminous Intensity $\pm 10\%$

- 2.Tolerance of Dominant Wavelength $\pm 1nm$
- 3.Tolerance of Forward Voltage ±0.1V

EVERLIGHT ELECTRONICS CO.,LTD.

11-21/BHC-AQ2S1M/2T

Bin Rang Of Dom. Wavelength

EVERLIGHT

Group	Bin	Min	Max	Unit	Condition	
Z	A9	464.5	467.5			
	A10	467.5	470.5	nm	IF=20mA	
	A11	470.5	473.5			
	A12	473.5	476.5			

Bin Rang Of Luminous Intensity

Bin	Min	Max	Unit	Condition
Q2	90	112		IF=20mA
R1	112	140		
R2	140	180	nm	
S1	180	250		

Bin Rang Of Luminous Voltage

Group	Bin	Min	Max	Unit	Condition	
М	5	2.75	3.05			
	6	3.05	3.35	v	IF=20mA	
	7	3.35	3.65			
	8	3.65	3.95			

Notes:

1.Tolerance of Luminous Intensity ±10%

2.Tolerance of Dominant Wavelength ±1nm

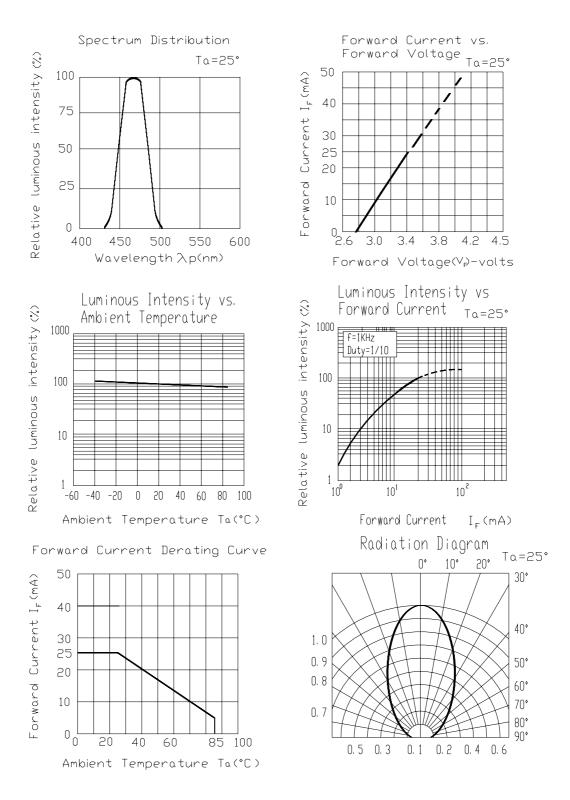
3.Tolerance of Forward Voltage ±0.1V

EVERLIGHT ELECTRONICS CO., LTD.

11-21/BHC-AQ2S1M/2T

Typical Electro-Optical Characteristics Curves

ÆRLIGHT



Everlight Electronics Co., Ltd. Device No:SZDSE-111-B02 http://www.everlight.com Prepared date: 07-27-2005

EVERLIGHT EVERLIGHT ELECTRONICS CO., LTD.

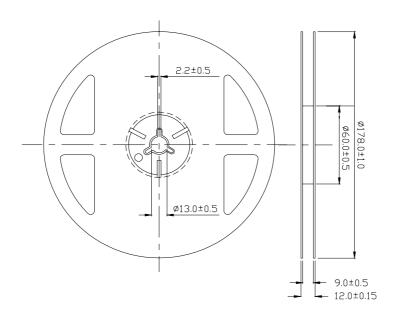
11-21/BHC-AQ2S1M/2T

Label explanation

- **CAT: Luminous Intensity Rank**
- HUE: Dom. Wavelength Rank
- **REF: Forward Voltage Rank**

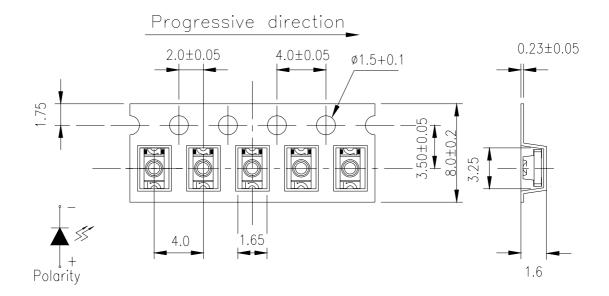


Reel Dimensions



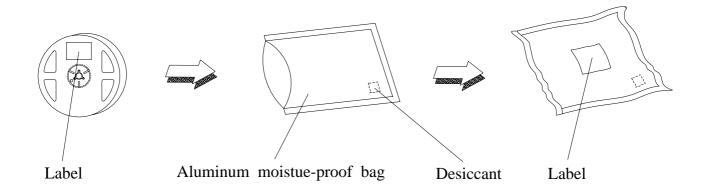
Note: The tolerances unless mentioned is ± 0.1 mm, Unit = mm

Carrier Tape Dimensions: Loaded quantity 2000 PCS per reel



Note: The tolerances unless mentioned is ± 0.1 mm, Unit = mm

Moisture Resistant Packaging



Reliability Test Items And Conditions

The reliability of products shall be satisfied with items listed below.

Confidence level : 90 %

LTPD : 10 %

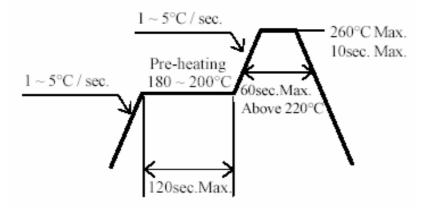
No.	Items	Test Condition	Test Hours/Cycles	Sample Size	Ac/Re
1	Reflow Soldering	Temp. : 260°C±5°C Min. 5sec.	6 Min.	22 PCS.	0/1
2	Temperature Cycle	H : +100°C 15min $\int 5 \text{ min}$ L : -40°C 15min	300 Cycles	22 PCS.	0/1
3	Thermal Shock	H:+100°C 5min \int 10 sec L:-10°C 5min	300 Cycles	22 PCS.	0/1
4	High Temperature Storage	Temp. : 100°C	1000 Hrs.	22 PCS.	0/1
5	Low Temperature Storage	Temp. : -40°℃	1000 Hrs.	22 PCS.	0/1
6	DC Operating Life	IF = 20 mA	1000 Hrs.	22 PCS.	0/1
7	High Temperature / High Humidity	85℃/ 85%RH	1000 Hrs.	22 PCS.	0/1

Precautions For Use

1. Over-current-proof

Customer must apply resistors for protection, otherwise slight voltage shift will cause big current change (Burn out will happen).

- 2. Storage
 - 2.1 Do not open moisture proof bag before the products are ready to use.
- 2.2 Before opening the package, the LEDs should be kept at 30° C or less and 90%RH or less.
- 2.3 The LEDs should be used within a year.(To fit the MSL-2 .)
- 2.4 After opening the package, the LEDs should be kept at 30° C or less and 70%RH or less.
- 2.5 The LEDs should be used within 168 hours (7 days) after opening the package.
- 2.6 If the moisture absorbent material (silica gel) has faded away or the LEDs have exceeded the storage time, baking treatment should be performed using the following conditions.
 Baking treatment : 60±5°C for 24 hours.
- 3. Soldering Condition
- 3.1 Lead solder temperature profile



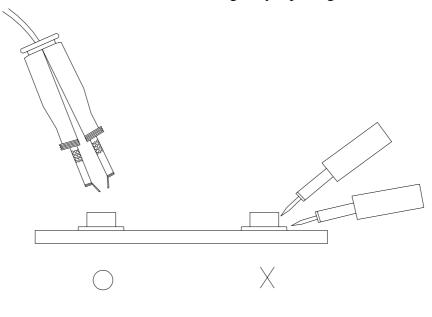
- 2 Reflow soldering should not be done more than two times.
- 3.3 When soldering, do not put stress on the LEDs during heating.
- 3.4 After soldering, do not warp the circuit board.

4. Soldering Iron

Each terminal is to go to the tip of soldering iron temperature less than 280° C for 3 seconds within once in less than the soldering iron capacity 25W. Leave two seconds and more intervals, and do soldering of each terminal. Be careful because the damage of the product is often started at the time of the hand solder.

5.Repairing

Repair should not be done after the LEDs have been soldered. When repairing is unavoidable, a double-head soldering iron should be used (as below figure). It should be confirmed beforehand whether the characteristics of the LEDs will or will not be damaged by repairing.



EVERLIGHT ELECTRONICS CO., LTD. Office: No 25, Lane 76, Sec 3, Chung Yang Rd, Tucheng, Taipei 236, Taiwan, R.O.C

Tel: 886-2-2267-2000, 2267-9936 Fax: 886-2267-6244, 2267-6189, 2267-6306 http://www.everlight.com

Everlight Electronics Co., Ltd. Device No:SZDSE-111-B02 http://www.everlight.com Prepared date: 07-27-2005