# EVERLIGHT ELECTRONICS CO.,LTD.

### **Technical Data Sheet**

# 1206 Package Chip LED with Inner Lens

#### 11-21/BHC-AQ2S1M/2T/AM

#### **Features**

- Package in 8mm tape on 7" diameter reel.
- Compatible with automatic placement equipment.
- Compatible with infrared and vapor phase reflow solder process.
- Mono-color type.
- Pb-free.
- The product itself will remain within RoHS complaint version.

#### **Descriptions**

- The 11-21 SMD LED is much smaller than lead frame type components, thus enable smaller board size, higher packing density, reduced storage space and finally smaller equipment to be obtained.
- Besides, lightweight makes them ideal for miniature applications. etc.

#### **Applications**

- Backlighting in dashboard and switch.
- Telecommunication: indicator and backlighting in telephone and fax.
- Flat backlight for LCD, switch and symbol.
- General use.

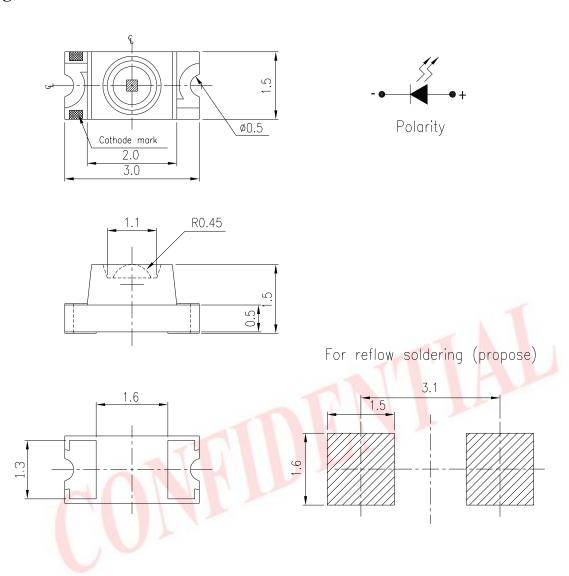
#### **Device Selection Guide**

| Part No.               | Chip     | Emitted Color  | Resin Color |  |
|------------------------|----------|----------------|-------------|--|
| i ait 140.             | Material | Ellitted Color |             |  |
| 11-21/BHC-AQ2S1M/2T/AM | InGaN    | Blue           | Water Clear |  |

Everlight Electronics Co., Ltd. http://www.everlight.com Rev 1 Page: 1 of 11

Device No: SZDSE-111-B27 Prepared date: 16-Nov-07 Prepared by: Xiaoyan Revision : 1 Release Date: 2008-09-20 00:16:09.0

# **Package Outline Dimensions**



**Note:** The tolerances unless mentioned is  $\pm 0.1$ mm ,Unit = mm

Everlight Electronics Co., Ltd.

Revision Device No: SZDSE-111-B27

LifecyclePhase:正式發行

Prepared date: 16-Nov-07

http://www.everlight.com

Rev 1 Page: 2 of 11

Nov-07 Releas Prepared by 18 Xiao yan 00:16:09.0



# **Absolute Maximum Ratings (Ta=25**

| Parameter                              | Symbol      | Rating                                      | Unit        |
|--|-------------|---|-------------|
| Reverse Voltage                        | $V_R$       | 5   | V           |
| Forward Current                        | $ m I_F$    | 25  | mA          |
| Peak Forward Current (Duty 1/10 @1KHz) | $ m I_{FP}$ | 100   | mA          |
| Power Dissipation                      | Pd          | 95  | mW          |
| Electrostatic Discharge(HBM)           | ESD         | 150   | V           |
| Operating Temperature                  | Topr        | -40 ~ +85                                   |             |
| Storage Temperature                    | Tstg        | -40 ~ +90                                   |             |
| Soldering Temperature                  | Tsol        | Reflow Soldering : 260 Hand Soldering : 350 | for 10 sec. |

| lectro-Optical Cha              | ıracterist       | ics (Ta=2 | 5 )  | - 1   |      | AL                 |  |
|---------------------------------|------------------|-----------|------|-------|------|--------------------|--|
| Parameter                       | Symbol           | Min.      | Тур. | Max.  | Unit | Condition          |  |
| Luminous Intensity              | Iv               | 90.0      | \\   | 225   | mcd  |                    |  |
| Viewing Angle                   | 2 1/2            |           | 60   |       | deg  |                    |  |
| Peak Wave <mark>le</mark> ngth  | p                |           | 468  |       | nm   | 1 20 4             |  |
| Dominant Wavelength             | d                | 464.5     |      | 476.5 | nm   | $I_F=20\text{mA}$  |  |
| Spectrum Radiation<br>Bandwidth |                  |           | 25   |       | nm   |                    |  |
| Forward Voltage                 | $V_{\mathrm{F}}$ | 2.75      |      | 3.95  | V    |                    |  |
| Reverse Current                 | $I_R$            |           |      | 50    | μA   | V <sub>R</sub> =5V |  |

#### **Notes:**

- 1. Tolerance of Luminous Intensity ±11%
- 2. Tolerance of Dominant Wavelength ±1nm
- 3. Tolerance of Forward Voltage ±0.1V

Everlight Electronics Co., Ltd. http://www.everlight.com Rev 1 Page: 3 of 11

Revision Device No: SZDSE-111-B27 Releaserepared by 08 Xigo yan 00:16:09.0 Prepared date: 16-Nov-07



Bin Range Of Dom. Wavelength

| Group     | Bin | Min   | Max   | Unit | Condition            |
|-----------|-----|-------|-------|------|----------------------|
| A9        | A9  | 464.5 | 467.5 | nm   | I <sub>F</sub> =20mA |
| <b>A</b>  | A10 | 467.5 | 470.5 |      |                      |
| A A11 A12 | A11 | 470.5 | 473.5 |      |                      |
|           | A12 | 473.5 | 476.5 |      |                      |

**Bin Range Of Luminous Intensity** 

|     |      | <u>.                                     </u> |      |                      |
|-----|------|---|------|----------------------|
| Bin | Min  | Max   | Unit | Condition            |
| Q2  | 90.0 | 112   |      |                      |
| R1  | 112  | 140   | mcd  | I <sub>F</sub> =20mA |
| R2  | 140  | 180   |      |                      |
| S1  | 180  | 225   |      |                      |

**Bin Range Of Forward Voltage** 

| Group | Bin | Min  | Max  | Unit | Condition            |
|-------|-----|------|------|------|----------------------|
| M = 5 | 5   | 2.75 | 3.05 | 117  |                      |
|       | 6   | 3.05 | 3.35 | V    | I <sub>F</sub> =20mA |
|       | 7   | 3.35 | 3.65 |      |                      |
|       | 8   | 3.65 | 3.95 |      |                      |

#### **Notes:**

1.Tolerance of Luminous Intensity ±11%

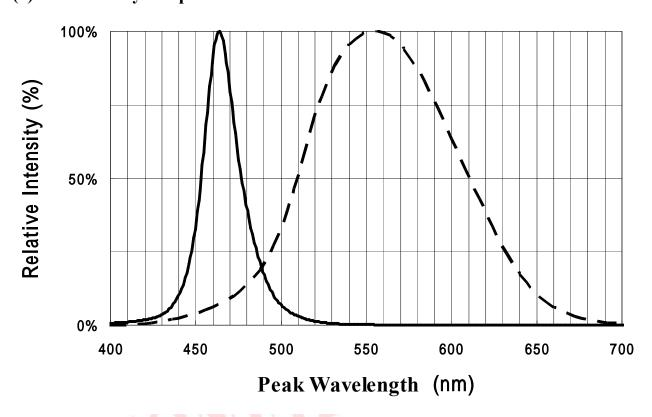
2. Tolerance of Dominant Wavelength ±1nm

3.Tolerance of Forward Voltage ±0.1V

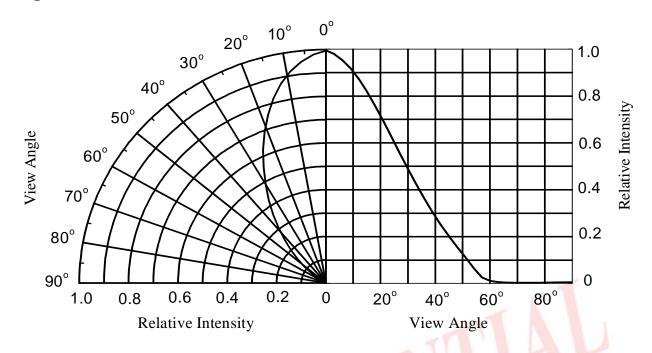
Everlight Electronics Co., Ltd. http://www.everlight.com Rev 1 Page: 4 of 11

Revision Device No: SZDSE-111-B27 Prepared date: 16-Nov-07 Releas Prepared by 18 Xiao yan 10:16:19.0

Typical Electro-Optical Characteristics Curves Typical curve of spectral distribution:  $V(\lambda)$ =Standard eye response curve



### Diagram characteristics of radiation:



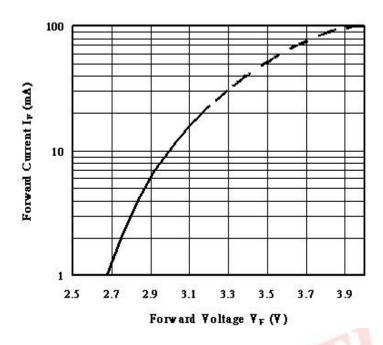
Everlight Electronics Co., Ltd. http://www.everlight.com Revision Device No: SZDSE-111-B27

LifecyclePhase:正式發行

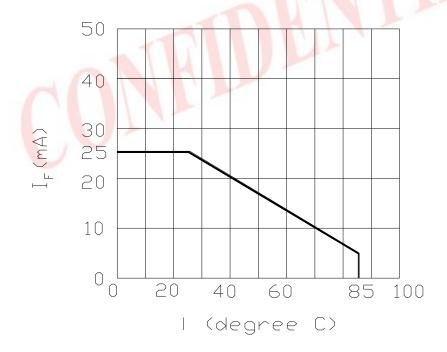
Rev 1 Page: 6 of 11

Releaserepared by 08 Xigo yan 00:16:09.0 Prepared date: 16-Nov-07

#### Forward Current vs. Forward Voltage Ta=25



# Forward current v.s. Ambient Temp.



Everlight Electronics Co., Ltd.

LifecyclePhase:正式發行

Revision Device No: SZDSE-111-B27

http://www.everlight.com

Prepared date: 16-Nov-07

Rev 1 Page: 7 of 11

Releaserepared by 08 Xigo yan 00:16:09.0

### Label explanation

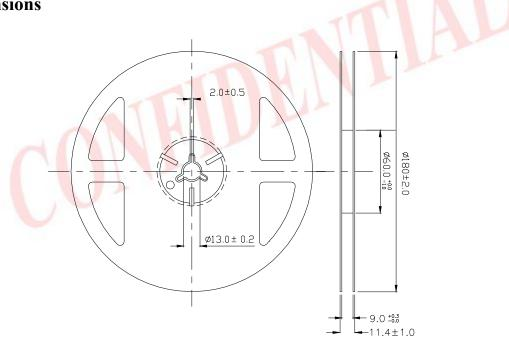
**CAT: Luminous Intensity Rank** 

**HUE: Dom. Wavelength Rank** 

**REF: Forward Voltage Rank** 



#### **Reel Dimensions**



**Note:** The tolerances unless mentioned is  $\pm 0.1$ mm, Unit = mm

Everlight Electronics Co., Ltd.

LifecyclePhase:正式發行

Revision Device No: SZDSE-111-B27

http://www.everlight.com

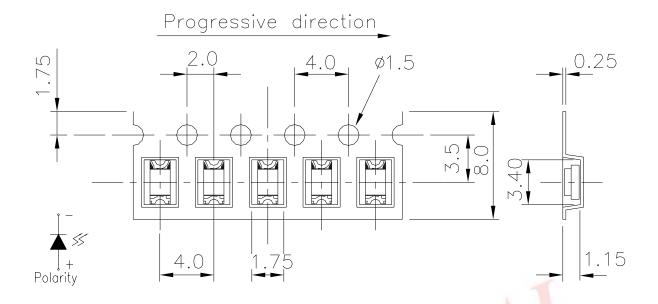
Prepared date: 16-Nov-07

Rev 1 Page: 8 of 11

Releaserepared by 08 Xigo yan 00:16:09.0

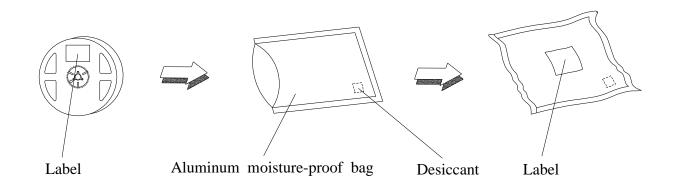


#### Carrier Tape Dimensions: Loaded quantity 2000 PCS per reel



**Note:** The tolerances unless mentioned is  $\pm 0.1$ mm ,Unit = mm

# **Moisture Resistant Packaging**



Everlight Electronics Co., Ltd.

Revision Device No: SZDSE-111-B27

LifecyclePhase:正式發行

http://www.everlight.com

Rev 1 Page: 9 of 11

Prepared date: 16-Nov-07

Releaserepared by 08 Xiao yan 00:16:09.0

#### **Precautions For Use**

1. Over-current-proof

Customer must apply resistors for protection, otherwise slight voltage shift will cause big current change ( Burn out will happen ).

#### 2. Storage

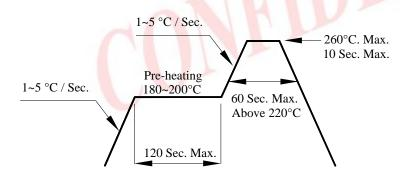
- 2.1 Do not open moisture proof bag before the products are ready to use.
- 2.2 Before opening the package: The LEDs should be kept at 30 or less and 90%RH or less.
- 2.3 After opening the package: The LED's floor life is 1 year under 30 or less and 60% RH or less.

  If unused LEDs remain, it should be stored in moisture proof packages.
- 2.4 If the moisture absorbent material (silica gel) has faded away or the LEDs have exceeded the storage time, baking treatment should be performed using the following conditions.

  Baking treatment: 60±5 for 24 hours.

#### 3. Soldering Condition

3.1 Pb-free solder temperature profile



- 3.2 Reflow soldering should not be done more than two times.
- 3.3 When soldering, do not put stress on the LEDs during heating.
- 3.4 After soldering, do not warp the circuit board.

Everlight Electronics Co., Ltd. http://www.everlight.com Rev 1 Page: 10 of 11

Revision Device No: SZDSE-111-B27 Prepared date: 16-Nov-07 Releas Prepared by 18 Xiao yan 10:16:09.0

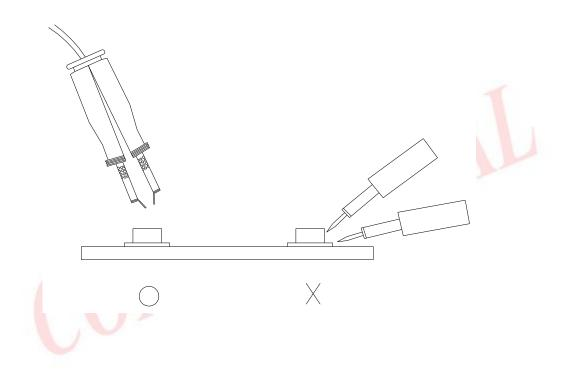


#### 4. Soldering Iron

Each terminal is to go to the tip of soldering iron temperature less than 350 for 3 seconds within once in less than the soldering iron capacity 25W. Leave two seconds and more intervals, and do soldering of each terminal. Be careful because the damage of the product is often started at the time of the hand solder.

#### 5.Repairing

Repair should not be done after the LEDs have been soldered. When repairing is unavoidable, a double-head soldering iron should be used (as below figure). It should be confirmed beforehand whether the characteristics of the LEDs will or will not be damaged by repairing.



EVERLIGHT ELECTRONICS CO., LTD.

Office: No 25, Lane 76, Sec 3, Chung Yang Rd, Tucheng, Taipei 236, Taiwan, R.O.C Tel: 886-2-2267-2000, 2267-9936

Fax: 886-2267-6244, 2267-6189, 2267-6306

http://www.everlight.com

Everlight Electronics Co., Ltd. http://www.everlight.com Rev 1 Page: 11 of 11

Revision Device No: SZDSE-111-B27 Prepared date: 16-Nov-07 Release repared by 18 Xiao yan 00:16:09.0